## **PRODUCT CATALOGUE**



Compressed air products, air line accessories & tyre inflation equipment



COUPLINGS & ADAPTORS | HOSE | HOSE FITTINGS

TYRE INFLATION EQUIPMENT TYRE CARE NITROGEN EQUIPMENT

**WORKSHOP EQUIPMENT** 

AIR TOOLS AIR TOOL ACCESSORIES

2021/22



# FIRST-CLASS SERVICE - LOCALLY AND ONLINE

PCL is renowned for its excellent customer service and global network of expert partners providing first-class local support

The company's proactive approach to partnering has established PCL as the brand to buy in over 100 countries, with a trusted network of authorised distributors and resellers working to serve customers locally on their doorstep.

#### Expert, technical advice and support


PCL's partners are always on hand to advise on the best products for individual applications and deliver a first-class aftersales service with trusted technical support. Some distributors specialise in specific markets and products, whilst others offer PCL's full range of pneumatic equipment and tyre inflation equipment. All are industry experts, committed to the PCL brand and dedicated to delivering the excellent customer service the company takes pride in.

#### Online guidance at your fingertips

In addition to the full package of local support, PCL offers a comprehensive Support & Advice service online. Designed to support customers at every stage of their journey, this website section includes articles detailing how to select the right equipment for individual applications, along with helpful 'Howto' guides and videos to help customers make the most of PCL's compressed air products and tyre inflation equipment.

#### Enhanced stock and service through Partner+

For customers looking for a broader range of products, distributors who are part of PCL's Partner+ programme typically offer bigger inventories and more extensive technical competences. PCL works closely with these partners to provide enhanced product training and collaborative marketing initiatives. This includes the development of on-site Air Centres, where local businesses can view the distributor's product offering and obtain advice from the PCL team about the safe use of compressed air.



PCL is dedicated to helping its customers develop and prosper through a range of features and benefits.

#### Comprehensive package

PCL is continually developing its advanced and extensive portfolio of tyre inflation and compressed air equipment to fit any industry need, with bespoke products to meet the demands of local markets.

#### **Built to last**

All PCL products are manufactured from the highest quality material with reliability and durability in mind, and thoroughly tested to all (applicable) internationally recognised standards.

#### **Performance**

PCL's products out-perform all other comparative brands, with a focus on quality and efficiency resulting in increased production and profit for the customer's business.

### **Trusted warranties**

All products carry a 1-year warranty, and now 2 years on PCL's market-leading AIRFORCE® MK4 and ACCURA® MK4 Tyre Inflators and 5 years on selected couplings.

## Local service, worldwide

A pro-active approach to partnering and pioneering design enables PCL to supply standard and bespoke products, backed up by local customer service and training.

## **Experience**

PCL's unrivalled knowledge and proven track record of manufacturing excellence means customers have access to the best technical expertise and products available.

## Technical support

PCL's highly trained experts are on hand to provide customers with full technical assistance, including site visits where necessary.

### **Dedication to customers**

PCL provides a full after sales service, including training and support to sell products, such as bespoke literature and product user manuals.

## Why PCL?

PCL has firmly established itself as the international market leader through innovative design and a proactive approach, providing the best products and customer service available...

...for all your pneumatic needs.

## **NEW PRODUCTS**

PCL's dedication to continuous development means customers have access to the most advanced and extensive portfolio of tyre inflation and compressed air equipment available on the market. The comprehensive, world-renowned range can satisfy any industry need, with bespoke products designed to meet the demands of local markets.



Find out more on pages 78-79

ERGO EXTREME affords additional cushioning with a flexible, rubber grip on the handle, which also offers increased strength

Newly designed air release valve built into the body, enabling trigger/ air flow to be feathered Easy to store with multiple hanging points

Range of different nozzles available

Re-enforced webbing

- Robust design
gives strength and
confidence

This range of 'better' and 'best' blowguns has the PCL DNA running right through it, from handle to tip. There are 7 options in each of the ERGO and ERGO EXTREME designs, including 2 bar regulated blowguns and safety nozzles.

Design-engineered in the UK, with comfort and style in mind

ERGO BLOWGUN

ERGO EXTREME BLOWGUN

### **NEW PRODUCTS**

AIRLITE ECO LINEAR TYRE INFLATOR

The new entry level Airlite eco Tyre Inflator boasts the engineering knowhow of its highly-respected MK4 'big brother' making it a cost-effective addition to general trade or an auto enthusiast's tool kit.

Find out more on page 45



NEW

Find out more on page 52

**CH3A01** 

**CH3A02** 

NEW

Find out more on page 100

SWIVEL CLIP-ON TYRE VALVE CONNECTORS

13MM REVERSIBLE DRILL

Now featuring an ergonomic handle, these Swivel Clip-on Connectors are designed for easy operation and

With additional rotatable handle providing enhanced for comfort and precision.



APT413R

NEW HOSE REELS

boast a vice-like grip.

Following the launch of the well-received Workshop
Hose Reel range, PCL
has further extended its portfolio with addition of the original Retracta R3
Polypropylene Hose Reel, renowned worldwide for its performance and reliability.



Retracta Hose Reel Range

Find out more on page 83

NEW /

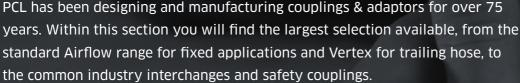
# PCL WORM DRIVE HOSE CLIPS

This essential item is available in Mild Steel Zinc Plated or 304 Stainless Steel in a range of popular sizes from 9.5 to 40mm.



Find out more on page 33







Page







**Safeflow Series** 

10 Page



**Non-Corrodible Series** 

11

Page



**XF-Euro Series** 

Page

12





XF-Euro Safety Series

Page 13



**Emergency Coupling Kits** 

Page 14



100 Series

Page 14



**60 Series** 

15

17

Page



1/2" InstantAir Series

Page 15



**InstantAir Series** 

Page 16



**InstantAir Series** 

Page



**Standard Schrader Series** 

Page 17



Heavy Duty Schrader Series

Page



**Mini Series** 

Page 18



**A Style Series** 

Page 19



**PF Series** 

Page 19



ISO B12 Series

20

Page



**KF Series** 

Page

20

## **AIRFLOW SERIES**

**BEST SELLER** 

The Airflow Coupling is the original quick release "PCL" with around 75 years of design enhancement. This product, along with the Standard Adaptor, is still manufactured in the UK to the highest possible standards, with the "Made in Sheffield" Airflow series now a benchmark in the UK for quality and reliability.

Suitable for most compressed air applications - particularly fixed applications where the coupling is used over a workbench and a single action is preferred.

#### **Features**

- Single action
- Steel construction
- Corrosive resistant finish
- Benchmark in the UK for quality and reliability
- Designed for fixed applications







Part Number	Thread Type	Thread Size		
Airflow Cou	plings			
AC21CM	Male	R 1/4		
AC21EM	Male	R 3/8		
AC21JM	Male	R 1/2		
AC21CF	Female	Rp 1/4		
AC21EF	Female	Rp 3/8		
AC21JF	Female	Rp 1/2		
AC21R	Hose Tailpiece	7 mm / 1/4 in		
AC21S	Hose Tailpiece	8 mm / 5/16 in		
AC21T	Hose Tailpiece	10 mm / 3/8 in		
AC6103	Twin Coupling	N/A		

- Nominal bore: 4.8 mm
- Flow rate: 43 cfm @ 100 psi
- Maximum working pressure: 14 bar / 200 psi
- Temperature range: -40°C to 100°C

Part Number	Thread Type	Thread Size		
Standard Ad	daptors			
ACA2593	Male	R 1/4		
ACA6909	Male			
ACA6584	Male	R 1/2		
ACA2746	Female	Rp 1/4		
ACA6582	Female	Rp 3/8		
ACA6583	Female	Rp 1/2		
ACA2486	Hose Tailpiece	4.75 mm / 3/16 in		
ACA1793	Hose Tailpiece	6.35 mm / 1/4 in		
ACA2487	Hose Tailpiece	7.9 mm / 5/16 in		
ACA2488	Hose Tailpiece	9.5 mm / 3/8 in		
ACA9438	Hose Tailpiece	13 mm / 1/2 in		
Standard Sa	afety Adaptor			
ACA9101	Male R 1/4			

#### **VERTEX SERIES**

Designed and manufactured in Sheffield by PCL, these quick release Vertex Couplings feature a double action mechanism. This makes them ideal in garages and tyreshops, where operators are using air tools or hand held inflators for trailing hose applications.

#### **Features**

- Double action
- Protective shoulder helps to prevent dirt penetration
- Steel construction
- Corrosive resistant finish
- Ideal for use in the garage and tyreshop environments
- Designed for trailing hose applications



Vertex Coup	olings		
AC91CM	Male	R 1/4	
AC91EM	Male	R 3/8	
AC91JM	Male	R 1/2 Rp 1/4 Rp 3/8 Rp 1/2	
AC91CF	Female		
AC91EF	Female		
AC91JF	Female		
AC91R	Hose Tailpiece	7 mm / 1/4 in	
AC91S	Hose Tailpiece	8 mm / 5/16 in	
AC91T Hose Tailpiece		10 mm / 3/8 in	

- Nominal bore: 4.8 mm

AC6503

- Flow rate: 43 cfm @ 100 psi
- Maximum working pressure: 14 bar / 200 psi
- Temperature range: -40°C to 100°C

Twin Coupling







ber	Thread Type	

Standard Adaptors				
ACA2593	Male R 1/4			
ACA6909	Male	R 3/8		
ACA6584	Male	R 1/2		
ACA2746 Female Rp 1/4				
ACA6582 Female Rp 3/8		Rp 3/8		
ACA6583 Female Rp 1/2		Rp 1/2		
ACA2486 Hose Tailpiece 4.75 mm		4.75 mm / 3/16 in		
ACA1793	Hose Tailpiece	6.35 mm / 1/4 in		
ACA2487	Hose Tailpiece	7.9 mm / 5/16 in		
ACA2488 Hose Tailpiece 9.5 mm / 3/8 in		9.5 mm / 3/8 in		
ACA9438	ACA9438 Hose Tailpiece 13 mm / 1/2 in			
Standard Safety Adaptor				

INTERCHANGEABLE » RECTUS 19

#### MATCHING COUPLINGS AND ADAPTORS

N/A

Identifying couplings can be difficult, especially if there is no branding etched or printed on the sleeve - and when it comes to adaptors, different profiles do not interchange. For example, an XF adaptor will not fit into a Vertex coupling.

Therefore the most important aspect of identifying couplings and adaptors is to establish their profile.

That's why our brochure places them in series so it's easy to see which fit together, whilst our "actual size adaptor

profile" chart enables adaptors to be matched to the outlines of those shown on the page.

ACA9101

Male

The coupling can then be identified by establishing the adaptor that fits into it using the method above.

PCL couplings and adaptors are manufactured to conform to international standards and are interchangeable with other manufacturers' couplings and adaptors using the same standards.

#### **Jargon Buster**

R 1/4

**Couplings** are often referred to as either "females" or "sockets" or "couplers".

**Adaptors** are also known as "males" or "plugs" or "nipples".

**Nominal bore** is the term used for the internal diameter of the hole that runs through the length of the adaptor.

## **SAFEFLOW SERIES**

Safeflow takes PCL's industry-proven, quick release Airflow Coupling to the next level - offering a two-stage self-venting release which completely eliminates the dangers of hose whip. Pneumatic equipment and tools can be disconnected safely, making Safeflow suitable for all compressed air



Pd	Iι			
Νu	ım	ıb	e	r

Thread Type

Thread Size

Safeflow Co	eflow Coupling		
SC21CM	Male	R 1/4	
SC21EM	Male	R 3/8	
SC21JM	Male	R 1/2	
SC21CF	Female	Rp 1/4	
SC21EF	Female	Rp 3/8 Rp 1/2	
SC21JF	Female		
SC21R	Hose Tailpiece	7 mm / 1/4 in	
SC21S	Hose Tailpiece	8 mm / 5/16 in	
SC21T	Hose Tailpiece	10 mm / 3/8 in	

- Nominal bore: 4.8 mm
- Flow rate: 43 cfm @ 100 psi
- Maximum working pressure: 14 bar / 200 psi
- Temperature range: -40°C to 100°C

#### **Features**

- Two-stage self venting release
- Steel construction
- Corrosive resistant finish
- Designed and manufactured in Sheffield, England
- Conforms to safety standards ISO 1998:4414 & EN 983:1996



Pa	rt		
Nh	ım	he	r

Thread Type

Thread Size

Standard Ad	daptors		
ACA2593 Male		R 1/4	
ACA6909	Male	R 3/8	
ACA6584	Male	R 1/2	
ACA2746	Female	Rp 1/4	
ACA6582	Female	Rp 3/8	
ACA6583	Female	Rp 1/2 4.75 mm / 3/16 in	
ACA2486	Hose Tailpiece		
ACA1793	Hose Tailpiece	6.35 mm / 1/4 in	
ACA2487 Hose Tailpiece		7.9 mm / 5/16 in	
ACA2488	Hose Tailpiece	9.5 mm / 3/8 in	
ACA9438	Hose Tailpiece	13 mm / 1/2 in	

NTERCHANGEABLE » RECTUS 19

## WHAT DOES THE PCL BLUE BAND MEAN?

PCL's core lines of couplings - Vertex, XF-Euro and Airflow - are now being manufactured with a distinctive blue silicone band to define them as genuine "Made in Sheffield" products. Significant investment has resulted in an immediately recognisable, even higher quality fitting, meaning customers can feel safe in the knowledge that if it has the blue band it's a true PCL brand, made to our exacting standards, and carries a 5-year warranty.



#### **NON-CORRODIBLE SERIES**

This non-corrodible, brass range is designed and manufactured by PCL for specialist applications such as breathing air, non-spark, damp or high condensation environments and can be used outdoors.



Part Number	Part Number Thread Type Thread Size			
Non-Corrodible				
AC32CM	Male	R 1/4		
AC32CF	Female	Rp 1/4		

- Nominal bore: 4.8 mm
- Flow rate: 43 cfm @ 100 psi
- Maximum working pressure: 14 bar / 200 psi
- Temperature range: -40°C to 100°C

**INTERCHANGEABLE** » RECTUS 19

#### **Features**

- All brass body coupling and valve with phosphor bronze balls
- For use in breathing air applications, non spark, damp or high condensation environments and can be used outdoors
- Positive locking mechanism

Part Number Thread Type





**Thread Size** 



Standard Adaptors			
ACA2593	Male	R 1/4	
ACA6909	Male	R 3/8	
ACA6584	Male	R 1/2	
ACA2746	Female	Rp 1/4 Rp 3/8 Rp 1/2 4.75 mm / 3/16 in	
ACA6582	Female		
ACA6583	Female		
ACA2486	Hose Tailpiece		
ACA1793	Hose Tailpiece	6.35 mm / 1/4 in	
ACA2487	Hose Tailpiece	7.9 mm / 5/16 in	
ACA2488	Hose Tailpiece	9.5 mm / 3/8 in	
ΔCΔ9438	Hose Tailniece	13 mm / 1/2 in	

### **HOW TO MEASURE A PIPE THREAD**

Thread sizes are based on tradé size rather than actual dimension, which often leads to confusion. Here is our simple guide to measuring a thread and identifying it as a British Standard Pipe (BSP).

The BSP is the UK's most commonly used type of thread and falls into two categories:

- Parallel (BSPP) also known as G or Rp
- Tapered (BSPT) also known as R or Rc

R, Rp and Rc threads are taken from BS21:1985 pipe threads for tubes and fittings where pressure-tight joints are made on the threads. Meanwhile G threads are taken from BS2779:1986 pipe threads for tubes and fittings where pressure-tight joints are usually made on a washer or 'O' ring.

Using a ruler or Vernier, measure across the outside diameter of a male thread. If the thread measures 0.5" it is not a 1/2" BSP thread.

Using the table below you can see that a measurement of 0.5" is actually a 1/4" BSP thread and that a 0.75" measurement is a 1/2" BSP thread. So, you can basically take 0.25" off your measurement to get the corresponding BSP thread.

	Trade Size	Threads per	Max Diameter		Min Di	ameter
	(BSP) inch (TPI)	inch	mm	inch	mm	
	1/8	28	0.383	9.728	0.3372	8.565
	1/4	19	0.518	13.157	0.4506	11.445
99	3/8	19	0.656	16.662	0.5886	14.95
*	1/2	14	0.825	20.955	0.7336	18.633
00000	3/4	14	1.041	26.441	0.9496	24.12
	1	11	1.309	33.249	1.1926	30.292

For more helpful product advice, visit www.pclairtechnology.com/support

## **HIGH FLOW RANGE**

## **XF-EURO SERIES**

Commonly referred to as Euro Couplings, the XF-Euro series boasts excellent flow characteristics, providing the workshop with increased airflow when required, giving

#### **Features**

- High flow rate of 130 cfm @ 100 psi
- Hardened steel construction with corrosive resistant finish
- Steel shoulder helps prevent accidental disconnection
- Enhances tool efficiency

#### NTERCHANGEABLE » **CEJN 320**

**LEGRIS 25/26** NORGREN 234/238 **RECTUS 25/26** SCHRADER INTERCHECK 35









Part Number	Thread Type	Thread Size

XF-Euro Couplings			
AC71CM	Male	R 1/4	
AC71EM	Male	R 3/8	
AC71JM	Male	R 1/2	
AC71CF	Female	Rp 1/4	
AC71EF	Female	Rp 3/8	
AC71JF	Female	Rp 1/2	
AC7106	Hose Tailpiece	6 mm	
AC7108	Hose Tailpiece	8 mm	
AC7109	Hose Tailpiece	9 mm	
AC7110	Hose Tailpiece	10 mm	
AC7113	Hose Tailpiece	13 mm	

- Nominal bore: 7.4 mm
- Flow rate @ 6 bar (0.5 bar p.d.): 2,200 l/min
- Maximum working pressure: 35 bar / 508 psi
- Temperature range: -40°C to 100°C







Part Number	Thread Type	Thread Size	
XF-Euro Adaptors			
AA7101	Male	R 1/8	
AA7102	Male	R 1/4	
AA7103	Male	R 3/8	
AA7104	Male	R 1/2	
AA7105	Female	Rp 1/8	
AA7106	Female	Rp 1/4	
AA7107	Female	Rp 3/8	
AA7108	Female	Rp 1/2	
AA7109	Hose Tailpiece	4 mm	
AA7110	Hose Tailpiece	6 mm	
AA7111	Hose Tailpiece	8 mm	
AA7114	Hose Tailpiece	9 mm	
AA7112	Hose Tailpiece	10 mm	
AA7113	Hose Tailpiece	13 mm	
XF-Euro Safety Adaptors			
AA7103/STY	Male	R 3/8	

## **HIGH FLOW RANGE**

#### **XF-EURO SAFETY SERIES**

PCL's XF-Euro Safety Couplings are designed to conform to compressed air Health & Safety Guide HS(G)39 and are simple to use, facilitating a safe environment.

See also ISO 4414:2010 for safety requirements covering the installation and use of pneumatic equipment.

#### **Features**

- Two stage self-venting release
- Creates a safe compressed air environment
- Safe and simple to use
- Best practice for compressed air users
- Enhances workshop safety prevents hose whip



Part Nulliber	Tilleau Type	Tilledu Size		
XF-Euro Safety	XF-Euro Safety Couplings			
AS71CM	Male	R 1/4		
AS71EM	Male	R 3/8		
AS71JM	Male	R 1/2		
AS71CF	Female	R 1/4		
AS71EF	Female	R 3/8		
AS71JF	Female	R 1/2		

- Nominal bore: 7.4 mm
- Flow rate @ 6 bar supply: 1,750 l/min @ 0.5 bar p.d.
- Maximum working pressure: 200 psi / 16 bar

INTERCHANGEABLE »
CEJN 320
LEGRIS 25/26
Norgren 234/238
Rectus 25/26
Schrader Intercheck 35







Part Number	Thread Type	Thread Size	
XF-Euro Adaptors			
AA7101	Male	R 1/8	
AA7102	Male	R 1/4	
AA7103	Male	R 3/8	
AA7104	Male	R 1/2	
AA7105	Female	Rp 1/8	
AA7106	Female	Rp 1/4	
AA7107	Female	Rp 3/8	
AA7108	Female	Rp 1/2	
AA7109	Hose Tailpiece	4 mm	
AA7110	Hose Tailpiece	6 mm	
AA7111	Hose Tailpiece	8 mm	
AA7114	Hose Tailpiece	9 mm	
AA7112	Hose Tailpiece	10 mm	
AA7113	Hose Tailpiece	13 mm	



## **COUPLING & ADAPTOR KITS**

#### **EMERGENCY COUPLING KITS**

Designed to keep in the workshop in case of a pneumatic air line failure, PCL's compact emergency kit contains all the parts a service engineer might need to repair any standard air line failure.

#### **Features**

- Includes couplings, adaptors, hose tails, hose connectors, hose clips and PTFE tape to convert or repair an air line connection,
- Solid 'pocket' case with item part numbers and descriptions on the underside.
- Ideal to keep in a van or workshop

	art umber	Description	Kit Contents
ACKIT01 Emergency Vertex Series kit			x 1: AC91CM, AC91CF, HC6560, HC6892, HC6893, HC5656, HC1217, HC2479, HC6895, HC6896 & PTFE tape x 2: ACA2593, ACA2746, 00 & 000 Jubilee Clips
A	CKITO2	Emergency XF-Euro Series kit	x 1: AC71CM, AC71CF, HC5656, HC6560, HC6892, HC1217, HC6895, HC6893, HC2479, HC6896 & PTFE tape x 2: AA7102, AA7106, 00 & 000 Jubilee Clips



## **GARAGE WORKSHOP RANGE**

## **100 SERIES**

This traditional "Made in Sheffield" coupling range is designed and manufactured by PCL to offer greater airflow characteristics for larger air tool applications in heavy duty garage, tyre shop and industrial environments.



#### **Features**

- Hardened shoulder helps prevent accidental disconnection
- Specially designed valves and large aperture adaptors provide increased airflow for heavy duty applications
- Swivel feature prevents kinking of the hose



Part Number	Thread Type	Thread Size
100 Series	Couplings	
AC5EM	Male	R 3/8
AC5JM	Male	R 1/2
AC5EF	Female	Rp 3/8
AC5JF	Female	Rp 1/2

- Nominal bore: 10.3 mm
- Flow rate: 117 cfm @ 100 psi
- Maximum working pressure: 14 bar / 200 psi
- Temperature range: -40°C to 100°C

Part Number	Thread Type	Thread Size	
100 Series	Adaptors		
ACA2999	Male	R 3/8	
ACA3035	Male	R 1/2	
ACA2994	Female	Rp 3/8	
ACA3037	Hose Tailpiece	9.5 mm / 3/8 in	
ACA3036	Hose Tailpiece	12.7 mm / 1/2 in	
100 Series Safety Adaptors			
ACA9301	Male	R 1/2	

## **GARAGE WORKSHOP RANGE**

#### **60 SERIES**

Number

This traditional "Made in Sheffield" coupling range is designed and manufactured by PCL and are ideal for fixed and trailing hose applications in garage, tyre shop and industrial environments.



	**		
60 Series Couplings			
AC4CM	Male	R 1/4	
AC4EM	Male	R 3/8	
AC4JM	Male	R 1/2	
AC4CF	Female	Rp 1/4	
AC4EF	Female	Rp 3/8	
AC4JF	Female	Rp 1/2	

- Nominal bore: 7.1 mm
- Flow rate: 60 cfm @ 100 psi
- Maximum working pressure: 14 bar / 200 psi
- Temperature range: -40°C to 100°C

#### **Features**

- Hardened shoulder helps prevent accidental disconnection
- Swivel feature prevents kinking of the hose



Part	Thursd Time	Throad Cizo	
Number Thread Type		Thread Size	
60 Series Ad	daptors		
ACA2657	Male	R 1/4	
ACA2661	Male	R 3/8	
ACA2653	Female	Rp 1/4	
ACA2660	Female	Rp 3/8	
ACA2654	Hose Tailpiece	7.9 mm / 5/16 in	
ACA2658	Hose Tailpiece	9.5 mm / 3/8 in	
ACA2659	Hose Tailpiece	12.7 mm / 1/2 in	
60 Series Sa	fety Adaptors		
ACA9201	Male	R 3/8	

## **BAYONET RANGE**

### 1/2" INSTANTAIR SERIES

These InstantAir 1/2" Couplings are made in Sheffield to PCL's high quality and standards. Offering higher flow characteristics, they are ideal for heavy duty industrial applications.

#### **Features**

- Bayonet type couplings
- Not interchangeable with standard InstantAir range

Part Number	Broomwade Reference	Thread Type	Thread Size	
1/2" Instant	1/2" InstantAir Couplings			
AC59JM	PT8811	Male	R 1/2	
AC59JF	PT8812	Female	Rp 1/2	
AC59V	PT8813	Hose Tailpiece	12.7 mm / 1/2 in	

- Nominal bore: 8.0 mm
- Maximum flow rate: 70 cfm @ 100 psi
- Maximum working pressure: 17 bar / 250 psi
- Maximum vacuum: 660 mm / 26 in Hg



Number	Reference	Thread Type	Thread Size
1/2" Instant	Air Adaptors		
AA5904	PT8825	Male	R 1/2
AA5908	PT8827	Female	Rp 1/2
AA5913	PT9095	Hose Tailpiece	12.7 mm / 1/2 in

## **BAYONET RANGE**

#### **INSTANTAIR SERIES**

PCL's "Made in Sheffield" bayonet type, quick acting couplings feature a positive seal, and are designed for maximum efficiency and to prevent accidental uncoupling.

#### **Features**

- Bayonet type couplings
- Zinc plated steel / Brass chrome plated
- High temperature version also available



**Broomwade** 

- Nominal bore: 5.6 mm

- Flow rate: 54 cfm @ 100 psi
- Maximum working pressure: 17 bar / 250 psi
- Temperature range: -20°C to 80°C
- Suitable for use with: InstantAir Adaptors



Part Number	Reference	Thread Type	Thread Size	
InstantAir Couplings				
AC51CM	PT8825	Male	G 1/4	
AC51EM	PT8827	Male	G 3/8	
AC51JM	PT9095	Male	R 1/2	
AC51CF	PT8823	Female	Rp 1/4	
AC51EF	PT8800	Female	Rp 3/8	
AC51JF	PT9096	Female	Rp 1/2	
AC51R	PT8800/SU4	Hose Tailpiece	6.35 mm / 1/4 in	
AC51S	PT8800/SU5	Hose Tailpiece	7.9 mm / 5/16 in	
AC51T	PT8800/SU6	Hose Tailpiece	9.5 mm / 3/8 in	
Brass Chrome Plated InstantAir Couplings				
ΔC52CM	PT8826	Male	R 1/4	

Female

Rp 1/4

			4004.000
Part Number	Broomwade Reference	Thread Type	Thread Size
InstantAir Ada	ptors		
AA5102	PT8808	Male	G 1/4
AA5103	PT8817	Male	G 3/8
AA5106	PT8806	Female	Rp 1/4
AA5107	PT8802	Female	Rp 3/8
AA5110	PT8802/SU4	Hose Tailpiece	6.35 mm / 1/4 in
AA5111	PT8802/SU5	Hose Tailpiece	7.9 mm / 5/16 in
AA5112	PT8802/SU6	Hose Tailpiece	9.5 mm / 3/8 in
InstantAir Safe	ty Adaptors		
AA5103/STY		Male	R 3/8
Brass Chrome	Plated InstantAi	r Adaptors	
AA5202	PT8809	Male	R 1/4

### **INSTANTAIR SERIES**

PT8824

AC52CF



Part Number	Broomwade Reference	Thread Type	Thread Size
InstantAir S	wivel Adaptors		
AA5302	PT8836	Male	G 1/4
AA5303	PT8838	Male	G 3/8
AA5306	PT8834	Female	Rp 1/4
AA5307	PT8804	Female	Rp 3/8
AA5310	PT8804/SU4	Hose Tailpiece	6.35 mm / 1/4 in
AA5311	PT8804/SU5	Hose Tailpiece	7.9 mm / 5/16 in
AA5312	PT8804/SU6	Hose Tailpiece	9.5 mm / 3/8 in
Brass Chrome Plated InstantAir Swivel Adaptors			
A A E 400	DTOOGT	Mala	D 4 / 4

**AA5402** PT8837 Male R 1/4

- Maximum working pressure Under continuous rotation: 10 bar
- Maximum working pressure Static and random rotation: 17 bar

## **TWIST LOCK RANGE**

#### **STANDARD SCHRADER SERIES**

Comprising Schrader Couplings (manufactured by Parker Pneumatics) and compatible adaptors, this series is suitable for larger volume compressed air applications.

#### **Features**

Twist locking feature

Part Schrader

 Adaptor can swivel when coupled, eliminating hose kinks





Number	Reference	Thread Type	Thread Size	
Standard Sc	hrader Couplings			
ACS102	9793D-12	Male	R 1/4	
ACS103	9792D-12	Male	R 3/8	
ACS101	8952DL-12	Female	Rp 1/4	
Standard Sc	Standard Schrader Compatible Adaptors			
ACAS104	<b>04</b> 8050B-11 Male R 1/4			
ACAS105	8278L-11	Female	Rp 1/4	
ACAS101	8787-11	Hose Tailpiece	6 mm / 1/4 in	
ACAS103	9750-11	Hose Tailpiece	8 mm / 5/16 in	
ACAS102	8788-11	Hose Tailpiece	10 mm / 3/8 in	

- Nominal bore: 5.0 mm
- Flow rate @ 6 bar (0.5 bar p.d.): 900 l/min
- Maximum working pressure: 17 bar / 250 psi
- Temperature range: -20°C to 80°C

#### **HEAVY DUTY SCHRADER SERIES**

Heavy Duty Schrader Couplings (manufactured by Parker Pneumatics) with compatible adaptors are generally suitable for most fixed compressed air applications.

#### **Features**

Part

- Twist locking feature
- Adaptor can swivel when coupled, eliminating hose kinks







Number	Reference	Thread Type	Thread Size	
Heavy Duty	Heavy Duty Schrader Couplings			
ACS202	1054EL-12	Female	Rp 1/4	
ACS203	1095EL-12	Female	Rp 3/8	
ACS201	1461EL-12	Female	Rp 1/2	
Heavy Duty	Heavy Duty Schrader Compatible Adaptors			
ACAS204	8624B-11	Male	R 1/4	
ACAS205	9739-11	Male	R 3/8	
ACAS203	8807-11	Male	R 1/2	
ACAS206	1261L-11	Female	Rp 1/4	
ACAS207	1096B-11	Female	Rp 3/8	
ACAS201	1097-11	Hose Tailpiece	10 mm / 3/8 in	
ACAS202	1098-11	Hose Tailpiece	12 mm / 1/2 in	

- Nominal bore: 8.5 mm
- Flow rate @ 6 bar (0.5 bar p.d.): 500 l/min
- Maximum working pressure: 17 bar / 250 psi
- Temperature range: -20°C to 80°C

## **Explore our range of hoses**







See pages 22-29

## **INTERCHANGE RANGE**

#### **MINI SERIES**

Specially designed for light engineering environments, PCL's range of small-bore couplings has proved popular in the robotics, medical, instrumentation and automation industries.

#### **Features**

- Manufactured in brass with chrome plate finish
- Lightweight and compact design
- Single action / one handed operation













Part Number	Thread Type	Thread Size
Mini Couplings		
AC11AM	Male	R 1/8
AC11CM	Male	R 1/4
AC11BHAM	Male Bulkhead Fixing	R 1/8
AC11BHCM	Male Bulkhead Fixing	R 1/4
AC11AF	Female	Rp 1/8
AC11CF	Female	Rp 1/4
AC11RF6/4	Tube Connector	6 mm OD - 4 mm ID
AC11RF8/6	Tube Connector	8 mm OD - 6 mm ID
AC11BH6/4	Tube Connector Bulkhead Fixing	6 mm OD - 4 mm ID
AC11BH8/6	Tube Connector Bulkhead Fixing	8 mm OD - 6 mm ID
AC1106	Hose Tailpiece	6 mm
AC1108	Hose Tailpiece	8 mm
AC1109	Hose Tailpiece	9 mm
AC11AK6/4	Tube Connector Anti- kink	6 mm OD - 4 mm ID
AC11AK8/6	Tube Connector Anti- kink	8 mm OD - 6 mm ID

Part Number	Thread Type	Thread Size
Mini Adaptors		
AA11AM	Male	R 1/8
AA11CM	Male	R 1/4
AA11AF	Female	Rp 1/8
AA11CF	Female	Rp 1/4
AA11RF6/4	Tube Connector	6 mm OD - 4 mm ID
AA11RF8/6	Tube Connector	8 mm OD - 6 mm ID
AA1104	Hose Tailpiece	4 mm
AA1106	Hose Tailpiece	6 mm
AA1109	Hose Tailpiece	9 mm
AA11AK6/4	Tube Connector Anti- kink	6 mm OD - 4 mm ID
AA11AK8/6	Tube Connector Anti- kink	8 mm OD - 6 mm ID

- Nominal bore: 5.0 mm
- Flow rate @ 6 bar (0.5 bar p.d.): 560 l/min
- Maximum working pressure: 35 bar / 508 psi
- Temperature range: -20°C to 80°C

Explore our push-in fittings range in the hose fittings section







See page 37

## **INTERCHANGE RANGE**

#### **A STYLE SERIES**

Designed and developed by PCL for most general air applications, commonly used in American and most African markets where this specific profile of adaptor is required.

#### **Features**

- Robust slimline construction
- Single action connection
- Steel construction with corrosive resistant finish





Dart



Part Number	Thread Type	Thread Size		
A Style Cou	A Style Couplings			
AC61CM	Male	R 1/4		
AC61EM	Male	R 3/8		
AC61JM	Male	R 1/2		
AC61CF	Male	RP 1/4		
AC61EF	Male	Rp 3/8		
AC61JF	Male	Rp 1/2		
AC61R	Hose Tailpiece	7 mm		
AC61S	Hose Tailpiece	8 mm		
AC61T	Hose Tailpiece	10 mm		
A Style Ada	ptors			
ACA6923	Male	R 1/4		
ACA6924	Female	Rp 1/4		
ACA6912	Hose Tailpiece	6.35 mm / 1/4 in		
ACA6922	Hose Tailpiece	7.9 mm / 5/16 in		
ACA6930	Hose Tailpiece	9.5 mm / 3/8 in		

- Nominal bore: 5.5 mm
- Flow rate @ 6 bar (0.5 bar p.d.): 650 I/min
- Maximum working pressure: 14 bar / 200 psi
- Temperature range: -40°C to 100°C

#### **PF SERIES**

PCL has designed and manufactured the quick release PF Series of couplings as a competitive alternative to the genuine Schrader range.

#### **Features**

- Competitive alternative to Schrader Couplings and Adaptors
- Lightweight construction
- Superior flow characteristics
- Corrosive resistant finish













Part Number	Thread Type	Thread Size
PF Coupling	gs	
AC77CM	Male	R 1/4
AC77EM	Male	R 3/8
AC77JM	Male	R 1/2
AC77CF	Female	Rp 1/4
AC77EF	Female	Rp 3/8
AC77JF	Female	Rp 1/2
AC7706	Hose Tailpiece	6 mm
AC7708	Hose Tailpiece	8 mm
AC7710	Hose Tailpiece	10 mm
AC7713	Hose Tailpiece	13 mm
PF Adaptor	S	
AA7702	Male	R 1/4
AA7703	Male	R 3/8
AA7706	Female	Rp 1/4
AA7707	Female	Rp 3/8
AA7710	Hose Tailpiece	6 mm
AA7711	Hose Tailpiece	8 mm
AA7712	Hose Tailpiece	10 mm

- Nominal bore: 5.0 mm
- Flow rate @ 6 bar (0.5 bar p.d.): 2,200 I/min
- Temperature range: -40°C to 100°C
- Maximum working pressure: 35 bar / 508 psi

## **INTERCHANGE RANGE**

#### **ISO B12 SERIES**

PCL's "Made in Sheffield" ISO B12 couplings offer excellent flow characteristics for industrial applications, commonly used in Scandinavian markets, where this adaptor profile is required.

#### **Features**

- Offers enhanced tool efficiency
- Steel construction with corrosive resistant finish
- Steel shoulder helps prevent accidental disconnection
- Offers excellent flow characteristics



INTERCHANGEABLE » CEJN 310 Hanson 3000 Legris 24 Rectus 23/24



Part Number	Thread Type	Thread Size
ISO B12 Cou	plings	
AC75CM	Male	R 1/4
AC75EM	Male	R 3/8
AC75JM	Male	R 1/2
AC75CF	Female	Rp 1/4
AC75EF	Female	Rp 3/8
AC75JF	Female	Rp 1/2
AC7506	Hose Tailpiece	6 mm
AC7508	Hose Tailpiece	8 mm
AC7510	Hose Tailpiece	10 mm
AC7513	Hose Tailpiece	13 mm
ISO B12 Ada	aptors	
AA7502	Male	R 1/4
AA7503	Male	R 3/8
AA7504	Male	R 1/2
AA7506	Female	Rp 1/4
AA7507	Female	Rp 3/8
AA7510	Hose Tailpiece	6 mm
AA7511	Hose Tailpiece	8 mm
AA7512	Hose Tailpiece	10 mm
AA7513	Hose Tailpiece	13 mm

- Nominal bore: 5.5 mm
- Flow rate @ 6 bar (0.5 bar p.d.): 1,100 l/min
- Maximum working pressure: 35 bar / 508 psi
- Temperature range: -40°C to 100°C

#### **KF SERIES**

PCL's KF Series is ideal for portable air tool and industrial applications, offering excellent flow characteristics, commonly used in Asian and Oceania markets where this adaptor profile is required.

#### **Features**

- Offers enhanced tool efficiency
- Steel construction with corrosive resistant finish
- Steel shoulder helps prevent accidental disconnection
- Offers excellent flow characteristics







Part Number	Thread Type	Thread Size		
KF Coupling	KF Couplings			
AC78CM	Male	R 1/4		
AC78EM	Male	R 3/8		
AC78JM	Male	R 1/2		
AC78CF	Female	Rp 1/4		
AC78EF	Female	Rp 3/8		
AC78JF	Female	Rp 1/2		
AC7806	Hose Tailpiece	6 mm		
AC7808	Hose Tailpiece	8 mm		
AC7810	Hose Tailpiece	10 mm		
AC7813	Hose Tailpiece	13 mm		
KF Adaptor	S			
AA7802	Male	R 1/4		
AA7803	Male	R 3/8		
AA7804	Male	R 1/2		
AA7806	Female	Rp 1/4		
AA7807	Female	Rp 3/8		
AA7808	Female	Rp 1/2		
AA7810	Hose Tailpiece	6 mm		
AA7811	Hose Tailpiece	8 mm		
AA7812	Hose Tailpiece	10 mm		
AA7813	Hose Tailpiece	13 mm		

- Nominal bore: 7.6 mm
- Flow rate @ 6 bar (0.5 bar p.d.): 2,100 l/min
- Maximum working pressure: 35 bar / 508 psi
- Temperature range: -40°C to 100°C



## **ACTUAL SIZE THREADFORM PROFILES**

**EURO RANGE** 

Male thread profiles, displayed as actual size - just place your thread on the matching drawing to find its size.

**XF RANGE** 

R, Rp, Rc threads are taken from BS21:1985 pipe threads for tubes and fittings where pressure tight joints are made on the threads.

**PF RANGE** 

G threads are taken from BS2779:1986 pipe threads for tubes and fittings where pressure tight joints are not made on the threads

**KF RANGE** 

R 1/4 MALE THREAD R 1/4 MALE THREAD R 3/8 MALE THREAD R 1/2 MALE THREAD


**ISO B12 RANGE** 



convenient cut lengths between 10m and 100m.

For your convenience PCL also has a range of hose assemblies, complete with couplings and adaptors – just plug in and go.





## **SUPERFLEX HOSE ASSEMBLIES**

## **SUPERFLEX HOSE ASSEMBLIES**


**BEST SELLER** 

PCL's new 9.5mm (3/8") SuperFlex hose is designed to be extremely flexible and hard-wearing. Highly resistant to ultra-violet and a wide range of acids and alkalis, SuperFlex assemblies provide longer service life and are suitable for a wider range of applications.

In addition, the SuperFlex features anti-kink characteristics, with elimination of hose kinks resulting in minimum air flow loss.

#### **Features**

- Soft touch for excellent handling Increased comfort for the user
- Extremely flexible with good anti-kink characteristics -Minimum air flow loss
- Durable with excellent ageing and ultra-violet resistance -Increased service life
- Highly resistant to a wide range of acids and alkalis Suitable for a wide range of applications
  - Working pressure: 14 bar / 200 psi
  - Burst pressure: 42 bar / 600 psi psi (3:1 safety factor)
  - Temperature range: -15°C + 60°C



#### **SUPERFLEX HOSE** with No End Fittings

Part Number	Hose Length (m)	Inside Diameter (mm)
HS25B01SF	5	9.5
HS25C01SF	10	9.5
HS25D01SF	15	9.5
HS25E01SF	20	9.5
HS25X01SF	100	9.5



#### **SUPERFLEX HOSE** with XF-Euro Fittings

Part Number	Hose Length (m)	Inside Diameter (mm)
HA2140SF	5	9.5
HA2141SF	10	9.5
HA2142SF	15	9.5
HA2143SF	20	9.5



## **SUPERFLEX HOSE** with Rp 1/4 Swivel End Fittings

Part Number	Hose Length (m)	Inside Diameter (mm)
HA2043SF	5	9.5
HA2044SF	10	9.5
HA2045SF	15	9.5
HA2046SF	20	9.5



## **SUPERFLEX HOSE** with Standard Adaptor and Vertex Coupling Fittings

Part Number	Hose Length (m)	Inside Diameter (mm)
HA2133SF	5	9.5
HA2134SF	10	9.5
HA2139SF	15	9.5
HA2129SF	20	9.5



## **AIR HOSE**

#### **AIR HOSE**

PCL's air hose is made from a high-performance TPE compound, meaning it looks and feels like rubber but doesn't have its associated downsides.

Available in various cut lengths from 10m to 100m, it can also be ordered cut to the precise length required to reduce waste.

#### **Features**

- Excellent abrasion resistance
- Good flexibility and kink resistant
- Silicone free



Part Number	Inside Diameter	Outside Diameter (mm)	Hose Length (m)
HS22C01	7 mm / 1/4 in	14	10
HS22D01	7 mm / 1/4 in	14	15
HS22E01	7 mm / 1/4 in	14	20
HS22H01	7 mm / 1/4 in	14	30
HS22X01	7 mm / 1/4 in	14	100
HS24C01	8 mm / 5/16 in	15	10
HS24D01	8 mm / 5/16 in	15	15
HS24E01	8 mm / 5/16 in	15	20
HS24H01	8 mm / 5/16 in	15	30
HS24X01	8 mm / 5/16 in	15	100
HS25C01	10 mm / 3/8 in	17	10
HS25D01	10 mm / 3/8 in	17	15
HS25E01	10 mm / 3/8 in	17	20
HS25H01	10 mm / 3/8 in	17	30
HS25X01	10 mm / 3/8 in	17	100
HS27C01	13 mm / 1/2 in	21	10
HS27D01	13 mm / 1/2 in	21	15
HS27E01	13 mm / 1/2 in	21	20
HS27H01	13 mm / 1/2 in	21	30
HS27X01	13 mm / 1/2 in	21	100

- Working pressure: 21 bar / 300 psi
- Burst pressure: 63 bar / 900 psi (3:1 safety factor)
- Temperature range: -15°C to 60°C

Please note - an increase in temperature above 20°C will affect the working pressure quoted above

#### **NYLON TUBING**

Manufactured from high quality nylon granules, this tubing is ideal for use with push-in fittings and for a wide range of industrial applications, including: compressed air, lubrication, refrigeration, air conditioning, coolant lines, fuels and oils.

#### **Features**

- Available in 3 colours: Natural, Black and Blue
- Supplied in 30m coils



Part Number	Inside Diameter (mm)	Outside Diameter (mm)	Working Pressure	Bend Radius (mm)
TRN-4/2.5-*	2.5	4	400 psi / 27 bar	16
TRN-6/4-*	4	6	350 psi / 24 bar	35
TRN-8/6-*	6	8	255 psi / 17 bar	60
TRN-10/8-*	8	10	200 psi / 14 bar	100
TRN-12/10-*	10	12	160 psi / 11 bar	125

When ordering replace  $^{\star}$  in the part number with your colour choice. If no colour choice is specified, Natural will be supplied as standard.

Please note - values stated are based on the short term burst pressure of nylon at 20°C using a 4:1 safety factor

- Material: Nylon 11 or 12
- Temperature range: -35°C to 70°C

## Explore our range of Couplings and Adaptors

Si Ba





See pages 6-21

## **AIR HOSE**

#### **AIR HOSES WITH SWIVEL END FITTINGS**

PCL's air hose is available with swivel end fittings. Made from a high-performance TPE compound, it looks and feels like rubber but without its associated downsides.

Available in popular cut lengths complete with end fittings, saving you time and the need for expensive crimping equipment.

#### **Features**

- Resistance to oil and fuels
- Good flexibility and kink resistant
- Silicone free
- Excellent abrasion resistance



p 1/4 Swivel Ends	Hose Length (m)	Inside Diameter
'	5	7 mm / 1/4 in
'	5	7 mm / 1/4 in
p 1/4 Swivel Ends		, _,
	10	7 mm / 1/4 in
p 1/4 Swivel Ends	15	7 mm / 1/4 in
p 1/4 Swivel Ends	20	7 mm / 1/4 in
p 1/4 Swivel Ends	5	8 mm / 5/16 in
p 1/4 Swivel Ends	10	8 mm / 5/16 in
p 1/4 Swivel Ends	15	8 mm / 5/16 in
p 1/4 Swivel Ends	20	8 mm / 5/16 in
p 1/4 Swivel Ends	5	10 mm / 3/8 in
p 1/4 Swivel Ends	10	10 mm / 3/8 in
p 1/4 Swivel Ends	15	10 mm / 3/8 in
p 1/4 Swivel Ends	20	10 mm / 3/8 in
p 3/8 swivel ends	5	10 mm / 3/8 in
p 3/8 swivel ends	10	10 mm / 3/8 in
p 3/8 swivel ends	15	10 mm / 3/8 in
p 3/8 swivel ends	20	10 mm / 3/8 in
p 1/2 Swivel Ends	10	13 mm / 1/2 in
p 1/2 Swivel Ends	15	13 mm / 1/2 in
p 1/2 Swivel Ends	20	13 mm / 1/2 in
	o 1/4 Swivel Ends o 3/8 swivel ends o 3/8 swivel ends o 3/8 swivel ends o 3/8 swivel ends o 1/2 Swivel Ends o 1/2 Swivel Ends	20 1/4 Swivel Ends 5 20 1/4 Swivel Ends 10 20 1/4 Swivel Ends 15 20 1/4 Swivel Ends 20 20 1/4 Swivel Ends 5 20 1/4 Swivel Ends 5 20 1/4 Swivel Ends 10 20 1/4 Swivel Ends 15 20 1/4 Swivel Ends 20 20 1/4 Swivel Ends 20 20 1/4 Swivel ends 5 20 1/4 Swivel ends 5 20 1/4 Swivel ends 10

- Working pressure: 21 bar / 300 psi
- Burst pressure: 63 bar / 900 psi (3:1 safety factor)
- Temperature range: -15°C to 60°C

Please note - an increase in temperature above 20°C will affect the working pressure quoted above

#### **HIGH VISIBILITY AIR HOSE ASSEMBLIES**

This bright yellow hose is manufactured from reinforced material, providing high visibility for extra safety.

Available in popular cut lengths complete with end fittings, saving you time and the need for expensive crimping equipment.

#### **Features**

- High visibility to increase safety
- Good flexibility and kink resistant
- Resistance to oil and fuels
- Silicone free



with Rp 1/4 Swivel Ends

Number	Hose Length (m)	Inside Diameter
HA2044HV	10	10 mm / 3/8 in
HA2022HV	15	10 mm / 3/8 in
HA2046HV	20	10 mm / 3/8 in



Part Number	Hose Length (m)	Inside Diameter
HA2134HV	10	10 mm / 3/8 in
HA2129HV	20	10 mm / 3/8 in

- Working pressure: 20 bar / 290 psi
- Burst pressure: 60 bar / 870 psi (3:1 safety factor)
- Temperature range: -15°C to 60°C

Please note - an increase in temperature above 20°C will affect the working pressure quoted above

#### **AIR TOOL HOSE ASSEMBLIES**

PCL's air tool hose is made from a high-performance TPE compound which looks and feels like rubber but doesn't have its associated downsides.

Available in popular cut lengths complete with PCL fittings, investing in a PCL air tool hose saves the time and expense of buying expensive crimping equipment.

Just plug in and go.

#### **Features**

- Resistance to oil and fuels
- Good flexibility and kink resistant
- Silicone free
- Working pressure: 21 bar / 300 psi
- Burst pressure: 63 bar / 900 psi (3:1 safety factor)
- Temperature range: -15°C to 60°C

Please note - an increase in temperature above 20°C will affect the working pressure quoted above

# VERTEX COUPLING & STANDARD ADAPTOR AIR TOOL HOSE

Part Number	Hose Length (m)	Inside Diameter
HA2135	5	8 mm / 5/16 in
HA2125	10	8 mm / 5/16 in
HA2137	15	8 mm / 5/16 in
HA2138	20	8 mm / 5/16 in
HA2133	5	10 mm / 3/8 in
HA2134	10	10 mm / 3/8 in
HA2139	15	10 mm / 3/8 in
HA2129	20	10 mm / 3/8 in

# XF-EURO COUPLING & ADAPTOR AIR TOOL HOSE

Part Number	Hose Length (m)	Inside Diameter
HA2140	5	10 mm / 3/8 in
HA2141	10	10 mm / 3/8 in
HA2142	15	10 mm / 3/8 in
HA2143	20	10 mm / 3/8 in



Part			4
Number	Hose Length (m)	Inside Diameter	
HA2144	10	13 mm / 1/2 in	
HA2150	15	13 mm / 1/2 in	
HA2128	20	13 mm / 1/2 in	
HA2152	30	13 mm / 1/2 in	

#### 100 SERIES ADAPTOR & R1/2 MALE AIR TOOL HOSE

Part Number	Hose Length (m)	Inside Diameter
HA2110	10	13 mm / 1/2 in
HA2111	20	13 mm / 1/2 in



# STANDARD ADAPTOR & R1/4 MALE AIR TOOL HOSE

Part Number	Hose Length (m)	Inside Diameter
HA2112	10	8 mm / 5/16 in
HA2113	20	8 mm / 5/16 in
RHA2036	10	10 mm / 3/8 in
RHA2037	20	10 mm / 3/8 in





Hose Fittings

Tyre Inflation Equipment

Tyre Care

Nitrogen Equipment

Workshop Equipment

Air Tools

Accessories

## **AIR HOSE**

## **AIR TOOL WHIP HOSES**

PCL's whip hoses are highly recommended by the Health & Safety Executive's Guide HS(G) 39 as they are designed to distance an air tool from its air supply to prevent vibration. This enables tools to be used safely and helps to prolong the life of couplings and adaptors.

#### **Features**

- Helps to prolong the life of couplings and adaptors
- Improves ease of handling reduces operator fatigue
- Simply "Plug-in and go"





Donat			
Part Number	Fittings	Hose Length	Inside Diameter
HA2108	Standard Adaptor & R 1/4 Male	0.6 m / 2 ft	7 mm / 1/4 in
HA2124N	Standard Adaptor & NPT 1/4 Male	0.6 m / 2 ft	7 mm / 1/4 in
HA2149	Standard Adaptor & R 1/4 Male	0.6 m / 2 ft	10 mm / 3/8 in
HA2109	Standard Adaptor & R 3/8 Male	0.6 m / 2 ft	10 mm / 3/8 in
HA2155	Standard Adaptor & R 3/8 Male	0.4 m / 16 in	8 mm / 5/16 in
HA2116	100 Series Adaptor & R 1/2 Male	0.6 m / 2 ft	13 mm / 1/2 in
HA2132	XF-Euro Adaptor & R 1/4 Male	0.6 m / 2 ft	10 mm / 3/8 in

- Working pressure @ 20°C: 21 bar / 300 psi
- Burst pressure: 63 bar / 900 psi (3:1 safety factor)
- Temperature range: -15°C to 60°C

Please note - an increase in temperature above  $20^{\circ}\text{C}$  will affect the working pressure quoted above

#### THE IMPORTANCE OF USING AN AIR TOOL WHIP HOSE

Coupling connections are subject to Health and Safety regulations due to the vibrations associated with air tool use. Vibrations can cause the quick disconnect couplings to come loose from the tool, leaving the hose to swing erratically due to air pressure released. which can result in severe injury.


To prevent this, safety guidelines recommend fitting an Air Tool Whip Hose between the air tool and the coupling, distancing the air tool from its air supply and stopping the vibration. The hose end of the assembly is screwed directly to the inlet of the tool, whilst the quick disconnect coupling is screwed into the lubricator or filter/lubricator, six feet from the tool. This distance gives the operator safety room if the coupling were to disconnect under pressure.

For exact guidelines, please see Health & Safety Executive Guide HS(G) 39, which states that "If a quick-acting coupling socket is fitted at the hose end adjacent to the tool, the plug should not be screwed directly into the inlet port but should be fitted onto a short isolation hose". The International Standard (ISO 6150:1998) recommends a minimum of 300mm of flexible hose, thus isolating the plug and socket from the tool vibrations. Also see ISO 4414:1998 and EN 983:1996 for safety requirements covering the installation and use of pneumatic equipment

## **POLYURETHANE COILED AIR HOSE ASSEMBLIES**

PU Coiled Air Hose Assemblies are made from Polyurethane (PU) material rather than nylon, increasing the effective working temperature range and removing limitations such as kinking, abrasion and resistance to oils.

provides ease of use when attached to tools, helps protect tool ends and leaves the work area clear of entanglements and trip hazards. Available in a range of colours, hose sizes and working lengths.



Part Number	Fittings	Hose Length (m)	Inside Diameter (mm)	Outside Diameter (mm)
Colour: Red				
HA5209	R 1/4 Swivel Ends	2.5	6.5	10
HA5211	R 1/4 Swivel Ends	5	6.5	10
HA5213	R 1/4 Swivel Ends	7.5	6.5	10
HA5216	R 1/4 Swivel Ends	7.5	8	12
HA5218	R 1/4 Swivel Ends	10	8	12
HA5220	R 3/8 Swivel Ends	10	10	15
Colour: Blue	2			
HA5210	R 1/4 Swivel Ends	2.5	6.5	10
HA5212	R 1/4 Swivel Ends	5	6.5	10
HA5214	R 1/4 Swivel Ends	7.5	6.5	10
HA5217	R 1/4 Swivel Ends	7.5	8	12
HA5219	R 1/4 Swivel Ends	10	8	12
HA5221	R 3/8 Swivel Ends	10	10	15

- Working pressure: 14 bar / 200 psi
- HA5220 & HA5221: Working Pressure: 10 bar / 150 psi



#### **Features**

Polyurethane (PU) material

200 mm straight ends with spring guard



#### **NYLON COILED AIR HOSE ASSEMBLIES**

PCL's Nylon Coiled Air Hose Assemblies are manufactured from top quality nylon resin with nickel-plated 360° swivel fittings. This compact lightweight hose is ideal for workshops where normal tubing may be a trip hazard.

#### **Features**

- 200 mm straight ends with spring guard
- Nickel plated 360° swivel ends
- Nylon material

Part Number	Fittings	Hose Length	Inside Diameter (mm)	Outside Diameter (mm)	Colour
HA5201	R 1/4 Swivel Ends	7.6 m / 25 ft	6	8	Red



Hose Fittings

Tyre Inflation Equipment

**Fyre Care** 

Air Tool Accessories



PCL's hose fittings are designed to complement our vast range of tyre inflation and compressed air products so you can connect your equipment to an existing air line or hose. With the most comprehensive portfolio available on the market, we cover all eventualities, from general maintenance to repairs and emergencies. We also supply an extensive selection of BSP fittings, including male and female adaptors.



Page



**PCL Worm Drive Hose** Clips

Page



Jubilee® 'O' Clips

Page



Jubilee® Side Closing 'O' **Clip Pincer** 

33

34

Page



Jubilee® Flexidriver

Page



Jubilee® Clipdriver

33 Page



Jubilee® Workshop Pack

34

Page



Jubilee® 'O' Clip Kits

Page

34



**Hose Tail Adaptor** 

Page



**Coned Tailpiece** 

Page

35



Page

37

Page

37

37

Page

37

## **HOSE CLIPS**

## **JUBILEE® HOSE CLIPS**

The original stainless steel Jubilee® Hose Clip is suitable for most applications. It features a continuously threaded band to enable extra flexibility, maximum band tension and clamping force when adjusting the clip to the correct size. The smooth inside profile of the band and rolled edges give protection for all types of hoses, including soft rubber or silicone hoses.

Jubilee® clips are independently tested by the British Standards Institute (BSI) and carry the British Standard Kitemark™ - a sign of the highest quality and trust recognised across many industries. Also Lloyds Register approved for marine use.





Вох

Part Number	Size	BS Number	Adjustment	Box Quantity
Type: Mild Stee	el Zinc Plated			
JC9512	000	12	9.5 - 12 mm	10
JC1116	M00	16	11 - 16 mm	10
JC1320	00	20	13 - 20 mm	10
JC1622	0	22	16 - 22 mm	10
JC1825	0X	25	18 - 25 mm	10
JC2230	1A	30	22 - 30 mm	10
JC2535	1	35	25 - 35 mm	10
JC3040	1X	40	30 - 40 mm	10
JC3245	1M	45	32 - 45 mm	10
JC3550	2A	50	35 - 50 mm	10
JC4055	2	55	40 - 55 mm	10
JC4560	2X	60	45 - 60 mm	10
JC5570	3	70	55 - 70 mm	10
JC6080	3X	80	60 - 80 mm	1
JC7090	4	90	70 - 90 mm	1
JC85100	4X	100	85 - 100 mm	1
JC90120	5	120	90 - 120 mm	1
JC110140	6	140	110 - 140 mm	1
JC120150	6X	150	120 - 150 mm	1
JC135165	7	165	135 - 165 mm	1
JC158190	7.5	190	158 - 190 mm	1
JC184216	8.5	216	184 - 216 mm	1
JC210242	9.5	242	210 - 242 mm	1
JC235267	10.5	267	235 - 267 mm	1
JC260292	11.5	292	260 - 292 mm	1
JC286318	12.5	318	286 - 318 mm	1
		7 30.42		to be seen

Part Number	Size	Number	Adjustment	Quantity
Type: 304 Stainless Steel				
JC9512/ST	000	12	9.5 - 12 mm	10
JC1116/ST	M00	16	11 - 16 mm	10
JC1320/ST	00	20	13 - 20 mm	10
JC1622/ST	0	22	16 - 22 mm	10
JC1825/ST	0X	25	18 - 25 mm	10
JC2230/ST	1A	30	22 - 30 mm	10
JC2535/ST	1	35	25 - 35 mm	10
JC3040/ST	1X	40	30 - 40 mm	10
JC3245/ST	1M	45	32 - 45 mm	10
JC3550/ST	2A	50	35 - 50 mm	10
JC4055/ST	2	55	40 - 55 mm	10
JC4560/ST	2X	60	45 - 60 mm	10
JC5570/ST	3	70	55 - 70 mm	10
JC6080/ST	3X	80	60 - 80 mm	1
JC7090/ST	4	90	70 - 90 mm	1
JC85100/ST	4X	100	85 - 100 mm	1
JC90120/ST	5	120	90 - 120 mm	1
JC110140/ST	6	140	110 - 140 mm	1
JC120150/ST	6X	150	120 - 150 mm	1
JC135165/ST	7	165	135 - 165 mm	1
JC158190/ST	7.5	190	158 - 190 mm	1
JC184216/ST	8.5	216	184 - 216 mm	1
JC210242/ST	9.5	242	210 - 242 mm	1
JC235267/ST	10.5	267	235 - 267 mm	1
JC260292/ST	11.5	292	260 - 292 mm	1
JC286318/ST	12.5	318	286 - 318 mm	1

#### **PCL WORM DRIVE HOSE CLIPS**

PCL's Worm Drive Hose Clips are available in Mild Steel Zinc Plated or 304 Stainless Steel in a range of popular sizes from 9.5 to

40 mm. Their continuously threaded band provides maximum band tension and clamping force when adjusting the clip to the correct size.



Part Number	Clamping Range	Box Quantity
Type: Mild 9	Steel Zinc Plate	d
PC9512	9.5 - 12 mm	10
PC1116	11 - 16 mm	10
PC1320	13 - 20 mm	10
PC1622	16 - 22 mm	10
PC1825	18 - 25 mm	10
PC2230	22 - 30 mm	10

Part Number	Clamping Range	Box Quantity		
Type: Mild 9	Steel Zinc Plate	d		
PC2535	25 - 35 mm	10		
PC3040	30 - 40 mm	10		
Type: 304 S	Type: 304 Stainless Steel			
PC1116SS	11 - 16 mm	10		
PC1320SS	13 - 20 mm	10		
PC1825SS	18 - 25 mm	10		

#### **JUBILEE® 'O' CLIPS**

Jubilee® 'O' Clips are two ear clamps, mainly used on air, fluid, gas and steam lines but also suitable for low pressure hydraulic applications. Instead of a screw mechanism, pincers are used to provide a secure seal, crimping the ears of the clamp. This makes them particularly useful on extremely small hoses. The tamper-proof nature of the fitting makes Jubilee® '0' Clips ideal for when a neat finish is required, with no bulky housing to catch on obstructions.

Part Number	Size	Clamping Range	Box Quantity
OC0305	0305	3 - 5 mm	50
OC0507	0507	5 -7 mm	50
OC0709	0709	7 -9 mm	50
OC0911	0911	9 - 11 mm	50
OC1113	1113	11- 13 mm	50
OC1315	1315	13 - 15 mm	50
OC1417	1417	14 - 17 mm	50
OC1518	1518	15 - 18 mm	50
OC1720	1720	17 - 20 mm	50
OC1821	1821	18 - 21 mm	50

Saling to eater on obstructions.				
Size	Clamping Range	Box Quantity		
2023	20 - 23 mm	50		
2225	22 - 25 mm	25		
2327	23 - 27 mm	25		
2528	25 - 28 mm	25		
2831	28 - 31 mm	25		
3134	31 - 34 mm	25		
3437	34 - 37 mm	25		
3740	37 - 40 mm	25		
4043	40 - 43 mm	25		
4346	43 - 46 mm	25		
	Size  2023  2225  2327  2528  2831  3134  3437  3740  4043	Size         Clamping Range           2023         20 - 23 mm           2225         22 - 25 mm           2327         23 - 27 mm           2528         25 - 28 mm           2831         28 - 31 mm           3134         31 - 34 mm           3437         34 - 37 mm           3740         37 - 40 mm           4043         40 - 43 mm		

## **HOSE CLIP TOOLS**

CPR01

#### **JUBILEE® SIDE CLOSING 'O' CLIP PINCER**

The high-precision Side Closing Pincer is especially designed to easily crimp and obtain a secure seal of Jubilee® 'O' Clips (two ear clamps).



Clip Pincer

## JUBILEE® FLEXIDRIVER

The Flexidriver is invaluable for the efficient, rapid and easy adjustment of Jubilee® hose clips, featuring a flexible shaft designed to reach all those



#### JUBILEE® CLIPDRIVER

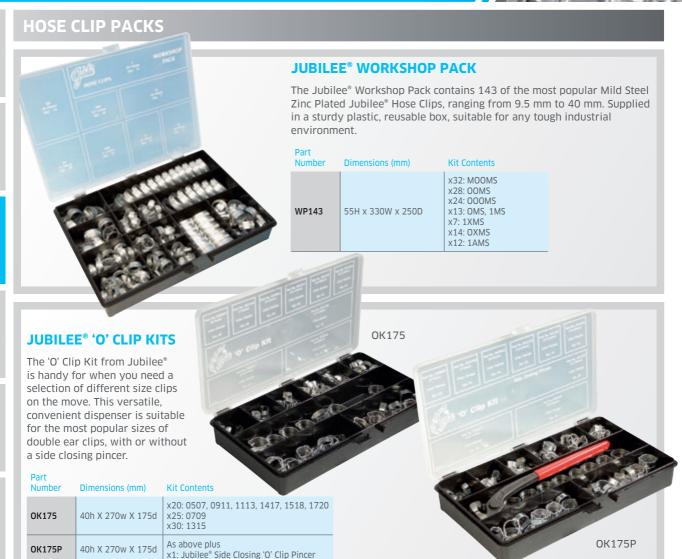
With its rigid shaft and 7mm socket driver, the Jubilee® Clipdriver is designed for the easy adjustment of Jubilee® hose clips in inaccessible areas.



Jubilee\*

Clipdriver

CDR95



## **HOSE CONNECTORS**

#### **HOSE TAIL ADAPTOR**

This corrosive-resistant, plated Hose Tail Adaptor connects the hose to a female fitting.



Number	Hose Internal Diameter
Male Thread	d: R 1/4
HC1205	4.75 mm / 3/16 in
HC5656	6.35 mm / 1/4 in
HC1206	7.9 mm / 5/16 in
HC1217	9.5 mm / 3/8 in
HC2479	12.7 mm / 1/2 in

Part

Part Number	Hose Internal Diameter	
Male Thread	d: R 3/8	
HC6904	6.35 mm / 1/4 in	
HC6905	7.9 mm / 5/16 in	
HC2951	9.5 mm / 3/8 in	
HC2808	12.7 mm / 1/2 in	
Male Thread	d: R 1/2	
HC6908	9.5 mm / 3/8 in	
HC2954	12.7 mm / 1/2 in	
Male Thread: 1/4 NPT		
HC9336	6.35 mm / 1/4 in	

## **HOSE CONNECTORS**

#### **CONED TAILPIECE**

Made from hardened steel with corrosiveresistant plating for long life and durability, the Coned Tailpiece is used in conjunction with union nuts to connect the hose to a male threaded fitting.



Number	Hose I	Internal	Diameter

Union Nut Size: R 1/4		
HC5030	4.75 mm / 3/16 in	
HC5275	6.35 mm / 1/4 in	
HC5276	7.9 mm / 5/16 in	
HC1225	9.5 mm / 3/8 in	
Union Nut Size: R 3/8		
HC2595	6.35 mm / 1/4 in	
HC2594	7.9 mm / 5/16 in	
<b>HC2192</b> 9.5 mm / 3/8 in		



The corrosive-resistant Coned Tailpiece and Union Nut come together in various combinations for different connection types.



Part Number	Hose Internal Diameter	
Female Thread: Rp 1	/4	
HC5194 + HC5030	4.75 mm / 3/16 in	
HC5275/5194	6.35 mm / 1/4 in	
HC5276/5194	7.9 mm / 5/16 in	
HC1226 + HC1225 9.5 mm / 3/8 in		
Female Thread: Rp 3/8		
HC2595 + HC2181	6.35 mm / 1/4 in	
HC2181 + HC2594 7.9 mm / 5/16 in		
HC2192/2181	9.5 mm / 3/8 in	

#### **DOUBLE UNION**

This corrosive-resistant nut is used to connect fittings (male to male).

Part Number	Male Thread
HC6560	R 1/4
HC4281	R 3/8
HC6898	R 1/2



#### **UNION SWIVEL NUT**

The corrosive-resistant Union Swivel Nut is used in conjunction with Coned Tailpieces for various connection types.

Part Number	Suitable For	Coned Tailpiece Part Number
Female Thread: Rp 1/4		
HC5194	4.75 mm / 3/16 in to 7.9 mm / 5/16 in	HC5030, HC5275, HC5276
HC1226	9.5 mm / 3/8 in	HC1225
Female Thread: Rp 3/8		
HC2181	6.35 mm / 1/4 in to 9.5 mm / 3/8 in,	HC2192, HC2594

#### **INCREASING BUSH**

The corrosive-resistant Increasing Bush is used to increase thread size when connecting differing hose diameters (male to female).

Part	Male	Female
Number	Thread	Thread
HC6475	R 1/4	Rp 3/8

### **REDUCING BUSH**

The corrosive-resistant Reducing Bush is used to increase thread size when connecting differing hose diameters.

Part Number	Thread Type	Thread Type
HC6895	R 3/8 (Male)	Rp 1/4 (Female)
HC6896	R 1/2 (Male)	Rp 1/4 (Female)
HC6897	R 1/2 (Male)	Rp 3/8 (Female)
HC6892	Rp 3/8 (Female)	Rp 1/4 (Female)
HC6893	Rp 1/2 (Female)	Rp 1/4 (Female)

#### **REDUCING UNION**

The corrosive-resistant Reducing Union is used to connect fittings.

Part Number	Male Thread (1)	Male Thread (2)
HC6899	R 3/8	R 1/4
HC6900	R 1/2	R 1/4
HC6901	R 1/2	R 3/8





Hose

Hose Fitting

Tyre Inflation Equipment

Tyre Care

Nitrogen Equipment

Workshop Equipment

vir Tools

Air Tool Accessories



## **HOSE CONNECTORS**

#### **HOSE CONNECTOR/REPAIRER**

Perfect for repairing damage along a line of hose, or for connecting two lengths of hose together.

Part Number	Hose Internal Diameter
HC2983	6.35mm / 1/4 in
HC2984	7.9mm / 5/16 in
HC2985	9.5mm / 3/8 in
HC2986	12.7mm / 1/2 in



#### **FLEXIBLE ELBOW**

A flexible connection used to eliminate hose kinks.

Part	Working	Male	Female
Number	Pressure	Thread	Thread
FE101	140 psi / 10 bar	R 1/4	Rp 1/4



#### **NPT THREAD CONVERTER**

Specially designed to allow PCL couplings and adaptors to be fitted to 1/4 NPT threads.

Part Number	Male Thread	Female Thread
HC9560	1/4 NPT	Rp 1/4
HC9573	R 1/4	1/4 NPT

#### **PARALLEL SOCKET**

A corrosive-resistant plated socket used for straight connections.

Part Number	Female Thread (1)	Female Thread (2)
HC6889	Rp 1/4	Rp 1/4
HC2543-3/8	Rp 3/8	Rp 3/8
HC2543-1/2	Rp 1/2	Rp 1/2



#### Y PIECE CONNECTOR

For splitting a single connection into two, the Y Piece enables the use of more than one air tool.

Part Number	Female Thread	
SPR4279	Rp 1/4	
SPR4280	Rp 3/8	
HC2043-1/2	Rp 1/2	



#### **EQUAL FEMALE TEE**

An intermediate equal female tee connector which can be connected and disconnected with one hand, without tools. Suitable for equal tee female connections.

Part Number	Female Thread
HC2003-1/4	Rp 1/4
HC2003-3/8	Rp 3/8
HC2003-1/2	Rp 1/2



HOSE CONNECTOR KIT		
Ideal for service engineers, or for workshops in case of a hose failure, this hand kit includes genuine PCL Hose Tails, Union Nuts, Coned Tailpieces and Reducing Bushes - all stored in a solid compact pocket case.  Part Number Kit Contents	HOT DO	

Part	
Number	

	x4: HC5194
НСКІТО1	x3: HC5656, HC1206, HC1217 x2: HC2479, HC5276, HC5275, HC1226, HC6897, HC1225 x1: HC6560, HC6895, HC6896

#### **FIXED FEMALE ELBOW**

For 90° female to female connections, designed to assist with the assembly of fluid power components and systems.

Part Number	Female Thread
HC2013-1/4	G 1/4
HC2013-3/8	G 3/8
HC2013-1/2	G 1/2



## **PUSH-IN FITTINGS**

#### **MALE STUD**

Made from corrosiveresistant brass, this straight, conical male connector can be connected and disconnected with one hand.



Part

er Connection (in)

Number	Connection (in)			
External Diameter (mm): 4				
PMSO4M5	M5			
PMS401	1/8			
PMS402	1/4			
External Dia	ameter (mm): 6			
PMS601	6601 1/8			
PMS602	1/4			
External Diameter (mm): 8				
PMS801	1/8			
PMS802	1/4			
PMS803	3/8			
External Dia	ameter (mm): 10			
PMS1002	1/4			
PMS1003	3/8			
PMS1004 1/2				
External Diameter (mm): 12				
PMS1202	1/4			
PMS1203	3/8			
PMS1204	1/2			



#### **TUBE TO TUBE CONNECTOR**

A straight, intermediate tube to tube connector; connection and disconnection can be performed with one hand.

Part Number	External Diameter (mm)
PTC4	4
PTC6	6
PTC8	8
PTC10	10
PTC12	12

# **EQUAL TUBE ELBOW**

An intermediate elbow connector, available in a range of external diameters.

Part Number	External Diameter (mm)
PEE4	4
PEE6	6
PEE8	8
PEE10	10
PEE12	12



#### SWIVEL ELBOW

A connector for push-in fittings, available in a range of external diameters.

Dart
rait
Additional Laboratory

Number Connection (in)

External Diameter (mm): 4				
PSE401	1/8			
PSE402	1/4			
External Dia	ameter (mm): 6			
PSE601	1/8			
PSE602	1/4			
External Dia	ameter (mm): 8			
PSE801	1/8			
PSE802	1/4			
PSE803	3/8			
External Dia	External Diameter (mm): 10			
PSE1002	1/4			
PSE1003	3/8			
PSE1004	1/2			
External Diameter (mm): 12				
PSE1202	1/4			
PSE1203	PSE1203 3/8			
<b>PSE1204</b> 1/2				

Constructed from nickelplated brass 58 to protect against corrosion



#### **EQUAL TUBE TEE**

An intermediate 'T' connector, available in a range of external diameters.

#### Features

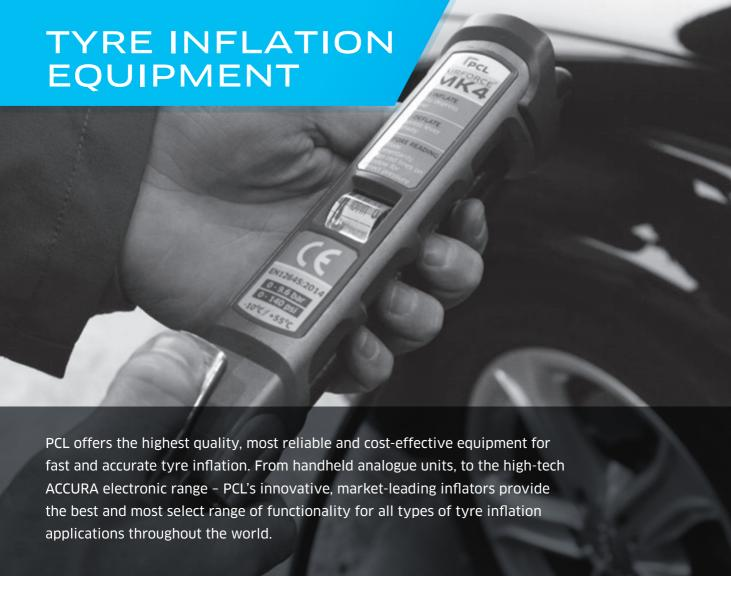
Part Number	External Diameter (mm)
PET4	4
PET6	6
PET8	8
PET10	10
PET12	12



#### **TUBE STEM REDUCER**

An intermediate tube to stem reducer, available in a variety of diameters.

Part Number	Stem Diameter (mm)	
External Dia	ameter (mm): 4	
PSR46	6	
PSR48	8	
External Diameter (mm): 6		
PSR68	8	
PSR610	10	
PSR612	12	
External Diameter (mm): 8		
PSR810	10	
PSR812	12	
External Diameter (mm): 10		
PSR1012	12	













**ACCURA D10 Tyre Inflator** 

Page

**Mechanical Units** 

**ACCURA QUBE Series II** Tyre Inflator

Page

shop Inflator Page

ACCURA D12 & D13 Tyre

**AIRFORCE® MK4 Tyre** Inflator

Page



**AIRFORCE® MK4 Truck** 

**Tyre Inflator** 

Page

AIRFORCE® MK4 High **Pressure Tyre Inflator** 

Page



**AIRFORCE® MK4 Aviation Tyre Inflator** 



Airlite eco Tyre Inflator

Page

**ACCURA® MK4 Digital Tyre Inflator** 

> 46 Page

49

51









**ACCURA 1 Tyre Inflator** 

47

49

Page

**DTI Tyre Inflator** 

Page

48

50



**ACCURA 5 High Pressure Tyre Inflators** 

Page



**ACCURA 5 Aviation Tyre** Inflator

47

50

Page



AirForce II Tyre Inflator

Page

**ATI Tyre Inflator** 

Page

**Economy Alloy Tyre** Inflator

Page

48

50

**Economy Blowgun Style** Tyre Inflator

Page



**Footpumps** 

Page



**Twin Hold-on Connectors** 

Page

**Twin Clip-on Connectors** 

51 Page



Single Clip-on Connectors Single Clip-on Connectors - Open end

52 Page



- Closed end

52 Page



**Swivel Clip-on Connectors** 

52 Page



**Euro Style Connectors** 

52 Page



Page

**Valve Connector** 

53



**Large Bore Connectors** 

Page 53



Other Specialist **Connectors** 

53

Page



**Thumb-lock Connector** 

Page 53



**Valve Core Retracting** Tool

Page 53

#### WHY IS TYRE INFLATION IMPORTANT?



- First and foremost, air carries the majority of the load
- The 'contact patch' of an inflated tyre is critical to maximise vehicle stability & ultimately road safety
- It is well documented by vehicle and tyre manufacturers that tyre inflation affects braking performance, tyre wear and fuel efficiencies
- Yet a shocking 35% of tyres are being driven at least 8psi/0.5bar below the vehicle manufacturer's recommendation

How does using high quality tyre inflation equipment affect safety and performance?

Equipment User	Vehicle Operator	
Operational Safety	Increased Safety	
Error risks minimised	Improved Fuel consumption	
Cost effective and trouble-free life	Decreased tyre wear	
Minimised operating costs	Improved waiting/service times	
High levels of flexibility	Reduce tyre related incidents and delays	

### **SHOULD I CHOOSE A FIXED OR MANUAL INFLATOR?**

There are two core types of inflator:

- Fixed where the operator pre-sets the pressure then the inflator recognises when the set level is reached.
- Manual where the operator determines both the required pressure and when the final pressure is reached.

#### **Fixed Inflators**

Fixed models are electronic in design, offering high levels of repeatable accuracy and a reduced risk of user error, and can be used in conjunction with cages. The pre-set function enables the operator to carry out other tasks during the inflation process, thereby increasing efficiency, uptime, and safety, whilst reducing the effort and fatigue associated with inflating large, high-pressure tyres from flat.

#### **Manual Inflators**

Non-pre-set/manual are handheld and include three key types of unit: Linear, dial and digital.

Handheld inflators are a cost-effective option where flexibility is required, for example when working in various locations in a workshop or outside, as they do not require mains power.

It may be that a combination of pre-set and non-pre-set inflators is the best choice to cost-effectively meet the varying demands of a workshop.

#### **FIXED TYRE INFLATOR**

#### WHAT TYPE OF FIXED INFLATOR DO I NEED?

#### Which features of a pre-set unit will work best for you?

PCL's comprehensive ACCURA portfolio includes the widest choice of fixed products available on the market, offering a solution for an extensive range of markets - from aviation, truck and car tyres to vessels such as footballs.

#### Should I opt for "better" or "best"?

- PCL's "better" range of fixed inflators is made from high performance engineering plastics, ideal for automotive applications.
- The more robust "best" units feature a die-cast aluminium design, bigger screen and enhanced electronics offering bespoke options, including a multi-hose model.

If space and cost savings are key then the "better", user-friendly ACCURA QUBE electronic pre-set unit offers superb value and fast, accurate tyre inflation, now with an additional 4-button pre-set option.



### **FIXED TYRE INFLATOR**

#### **ACCURA D10 TYRE INFLATOR**

This is the premium pre-set tyre inflator for forecourts, technology with user-friendly controls, the D10 allows the operator to pre-set the required pressure and get on with other tasks whilst the inflator does the rest, thereby increasing workshop efficiency. The D10 also reduces operational expenses and long-term equipment costs, whilst actively boosting safety which is of vital importance to modern regulations.



ALSO AVAILABLE » AIRCRAFT HIGH PRESSURE VERSION

# Hose Fittings

#### **Features**

- Auto-start inflation
- Audible and visual end of cycle signal
- Default to safe setting
- Bespoke variants available inc. dual screen
- Aluminium die-cast housing and strong quality image and branding
- Complies with EC Directive BS EN12645:2014





Number Description

D10	Wall mounted		
D20	Pedestal mounted		
D25 Pedestal mounted air & water			

- Accuracy: 0.01 bar / 0.1 psi / 2 kPa / 0.01 kgf/cm<sup>2</sup> (exceeds EC Directive BS EN12645:2014)
- Maximum inflation pressure: 10 bar / 145 psi / 999 kPa / 10 kgf/cm<sup>2</sup>
- Resolution: 0.1 bar / 1 psi/ 5 kPa / 0.1 kgf/cm<sup>2</sup>

#### **MECHANICAL UNITS**

An innovative range of mechanical tyre inflators reflects PCL's on-going design excellence and the enduring popularity of the mechanical unit. The WM/PM premium dial product, with its large, clear and robust dial for speed, safety and ease of use, makes it the product of choice for long life in tough environments.

#### **Features**

- Clear impact-resistant toughened glass dial cover
- Long trouble-free life and performance
- Complies with EC Directive BS EN12645:2014

Part Number	Description	Hose Type
WM1	Wall mounted	7.6 m Co-axial
WM2	Wall mounted	7.6 m Twin Twisted
WM3 Wall mounted		7.6 m Air Hose
PM1	Pedestal mounted	7.6 m Co-axial



- Accuracy: 0.01 bar / 0.1 psi / 2 kPa / 0.01 kgf/cm² (exceeds EC Directive BS EN12645:2014)
- Maximum inflation pressure: 10 bar / 145 psi / 999 kPa / 10 kgf/cm<sup>2</sup>
- Resolution: 0.1 bar / 1 psi/ 5 kPa / 0.1 kgf/cm<sup>2</sup>

#### **FIXED TYRE INFLATOR**

#### **ACCURA OUBE SERIES II TYRE INFLATOR**

#### **BEST SELLER**

PCL's new plug and play ACCURA QUBE Series II is built for simplicity and versatility to save time and money. Combining the latest electronics and touch button technology in a user-friendly, space-saving design, it provides fast, safe and accurate Air and N2 inflation.

The latest QUBE is even more robust and offers higher levels of speed and accuracy, with new "human-touch" recognition software added to the buttons. An additional 4 preset button module allows common pressures to be set quickly, speeding up straight-forward processes in workshops, garages and factories. All the customer needs to do is pre-set the required pressure, place the connector on the tyre, and let the inbuilt auto-start function do the rest.

#### **Features**

- Simple and easy to use with touch screen technology
- Plug and Play; Saves time and money in workshop operations
- New 4 button option increases savings in operations even further
- OPS and Nitrogen (N2) purge modes
- Individually tested and certificated to meet EC Accuracy BS EN12645:2014



Part



Number	Description		Connection
QUBE1	230v (UK style plug)	5 m / 16 ft	Euro clip-on
QUBE1/4P	230v (UK style plug) with 4 preset buttons	5 m / 16 ft	Euro clip-on
QUBE3	230v (Australian style plug)	5 m / 16 ft	Euro clip-on
QUBE4	120v (US style plug)	5 m / 16 ft	Euro clip-on
QUBE6	12v (No plug)	N/A	N/A
QUBE9	230v (EU style plug)	5 m / 16 ft	Euro clip-on

#### **ACCURA D12 & D13 TYRE SHOP INFLATOR**

PCL's premium ACCURA range includes the D12 and D13 tyre inflators. Featuring advanced, user-friendly design, touch screen and leading sensor technology, they incorporate tyre shop specific software with a default to last setting, over pressure mode and N2 purging.

The D12 provides increased cost savings for professional tyre applications - including commercial and retail tyre shops, mobile tyre fleets, automotive OEMs, garages, car dealers and transport depots - and enhanced safety, which is of vital importance in light of today's strict regulations. The D13 builds on the standard D12, with multi-tyre capabilities further reducing tyre inflation times by allowing the user to inflate up to 4 tyres at once.

#### **Features**

- Bead seat over pressure facility (OPS)
- Fast inflation times
- Nitrogen (N2) purge
- Auto-start inflation
- Bespoke capabilities to tailor to specialist requirements

Complies with BS EN

# 12645:2014

#### Part Number Description D12 Wall mounted D13 Wall mounted multi-hose variant

- Accuracy: 0.01 bar / 0.1 psi / 2 kPa / 0.01 kgf/cm² (exceeds EC Directive BS EN 12645:2014)
- Maximum inflation pressure: 10 bar / 145 psi / 999 kPa / 10 kgf/cm<sup>2</sup>
- Resolution: 0.1 bar / 1 psi/ 5 kPa / 0.1 kgf/cm<sup>2</sup>



#### **LINEAR HANDHELD INFLATORS**

### **HOW TO CHOOSE THE RIGHT HANDHELD INFLATOR**

Choosing the right style of handheld for your needs comes down to personal preference and PCL offers a range of performance options within each of the linear, dial and digital types.

#### Linear gauges

Highly robust, offering a good range of indoor and outdoor capabilities, linear gauges display a pressure reading on a horizontal scale, with the indicator position determined by the contraction of a carefully calibrated and sensitive spring delivered by the pressure in a tyre or other vessel. The life and accuracy of the gauge is dependent upon the spring's accuracy, as well as the valve mechanism, with PCL's market-leading AIRFORCE® MK4 being the number one in the world. The range now includes the entry level Airlite eco Tyre Inflator.

#### Dial gauges

Dial gauges provide a calibrated face with a needle which moves to point to the pressure level within the tyre being inflated. The needle movement can be controlled by mechanical methods such as Bourdon tube, bellow or diaphragm. The quality of the dial mechanism controls the quality, accuracy and life. PCL offers three product levels: "premium/best" fully EC-approved and tested for all environments including the most demanding and where accuracy is key; "better" for mid-range workshops; and "good" for where intensity is low and tight accuracy less important.

#### Digital gauges

Electronic inflators display a digital readout with pressure measured by an electronic pressure sensor which is both accurate and easy to read. PCL provides a solution for all working environments, ranging from the highly accurate ACCURA 1 with ceramic sensor to the flexible and environmentally tolerant ACCURA\* MK4.

Extended Warranty
now available on PCL's
premium MK4 range

Considerable investments have been made into the
world-leading MK4 range, reinforcing PCL's confidence in
the digital handheld ACCURA\* MK4 and linear AIRFORCE\*
MK4 products to the extent that the warranty has been
doubled from one to two years. This extension reflects the

Couplings & Adaptors

Hose

Hose Fittings

Fyre Inflation Equipment

Tyre Care

Nitrogen Equipment

Workshop

r Tools

Alf 1001 Accessories

MK4's longevity within the most demanding of tyre shop and garage environments, where it provides enhanced durability in intensive indoor and outdoor applications.

### **LINEAR HANDHELD INFLATORS**

#### AIRFORCE® MK4 TYRE INFLATOR





As the world's leading linear gauge, the AIRFORCE® MK4 takes performance to a new level, offering even greater ease of use with a 20% larger screen and clearer to read scale. Meanwhile PCL's leading high performance two-stage valve design ensures accuracy and longer life compared to competitors' single-stage mechanisms, where filters are used in an attempt to protect the product. This can result in over 50% reduction in product life, with filters slowing down inflation rates, wasting valuable technician time.

Tests show the AIRFORCE® MK4 can cover more than ten times as many cycles as its main contender, making it the product of choice for users who prefer a linear tool.

#### **Features**

- New viewing window Larger window gives 20% greater field of viewing
- Lighter weight Less work strain and easier for repetitive use
- Biomorphic Shape Ergonomic, easier to use and less prone to damage when dropped
- New valve mechanism Simplified 2 stage mechanism design gives longest life available and reduces fatigue in use
- Improved piston & seal design No internal corrosion, no sticking and no skewing of accuracy
- Accuracy standards Tested to over 400,000 cycles at 100% accuracy

Part Number	Hose Length	Tyre Valve Connection	Calibration
AFG4H03	0.53 m / 21 in	Twin hold-on	0-138 psi / 0-9.6 bar
AFG4H04	0.53 m / 21 in	Single clip-on	0-138 psi / 0-9.6 bar
AFG4H031	0.36 m / 14 in	Short stem twin hold-on	0-138 psi / 0-9.6 bar
AFG4H05	1.8 m / 6 ft	Twin clip-on	0-138 psi / 0-9.6 bar
AFG4H06	2.7 m / 9 ft	Twin clip-on	0-138 psi / 0-9.6 bar
AFG4H061	2.7 m / 9 ft	Single clip-on	0-138 psi / 0-9.6 bar



#### AIRFORCE® MK4 TRUCK TYRE INFLATOR

PCL has drawn on over 80 years of world-leading tyre inflation knowledge to create the new, heavy duty AIRFORCE® MK4 Truck Tyre Inflator. The AFG5 can inflate up to 174 psi (12 bar) and is robust, reliable and versatile with its aluminium die cast body and linear gauge.

The same key features of the AIRFORCE® MK4 plus:

#### **Features**

- Higher inflation pressures up to 174 psi (12 bar) to cope with commercial tyres of all types
- Accuracy Standards Tested to over 400,000 cycles at 100% accuracy

Number	Hose Length	Connection	Calibration
AFG5H36	3.6 m / 12 ft	Twin clip-on	0-174 psi / 0-12 bar



#### **LINEAR HANDHELD INFLATORS**

#### AIRFORCE® MK4 HIGH PRESSURE TYRE INFLATOR

PCL's High Pressure AIRFORCE® MK4 is designed for harsh, commercial environments, providing flexibility with pressures up to an impressive 300 psi (21 bar). Capable of withstanding extreme weather, it is ideally suited to transport, mining or industrial applications requiring high tyre inflation pressures.

The same key features of the AIRFORCE® MK4 plus:

#### **Features**

- Higher inflation pressures from 45 300 psi (3 21 bar) to cope with commercial tyres, industrial and aviation applications
- Accuracy Standards Tested to over 400,000 cycles at 100% accuracy

Part Number	Hose Length	Tyre Valve Connection	Calibration
AFG6H04	1.8 m / 6 ft	Single clip-on	45-300 psi / 3-21 bar
AFG6H041	1.8 m / 6 ft	Twin clip-on	45-300 psi / 3-21 bar



Accuracy complies to: EN12645:2014

#### **AIRFORCE® MK4 AVIATION TYRE INFLATOR**

The AIRFORCE® MK4 Aviation Tyre Inflator is capable of inflating up to an impressive 300 psi (21 bar) to suit tyres within the aeronautics industry. The latest version of PCL's aviation tyre inflator, used all over the world, now features all updates from the newly designed MK4, with increased visibility, improved valve mechanism and enhanced gauge design increasing life and accuracy in all environments for aviation.

The same key features of the AIRFORCE® MK4 plus:

#### **Features**

- Higher inflation pressures up to 300 psi (21 bar) to cope with aviation tyres of all types
- Robust and environmentally strong designed to cope with high intensity aviation applications

Part Number	Hose Length	Tyre Valve Connection	Calibration
AFG6A01	x2 2 m 4G1 hydraulic oil resistant armored hose	8v1 Screw-on and 12v1 Screw-on	45-300 psi / 3-21 bar

# PRESSURE UP TO » 300 PSI (21 BAR) - Resolution: 5 psi

- Maximum inlet pressure: 362 psi

#### **AIRLITE ECO TYRE INFLATOR**

Manufactured from nylon filled polymer, PCL's new Airlite eco Tyre Inflator handles the pressures without breaking the bank. It's customer led ergonomic design and the natural insulation of the polymer ensures user comfort. A must have, cost-effective addition to general trade or an auto enthusiast's tool kits.

#### **Features**

- Increased window size ensures clearer vision along with accuracy
- Textured thumb lever allows greater control and comfort when inflating or deflating

Part Number	Hose Length	Tyre Valve Connection	Calibration
LAG1H03	0.4 m	Twin hold-on	0-140 psi / 0-9.6 bar
LAG1H08	0.4 m	Euro clip-on	0-140 psi / 0-9.6 bar



ALSO AVAILABLE » For an EC Directive BS EN12645:2014 approved Linear Inflator with calibration certificate, please specify the premium AIRFORCE\* MK4

Coupling Adaptor

Hose

Hose Fittings

lyre Inflatior Equipment

Tyre Car

Nitrogen Equipment

Workshop

Air Tools

Air 1001 Accessories

### **DIGITAL HANDHELD INFLATORS**

### **ACCURA® MK4 DIGITAL TYRE INFLATOR**

#### **BEST SELLER**







The ACCURA® MK4 takes the concepts of the world-leading MK4 into the digital age with a unique combination of the lightness, accuracy and ease of use of a digital inflator and the robustness of the toughest analogue available. The ACCURA® MK4 offers both leading inflation and deflation rates and the highest levels of accuracy and flexibility, with high performance for both indoor and outdoor applications.

The large size LCD, backlit screen and selectable units of pressure reading make this the most versatile digital handheld product PCL has ever manufactured. The ACCURA® MK4 Tyre Inflator is available with a wide choice of tyre valve connectors and hose lengths to suit all tyre inflation applications.

Part Number	Hose Length	Tyre Valve Connection	Calibration
DAC403	0.53 m / 21 in	Twin hold-on	4-250 psi / 0.3-17.2 bar / 30-1723 kPa
DAC404	0.53 m / 21 in	Single clip-on	4-250 psi / 0.3-17.2 bar / 30-1723 kPa
DAC405	1.8 m / 6 ft	Twin clip-on	4-250 psi / 0.3-17.2 bar / 30-1723 kPa
DAC406	2.7 m / 9 ft	Twin clip-on	4-250 psi / 0.3-17.2 bar / 30-1723 kPa
DAC4061	2.7 m / 9 ft	Single clip-on	4-250 psi / 0.3-17.2 bar / 30-1723 kPa
DAC436	3.6 m / 12 ft	Twin clip-on	4-250 psi / 0.3-17.2 bar / 30-1723 kPa

Accuracy complies to: BS EN12645:2014

#### **Features**

- Slimline biomorphic body shape gives increased comfort for the user
- Higher pressure range for multiple applications 4 250 psi range (including trucks)
- Permanently backlit in use, auto off after 25 seconds no-use -Easy to read in dark workshops or at night
- Large screen and clear digits Easy and quick to read
- Individually tested and certified against national approved gauges
- Long battery life 400 hours of use Replaceable 2 X AAA batteries power unit (supplied)
- 3 units of calibration toggle as standard psi, bar & kPa

**ACCURA 1 TYRE INFLATOR** 

Widely accepted as the best product available for measuring and checking Tyre Pressure Monitoring Systems (TMPS), PCL's ACCURA 1 broke the mould for handheld units, merging ease of use and readability with rapid, safe and cost-effective tyre

This robust yet sophisticated unit combines leading software algorithms for trouble-free inflation and deflation. Its biomorphic handle and direct valve mechanism enable the operator to deliver excellent rates of inflation in comfort, which in turn provides customers with extended tyre life, increased fuel economy and improved safety for tyre shops, garages, car dealers and transport depots

**Premium** Digital Inflator

#### **Features**

- Reduced usage times driven by the simplicity of use and clear display
- Reduced cost of ownership long product life
- Guaranteed accuracy individually tested and certified
- Ceramic sensor for long life accuracy
- Modern, lightweight and shock resistant construction
- Over-pressure warning if pressure exceeds 12 bar / 174 psi / 1200 kPa
- Long battery life with low battery warning light

Part Number	Hose Length	Tyre Valve Connection	Calibration
DAC1A03	0.53 m / 21 in	Twin hold-on	0-174 psi
DAC1A06	2.7 m / 9 ft	Twin clip-on	0-174 psi
DAC1A08	1.8 m / 6 ft	Euro clip-on	0-174 psi
DAC1C03	0.53 m / 21 in	Twin hold-on	0-12 bar
DAC1C06	2.7 m / 9 ft	Twin clip-on	0-12 bar
DAC1C08	1.8 m / 6 ft	Euro clip-on	0-12 bar
DAC1D03	0.53 m / 21 in	Twin hold-on	0-12000 kPa
DAC1D08	1.8 m / 6 ft	Euro clip-on	0-12000 kPa

German approvals: PTB 8.08/06.04

#### **ACCURA 5 AVIATION TYRE INFLATOR**

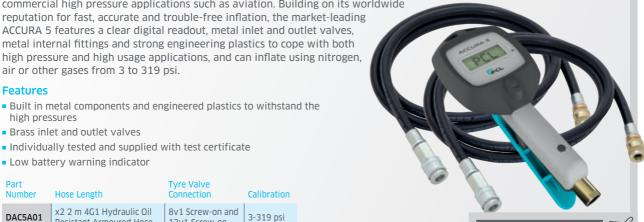
The ACCURA 5 is PCL's premium high pressure digital tyre inflator and its latest design for precise measurement in commercial high pressure applications such as aviation. Building on its worldwide reputation for fast, accurate and trouble-free inflation, the market-leading ACCURA 5 features a clear digital readout, metal inlet and outlet valves. metal internal fittings and strong engineering plastics to cope with both

air or other gases from 3 to 319 psi.

#### **Features**

- Built in metal components and engineered plastics to withstand the high pressures
- Brass inlet and outlet valves
- Individually tested and supplied with test certificate
- Low battery warning indicator

Tyre Valve Connection Number Hose Length Calibration 8v1 Screw-on and x2 2 m 4G1 Hydraulic Oil DAC5A01 3-319 psi Resistant Armoured Hose 12v1 Screw-on



RESSURE UP TO » 319 PSI

Hose Fittings

### **DIGITAL HANDHELD INFLATORS**



#### **DTI TYRE INFLATOR**

The DTI Tyre Inflator offers excellent value for money and is suitable for all kinds of tyre applications, with its ability to inflate up to 170psi making it ideal for professional workshops.

Simple to operate, the hand trigger inflate and thumboperated deflate button enable the user to inflate tyres quickly and accurately. For low visibility areas, a backlight furthers illuminates the LCD display, which incorporates a battery level indicator. The gauge itself features an auto power off function to preserve battery life. Each gauge is individually serialised and supplied with a calibration certificate traceable to international standards. The DTI is PCL's "better", mid-range alternative to the premium ACCURA 1 and makes entry level electronic inflation available to all.

#### **Features**

- Large, easy to read LCD display with backlight and auto nower off
- Reliable accuracy (+/- 1 psi up to 60 psi, then 2 psi up to 150 psi) with individual testing and certification
- psi, bar & kpa units of pressure selectable by button
- Easy and cost effective to use with low and simple maintenance
- Long battery life with battery level indicator

Part Number		Tyre Valve Connection	Calibration
DTI08	1.8 m	Euro clip-on	5-170 psi / 0.34-12 bar / 34-1200 kPa
DTI081	0.5 m	Euro clip-on	5-170 psi / 0.34-12 bar / 34-1200 kPa



## ACCURA 5 HIGH PRESSURE TYRE INFLATORS

The ACCURA 5 is PCL's premium high pressure digital tyre inflator and its latest design for precise measurement in commercial high pressure applications such as aviation. Building on its worldwide reputation for fast, accurate and trouble-free inflation, the market-leading ACCURA 5 features a clear digital readout, metal inlet and outlet valves, metal internal fittings and strong engineering plastics to cope with both high pressure and high usage applications, and can inflate using nitrogen, air or other gases from 3 to 319 psi.

#### **Features**

- Reduced cost of ownership long product life, high versatility - flexible usage
- Individually tested and supplied with test certificate
- Built in metal components and engineered plastics to withstand high pressure
- Brass inlet and outlet valves
- Long life battery with low battery warning indicator

Part Number	Hose Length	Tyre Valve Connection	Calibration
DAC5C04	1.8 m / 6 ft	Single clip-on	0.2-22 bar
DAC5A04	1.8 m / 6 ft	Single clip-on	3-319 psi

Accuracy complies to: EN12645:2014

#### AIRFORCE II TYRE INFLATOR

The AirForce II is PCL's premium dial handheld tyre inflator, and the latest in its line of high performance mechanical dial inflators. Meeting all the modern needs of an analogue gauge in a busy tyre shop, the sturdy and lightweight design has been further enhanced with a nylon body and a new metal inlet, making the unit as robust as any high performance dial gauge on the market today. Featuring a user-friendly dial display for fast, trouble-free tyre inflation, the AirForce II, with its high performance mechanical dial, boasts industry-standard EC Directive BS EN12645:2014 approvals the AirForce II to be well above accepted requirements, enabling operators to provide safe, cost-effective and accurate inflation.





Part Number	Hose Length	Tyre Valve Connection	Calibration
AFG1H03	0.53 m / 21 in	Twin hold-on	0-170 psi / 0-12 bar
AFG1H06	2.7 m / 9 ft	Twin clip-on	0-170 psi / 0-12 bar
AFG1H08	1.8 m / 6 ft	Euro clip-on	0-170 psi / 0-12 bar
AFG1C08	1.8 m / 6 ft	Euro clip-on	0-12 bar
AFG1D03	0.53 m / 21 in	Twin hold-on	0-1200 kPa
AFG1D08	1.8 m / 6 ft	Euro clip-on	0-1200 kPa

#### Features

- Reduced operating costs fast inflation and deflation rates
- Reduced cost of ownership long product life, high versatility - flexible usage
- Guaranteed accuracy Individually tested and supplied with calibration certificate
- Proven Bourdon Tube with beryllium copper construction for robustness and high shock resistance

Accuracy complies to: EC Directive BS EN12645:2014

#### ATI TYRE INFLATOR

PCL's latest mid-range mechanical tyre inflator, the ATI, is suitable for tyre shops, garages, car dealers and transport depots. Featuring a simple user-friendly dial display, the ATI enables operators to provide fast, safe, cost-effective and accurate tyre inflation which in turn allows tyre users to reap the rewards of extended tyre life, increased fuel economy and improved safety.

#### **Features**

- Modern, lighter weight design
- Direct valve design increasing inflation and deflation rates
- Individually tested and calibration certificate supplied

Part Number		Tyre Valve Connection	Calibration
ATIH08	1.8 m	Euro clip-on	0-170 psi / 0-12 bar
ATIH081	0.5 m	Euro clip-on	0-170 psi / 0-12 bar

ALSO AVAILABLE » For an EC Directive BS EN12645:2014 approved Mechanical Inflator, please specify the premium AirForce II



Adaptors

Hose

Hose Fittings

yre Inflation Equipment

## **DIAL HANDHELD INFLATORS**



#### **ECONOMY ALLOY TYRE INFLATOR**

This general purpose tyre inflator, with its durable, alloy body and rubber protected gauge, is ideal for lower volume and non-commercial applications. The ADTG4 Alloy Tyre Inflator features a Euro style valve connector, and comes complete with operating instructions.

#### **Features**

- Simple and easy to use
- Ideal for general low volume tyre inflation

Hose Tyre Valve

Number	Length	Connection	Calibration
ADTG4	0.85 m	Euro clip-on	10-210 psi / 0.7-15 bar



#### **ECONOMY BLOWGUN STYLE TYRE INFLATOR**

PCL's Blowgun Style Tyre Inflator is a general purpose tyre inflator with an all alloy body and rubber protected gauge. The LTG01 Blowgun's durable alloy body and Euro style valve connector is most suited to lower volume and noncommercial applications.

#### **Features**

- Simple and easy to use
- Ideal for general low volume tyre inflation

Number	Length	Connection	Calibration
LTG01	0.4 m	Euro clip-on	0-174 psi / 0-12 bar

### **FOOTPUMPS**

#### **FOOTPUMPS**

PCL's Footpumps are gauge-calibrated models with an easy to read dial. The all steel construction provides extra strength, and the barrel is pressure-sealed to prevent leakage. Supplied with adaptors for airbeds, cycle valves and footballs, the footpump has a sturdy, anti-slip pedal.

#### **Features**

- Steel construction for added strength
- Barrel pressure sealed to prevent leakage

Part	
Numl	o

Number	Barrel	Calibration
FP4H02/3	Single	0-100 psi / 0-7 bar
FP7H02/3	Double	0-100 psi / 0-7 bar



#### **TYRE VALVE CONNECTORS**

#### **TYPES OF TYRE VALVE CONNECTORS**

It is important when purchasing connectors to specify whether a closed or open-end type is required.

An **open-end connector** has black handles and a pin which unseats the tyre's valve. This is the most commonly used type of connector and is suitable for PCL's MK4 Tyre Inflator, wall and portable gauges.

A **closed end connector** features red handles and is employed when air is supplied directly from a main air line (i.e. compressor or air receiver). A non-return valve unseats on connection to the tyre's valve, allowing air to flow into the tyre.



#### TWIN HOLD-ON CONNECTORS

**BEST SELLER** 

PCL's connectors have an excellent reputation for durability, accuracy and superb sealing qualities, setting the standard for hold-ons. Using only the best components, with appropriate tests in place to evidence high quality and performance, PCL offers the full range to meet the needs of the modern tyre shop and workshop, from the standard twin hold-on to the short stem and angled stem.

#### **Features**

- Suitable for inflation of twin tyres
- Choice of stem length
- Colour coded handles black for open end and red for closed end

Part Number	Description	Valve Style	Inlet Size
CO1A03	Long stem	Open end	Rp 1/4
CO1B03	Long stem	Closed end	Rp 1/4
C05A03	Short stem	Open end	Rp 1/4
CO5B03	Short stem	Closed end	Rp 1/4
CO15A01	Angled stem	Open end	6.35 mm (1/4 in)



#### TWIN CLIP-ON CONNECTORS

PCL's Twin Clip-on Connector is suitable for the inflation of twin tyres, and allows the tyre operator flexibility of use for workshop applications. Clipping itself to the tyre valve for additional safety, this connector is designed for performance in intensive environments, and is available in both open and closed valve styles.

#### Features

- Clips onto tyre valve to allow operator to work away from tyre
- Colour coded handles black for open end and red for closed end
- Suitable for inflation of twin tyres
- Suitable for use in tyre shops

Part Number	Valve Style	Inlet Size
CO3A03	Open end	Rp 1/4
CO3B03	Closed end	Rp 1/4



Couplings 8 Adaptors

Hose

Hose Fittings

yre Inflation Equipment

Tyre Care

Nitrogen

Workshop Equipment

Air Tools

Air 1001 Accessories

#### **TYRE VALVE CONNECTORS**

### **SINGLE CLIP-ON CONNECTORS**



PCL's new, improved Single Clip-on Connector has been designed to bring the connector range into the 21st century. Extensive in-house and external testing has shown the enhanced product to be as robust and reliable as ever. Manufactured using the finest zinc alloy, aluminium and brass, the Single Clip-on Connector boasts a vice like grip, and is easily operated with a simple but effective thumb push button which quickly releases the tyre valve, saving time and resources.

The advanced range includes standard, straight connectors, and also 90-degree connectors for those difficult to reach valves - such as those on today's bigger, more intricately designed alloy/steel wheels which are difficult to reach by hand. Available with both hose tail fitting and female threaded versions.



Once

the PCL Air

- Does not bleed air once the PCL Air Connector is on, it stays on!
- Simple but effective thumb push button quickly releases the tyre valve, reducing non-value added time
- Simply turn clockwise to achieve even more grip
- Highly reliable has undergone extensive in house and external testing
- Suitable for use in garages, workshops and tyre shops

Part Number	Tyre Valve Connection	Thread Type
CH2K01	Straight single clip-on connector	For 7.9mm / 5/16" bore hose
CH2H01	Straight single clip-on connector	For 6.35mm/ 1/4" bore hose
CH2A01	Straight single clip-on connector	Rp 1/4 Inlet
CH4A01	Angled single clip-on connector	Rp 1/4 Inlet

#### **SINGLE CLIP-ON CONNECTORS - CLOSED END**

After 40 years of service, PCL's closed end Single Clip-on Tyre Valve Connectors are still a popular choice in tyreshops.

#### **Features**

- Clips onto tyre valve allowing operator to work away from tyre
- Suitable for use in tyre shops

Number	Connection	Thread Type
CO2F03	Single clip-on	4.75 mm / 3/16 in
CO2J03	Single clip-on	6.35 mm / 1/4 in



Now available with an ergonomic handle, these Swivel Clip-on Connectors are easy to operate and feature a vice-like grip.

Part Number	Tyre Valve Connection	Thread Type
CH3A01	Twin swivel clip-on connector	Rp 1/4
CH3A02	Single swivel clip-on connector	Rp 1/4

## **EURO STYLE CONNECTORS**

PCL's Euro style connectors are built to meet the rigours and requirements of the modern tyre shop, providing excellent life and reducing leaks.



#### **Features**

- Clips onto tyre valve to allow operator to work away from tyre
- Suitable for use in tyre shops

Part Number	Tyre Valve Connection	Valve Style	Inlet Size
CO8E72	Euro style clip-on	Open end	4.75 mm / 3/16 in
CO8H72	Euro style clip-on	Open end	6.35 mm / 1/4 in
CO8T73	Euro style clip-on	Open end	Rp 1/4
CO8U73	Euro style clip-on	Closed end	Rp 1/4

### **TYRE VALVE CONNECTORS**



#### LARGE BORE CONNECTORS

PCL's Large Bore Clip-on Connectors, also known as EM connectors, are designed for tyres with large bore valves such as Earthmover tyres, and are available in both closed and open end valve styles.

Part Number	Tyre Valve Connection	Valve Style	Inlet Size
C07Q02	12v1 clip-on	Closed end	Rc 1/4 female
C07P02	12v1 clip-on	Open end	Rc 1/4 female
CO10H03	12v1 screw-on	Open end	6.35 mm / 1/4 in
CO10P03	12v1 screw-on	Open end	Rp 1/4
CO11A03	12v1 in-line hold-on	Open end	Rp 1/4
CO13A71	Euro style 12v1 clip-on	Open end	6.35 mm / 1/4 in



Part Number	Tyre Valve Connection	Valve Style	Inlet Size
CO9H03	8v1 screw-on	Open end	6.35 mm / 1/4 in
CO9P03	8v1 screw-on	Open end	Rp 1/4
CO12A03	8v1 in-line hold-on	Open end	Rp 1/4

connector - the CO12.

# TPMS FRIENDLY FLEXI TYRE VALVE CONNECTOR

PCL's premium TPMS friendly FLEXI Tyre Valve Connector prevents damage and breakages to delicate TPMS valve stems where pressure causes them to snap, for example when using retractable air hose reels at petrol filling stations.

#### Features

- Prevents connector being used as a lever on direct TPMS valve stems which causes breakages
- Allows easy reach to Motorcycle tyre valves with large brake discs
- Retro-fits to existing petrol filling station air towers and other tyre inflation locations where reels may cause issue
- 8" length allows for greater hose flexibility

Part Number	Tyre Valve Connection	Valve Style	Inlet Size
CO20A01	Twin hold-on	Open end	Rp 1/4
CO21A01	In-line hold-on	Open end	Rp 1/4

#### **THUMB-LOCK CONNECTOR**

PCL's original Thumb Lock Tyre Valve Connector is a simple and effective way to establish a good sealing grip on a Schrader car or bicycle tyre valve, and has become a blueprint for competitors.

#### Features

Ideal for use with PCL footpumps and other thumb lock applications

Part Number	Tyre Valve Connection	Valve Style	Inlet Size
FPA02	Thumb-lock	Open end	4.75 mm / 3/16 in

### **TYRE VALVE TOOLS**

#### **VALVE CORE RETRACTING TOOL**

PCL's 2-in-1 Valve Core Retracting Tool is designed for the safe installation and removal of tyre valve cores during the inflation of commercial vehicle tyres. This handy clip-on tyre valve connector vastly reduces inflation / deflation time and eliminates the risk of serious injuries from "flying" valve cores.

#### **Features**

 Clear body allows operator to see when valve core is fully retracted

ction
tyle clip-on
n

Couplings Adaptors

Hose

Hose Fittings

Tyre Inflation

Tyre Care

Nitrogen

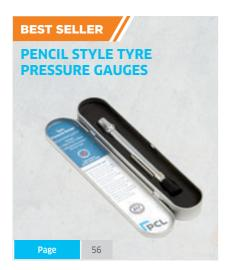
Workshop

ir Tools

Accessories



Carrying out regular tyre checks is an essential part of taking care of your car. Not only is it vital for increasing safety but it can also save you money through reduced petrol consumption and lower emissions. That's why PCL offers a comprehensive range of high-quality tyre care tools which allow you to check your tyres anytime and anywhere. This handy selection covers all glove box essentials, including traditional pencil style tyre pressure gauges, DVSA-approved tyre tread depth gauges, and digital tyre pressure and tread depth gauges.









Pencil Style Tyre Pressure Gauges

Page 5



Pencil Style Service Tyre Pressure Gauges

Page



Universal Service Gauges

Page 57



Twin Head Tyre Gauge

Page 51



Dial "TyreCheck" Pressure Gauge

Page 58



Digital Tyre Pressure Gauge

Page 58



Digital Tyre Pressure Gauge Kit

Page 59



Tyre Tread Depth Gauge

Page 60



Digital Tyre Tread
Depth Gauge

Page 60



Tyre Safety Pack

Page

61



Digital Tyre Pressure & Tread Depth Gauge

Page 61



Tyre Valve Removal Tool

Page 62



**Calibration Test Unit** 

62

Page



**Master Pressure Gauge** 

Page 62

#### PENCIL STYLE TYRE PRESSURE GAUGES

**BEST SELLER** 

This pocket-sized pencil-style tyre pressure gauge provides the convenience and confidence that it won't let you down. Unlike digital gauges, the traditional analogue gauge doesn't require batteries, so can be used at any time, in any conditions. It also incorporates a self-adjusting friction device which enables the pressure to be accurately read when the tyre pressure gauge is removed from the tyre valve, and a positive sealing washer to ensure reliability.

For additional convenience, the gauge is available with either an angled head, designed to fit on to the valve at 90°, or an in-line head for when direct access to the tyre valve is required.

#### Features

- Includes integral pocket clip and removable protective cap
- Complies with BS EN12645:2014
- Calibration: 6-50 psi / 0.5-3.4 bar
- Resolution: 1 psi / 0.1 bar
- Accuracy: +/- 2 psi

Available
with angled
head which is
designed to fit onto
the valve at 90°, or an
in-line head perfect for
when direct access to
the tyre valve is
required.




TPG1H07



Part Number	Head Type	Packaging
TPG1H07	Angled	Blister packed
TPG1H17	Angled	Storage Tin
TPG20H07	In-line	Blister packed
TPG20H17	In-line	Storage Tin

## CHECKING TYRE PRESSURE - WHY IT MATTERS AND HOW TO DO IT



Keeping your tyres correctly inflated is vital for safety and can also help ensure an even wear rate, leading to longer tyre life and reduced petrol consumption. Checking tyre pressure doesn't take long, all you need is an accurate gauge and a few minutes each month and before long journeys.

- 1. Tyres must be cool to take accurate readings, so allow around three hours to cool.
- Check the manufacturer's recommended tyre inflation levels. You will find this information in the form of a chart in the owner's manual or on the driver side door frame. This will show the correct tyre pressure, marked in PSI and BAR.
- 3. Unscrew the dust caps on your tyres. Make sure to keep them somewhere safe!
- 4. Press the gauge on to one of the valves. You'll hear a little hiss of air.
- 5. Check the measurement on the scale and compare to the recommended levels on the chart. If the air pressure reading is below the recommended setting for your vehicle, add more air until you have reached the correct pressure. If your tyres are overinflated, simply remove the amount of air needed for your tyres to reach the recommended pressure.
- 6. Remove the gauge from the valve quickly to stop air escaping and screw the dust cap back on.
- 7. Repeat this process for every tyre (including your spare, if you have one!).

#### PENCIL STYLE SERVICE TYRE PRESSURE GAUGES

TPG3H07

PCL's service gauges feature a greater calibration range, making them the perfect fit for commercial vehicles. A self-adjusting friction device enables the pressure to be accurately read when the tyre pressure gauge is removed from the tyre valve, whilst a positive sealing washer ensures reliability. Gauges come with an integral pocket clip, and are available with an angled head designed to attach to the valve at 90°, or a twin head for ease of use on vehicles with twin wheels.

**Features** 

Includes integral pocket clip and removable protective cap

Complies with BS EN12645:2014

Calibration: 10-120 psi / 0.8-8.2 bar

Resolution: 2 psi / 0.2 bar

Accuracy: +/- 2 psi



PRESSURE UP TO » 120 PSI (8.2 BAR) 🗐 🤜

Part Number	Head Type	Packaging
TPG3H07	Angled	Blister packed
TPG4H07	Twin	Blister packed
TPG4H17	Twin	Storage Tin

# UNIVERSAL SERVICE GAUGES

PCL's high quality "Made in Sheffield" gauge is suitable for cars and commercial vehicles and is favoured by professional mechanics. Engineered for hard usage over a long period, its high quality mechanism is protected by an extra-large filter. Available with a hard-wearing black vulcanite handle to withstand prolonged use, this durable tool provides accuracy of +/-2 psi.

#### **Features**

- Engineered for hard usage over a long period
- Extra large filter to protect the quality mechanism
- Also available with a black vulcanite handle to withstand continual hard usuage
- Calibration: 10-160 psi / 0.8-11 bar
- Resolution: 2 psi / 0.2 bar
- Accuracy: +/- 2 psi

Part Number	Description	Head Type
TPG57H03	Chrome plated tubing with lanyard ring	Twin
TPG60H03	Heavy duty black vulcanite handle	Twin

# PRESSURE UP TO » 300 PSI (20 BAR) TWIN HEAD TYRE GAUGE

This high quality "Made in Sheffield" twin-head tyre gauge is 100% individually tested and supplied with a calibration certificate. Suitable for use with standard (8v1) and large bore (12v1) tyre inflators within the aviation industry, this sturdy gauge is designed for continual heavy use and is available with a hard-wearing black vulcanite handle.

- Black vulcanite handle to withstand continual hard usuage
- Suitable for use with standard (8v1) and large bore (12v1) tyre inflators
- Supplied with calibration certificate
- Calibration: 50-300 psi / 4-20 bar
- Resolution: 5 psi / 0.2 bar
- Accuracy: +/- 5 psi

Part

**Head Type** 

TPG54H03 Twin

Also available » RPR1H02 - Reconditioning and recailbration service (including a certificate of conformity)





### **DIAL "TYRECHECK" PRESSURE GAUGE**

Designed for simplicity and convenience of use, the dialtype "TyreCheck" pressure gauge is the professional's choice of dial pressure gauge for fast, clear and accurate readings. Ideal for use in busy workshops, the robust dial gauge features an impact-absorbing rubber outer casing which protects against minor damage providing a longer life expectancy.

DEAL FOR » BUSY WORKSHOPS

#### **Features**

- Accurate and easy to read dial gauge
- Impact absorbing rubber outer casing
- Calibration: 0-170 psi / 0-12 bar
- Resolution: 2 psi / 0.1 bar

Part			
Part			

Number	Dial Diameter (mm)	Tyre Valve Connector
DPG1H03	63	Twin hold-on
DPG1H08	63	Twin clip-on
DPG3H03	80	Twin hold-on
DPG3H08	80	Twin clip-on

## **DIGITAL TYRE PRESSURE GAUGE**

The DTPG8 Digital Tyre Pressure Gauge, provides flexibility along with time and cost-savings. With a 30 second auto power off and large backlit screen for easy reading in dark or low light areas, its swivel head allows easy access to the tyre valve. Designed for simplicity of use, simply press the 'ON' button and the gauge is ready to use, with tyre pressures displayed in a choice of four pressure measurements.

#### Features

- 4 measurement options psi, bar, kPa, kg/cm<sup>2</sup>
- Clear large backlit display with auto power off
- x2 AAA / LR03 batteries supplied
- Supplied with calibration certificate

Part Number	Tyre Valve Connector	Calibration	Resolution	Accuracy
DTPG8		0-174 psi / 0-12 bar / 0-1200 kPa / 0-12 kg/cm2		+/- 1 %





#### **DIGITAL TYRE PRESSURE GAUGE KIT**

This high pressure digital kit takes PCL's market-leading digital tyre inflation to the next level, building on its worldwide reputation for fast, accurate and trouble-free inflation. Ideal for high pressure applications such as aviation, the gauge features metal inlet and outlet valves, metal internal fittings and strong engineering plastics to cope with both the high pressure and the high usage environments seen in line and base maintenance activities.



#### **Features**

- Allows pressure to be measured and stored for easy reading
- Includes 2 connector types; 8v1 hold on and 12v1 single in-line hold, interchangeable
- Contained within a sturdy plastic box
- DAC54 is suitable for high pressure environments such as Aviation
- Brass outlet valve with safety blow off valve
- Proprietary software increasing accuracy, fine metering and eliminating the chance of false readings

Part Number	Description	Hose	Tyre Valve Connector	Calibration	Resolution
DAC51A	Full kit with case	0.3 m PVC hose	8v1 twin hold-on and 12v1 in-line	1-174 psi	0.2 psi
DAC51C	Full kit with case	0.3 m PVC hose	8v1 twin hold-on and 12v1 in-line	0.1-12 bar	0.01 bar
DAC54A	Full kit with case and spare battery	0.5m 4G1 hose	8v1 twin hold-on and 12v1 in-line	3-319 psi	1 psi
DAC54C	Full kit with case and spare battery	0.5m 4G1 hose	8v1 twin hold-on and 12v1 in-line	0.2-22 bar	0.1 bar

Other configurations available



Couplings & Adaptors

HOS

Hose Fittings

Tyre Inflation Equipment

Tyre Car

Nitrogen Equipment

Workshop Equipment

AIL 100IS

Accessories

## **TYRE TREAD DEPTH GAUGES**

#### **TYRE TREAD DEPTH GAUGE**

PCL's "Made in Sheffield" Tyre Tread Depth Gauge is manufactured to stringent quality standards and is DVSA (previously VOSA) MOT centre approved. Easy to read, it provides accurate measurement of tread 1-26mm and features a 1.6mm illegal tyre tread depth mark, allowing the operator to quickly check whether the tyre tread is below legal limits and needs to be replaced.

#### **Features**


- Accurate measurement of tread 1-26 mm in 1 mm increments
- 1.6mm illegal tyre tread depth mark
- Department of Transport accepted for MOT testing
- Handy pocket clip

 Part Number
 Calibration
 Resolution
 Accuracy

 TDG16C01
 0-25 mm / 0-1 in
 0.001 mm / 0.0005 in / 1/64 in
 0.2 mm



#### TYRE TREAD DEPTH



# Why is measuring tyre tread depth important?

If tyre tread depth wears below 3mm, ability to grip the road is reduced and stopping distances increase dramatically, therefore checking the measurements at least once a month and before long journeys is vital. Driving with worn tyres is a serious safety risk and can be costly too. In the UK if your tyre is below the 1.6 mm legal limit, you could get a £2,500 fine plus three points on your licence, per tyre.

#### How to measure your tyre tread depth with a gauge

You can carry out a visual check of the tread wear indicators to assess the levels of your tread depth. These indicators are small raised areas at the bottom of the grooves on your tyres. If the surface of the tread rubber is level with these raised areas, the tyre tread depth is approaching the legal limit and you should have your tyres checked and replaced.

However, using a tyre tread depth gauge will provide a more accurate measurement and is simple to do.

- 1. Extend the measuring probe on the tread depth gauge as far as it will go.
- Place the probe into the tread groove, making sure not to place it on the tread wear indicators or any raised surfaces of the tread design. Push down on the gauge's base.
- Check the measurement is above 1.6mm. If you are using an analogue gauge this will be shown on a scale. If it's digital the reading will be displayed on a screen.
- Measurements must be taken around the whole circumference of the tyre and across the central three-quarters of the width of the tyre.
- 5. Repeat the process on every tyre.



#### **DIGITAL TYRE TREAD DEPTH GAUGE**

This Tyre Tread Depth Gauge is designed to be straight-forward and simple to use. The battery-operated measurement device features a large, easy-to-read LCD display with three different read settings, and a Zero setting in any position allowing easy zero reset. Made from lightweight, extra-strong carbon fibre composite, the strong and robust housing material ensures a longer life expectancy.

#### **Features**

- Made from extra strong carbon fibre composite
- Metric, decimal inch and fraction inch (1/64 in) toggle
- Large LCD display
- x1 SR44 1.5 v battery supplied
- Zero setting in any position

Part Number	Calibration	Resolution	Accuracy
DTDG1D04	0-25 mm / 0-1 in	0.01 mm / 0.0005 in / 1/64 in	0.2 mm

#### **DIGITAL TYRE PRESSURE & TREAD DEPTH GAUGE**

**BEST SELLER** 



features a large backlit screen with stylish blue light and 90 second auto power off - making it ideal for easy reading at night and in dark workshops or low light areas. Designed for ease of use, the display will flash to indicate an illegal tyre tread depth warning below 1.6 mm, allowing the operator to quickly check whether the tyres need to be replaced.

> Awarded **BEST BUY** 2020 by Auto **Express**



#### **Features**

Part

- Illegal tyre tread depth warning display will flash if the reading is 1.6 mm or less
- Large backlit screen and blue light ideal for use at night or dark workshops
- Auto power off
- x1 CR2032 3 v battery supplied

Number Calibration Resolution Accuracy 2-100 psi / 0.15-7 bar & | 0.1 psi / 0.01 bar / 1 kPa DTPG7 15-700 kPa & 0-15 mm & 0.01 mm / 0.001 in

+/- 1.5% & +/- 0.2 mm

#### **TYRE SAFETY PACK**

PCL's handy Tyre Safety Pack comprises a pencil-style tyre pressure gauge and a tyre tread depth gauge stored in a durable and reusable foam-packed metal case. The traditional but accurate tyre pressure gauge is available with either an angled or in-line head, and the "Made in Sheffield" tyre tread depth gauge is DVSA-approved for MOT testing with a 1.6mm mark.

#### **Features**

- A positive sealing washer ensures reliability
- Self-adjusting friction device
- DVSA approved for MOT testing
- Accurate measurement of tread 1-26 mm
- 1.6 mm illegal tyre tread depth mark

Part Number	Kit Contents		
TSP1T15	TPG1 & TDG16C01		
TSP20T15	TPG20 & TDG16C01		



Hose Fittings

## **TEST EQUIPMENT**

#### **CALIBRATION TEST UNIT**

Lightweight and portable, PCL's TE3 Calibration Test Unit is used to check the calibration of all types of tyre inflation equipment, and is supplied with a calibration certificate. The rechargeable TE3 unit is housed in a robust and durable protective case to prevent damage, whilst the 21mm backlit LCD provides clearer and more concise readings than those of an analogue gauge.

#### **Features**

- 4 litre receiver manufactured in accordance with 2009/105/EC
- Supplied with calibration certificate
- Resettable zero point
- Battery powered with battery charger included
- Accuracy class: 1/4 of EN12645:2014

Part Number	Calibration	Resolution
TE3	0-12.2 bar / 0-1220 kPa / 0-176 psi	0.01 bar / 1 kPa / 0.1 psi





#### **MASTER PRESSURE GAUGE**

PCL's "Made in Sheffield" Master Pressure Gauge is highly regarded for its reliability and accuracy, and offers such longevity it is often handed down through generations. Designed for checking the accuracy of on-site gauges, the Master comes protected in a solid wooden box and is a firm favourite amongst tyre fitters, commercial fleet operators and the emergency services.

- Designed for checking the accuracy of on-site gauges
- Protected in a solid wooden box with moulded tray
- Supplied complete with calibration certificate
- Complies to: BS EN 12645:2014

Part Number	Calibration	Accuracy
TE60H01	10-160 psi / 0.8-11 bar	+/- 0.1 bar / 1 psi

### **TYRE TOOLS**

#### TYRE VALVE REMOVAL TOOL

The versatile 4-in-1 Tyre Valve Removal Tool is a hardwearing and valuable piece of workshop equipment. Manufactured in zinc-plated steel for longevity of life, this handy tool is capable of tackling four different valve-related tasks, including rethreading the external and internal part of the valve stem, removing the valve core, and extracting a damaged valve core.

#### **Features**

 Manufactured with case-hardened mild steel and a zinc-plated finish



TVT01

4-in-1 Tyre Valve Tool



Expertise in design and innovation has seen PCL establish itself as the brand to use in the most testing of tyre inflation and pneumatic applications.

As the worldwide market leader in equipment for tyre checking and inflation, PCL is a common sight in workshops and tyre shops, aircraft service centres and forecourts.

PCL offers the highest quality, most reliable and cost-effective equipment for fast and accurate tyre inflation, ranging from handheld analogue units, to the high-tech ACCURA electronic range - meeting user needs whatever the application or personal preference.

Explore our latest range of tyre inflation equipment.

See pages 38-53



PCL continues to set the pace with its nitrogen product range, which combines the latest in high performance digital technology with cost-effective delivery of N2.

Designed to cover all nitrogen inflation applications, from fast-fit tyre centres to off road vehicles and industrial gas requirements in very demanding environments, PCL's advanced equipment is user-friendly and reliable, providing the highest levels of accuracy.



#### **NITROGEN INFLATION EQUIPMENT**

#### Why Nitrogen?

Using nitrogen as an alternative to air provides enhanced handling, improved fuel efficiency, extended tyre life, and most importantly, increased safety for all car users.

#### Nitrogen has the ability to:

#### Reduce pressure loss

Nitrogen has a larger molecular structure than oxygen, so it migrates through the rubber tyre wall much more slowly, thereby reducing the speed of pressure loss.

#### Prevent unwanted pressure changes

Nitrogen is a dry gas which reduces energy build up inside the tyre on long journeys. This prevents unwanted pressure increases and uneven tyre wear.

#### Limit tyre and wheel rim wear

Nitrogen is a dry gas which means it doesn't oxidise (causing rust) or react with materials it comes into contact with, such as the inner tyre wall and inner wheel rim.

#### Decrease fire hazard

Fire needs oxygen. Removing and replacing it with completely inert nitrogen reduces the potential for tyre fires in hazardous environments

#### For the road user nitrogen inflation means:

#### Decreased fuel consumption

By reducing the migration of gas through a tyre it will stay inflated correctly for longer. This prevents extra rolling resistance on the engine and subsequent increase in fuel use.

#### Reduced tyre wear

Tyres that stay inflated to the correct pressure for longer will last for an extended period. If the correct amount of rubber is in contact with the road surface the tyre tread will wear at a much slower rate.



## How does nitrogen inflation benefit the tyre service provider?

#### Raises business profile

Offering nitrogen as a service provides customers with additional benefits, keeping your business competitive

#### Safety

Correct tyre inflation improves grip, maximises vehicle stability and ultimately road safety.

#### Increases customer retention

Offer free nitrogen top-ups for life once the customer has paid for a conversion and keep them coming back!

Hose Fittings

#### **NITROGEN GENERATORS**

#### **How do Nitrogen Generators work?**

The air we breathe contains 78% nitrogen, 21% oxygen and 1% other gases. Pure nitrogen has a number of properties which are beneficial to commercial applications. For example, its dry properties prevent oxidisation in the manufacturing process, whilst its inert properties remove the potential for fire in dangerous environments. This makes it a very useful gas for industry. Where tyre inflation is concerned, the large molecular structure of nitrogen slows down the rate of pressure loss in inflated rubber tyres.

PCL's nitrogen generators contain advanced filtration to remove oxygen and other unwanted gases from compressed air, delivering a high purity nitrogen mix. Our advanced portfolio of UK-manufactured products covers all requirements and flow rates, from battery-powered mobile systems for tyre inflation in workshops/tyre shops, to fixed systems for industrial and retail applications.


#### **WORKSHOP / TYRE SHOP UNITS**



### **NITROGEN GENERATORS**

#### **INDUSTRIAL UNITS**

PCL's fixed membrane units are the perfect solution for customers looking for a simple, cost-effective source of nitrogen generation. These systems can deliver up to 97% purity in a range of pressures and flow rates up to 40m<sup>3</sup>/h. Ideal for filling nitrogen storage vessels, creating inert environments in manufacturing processes, or for simply pressurising any vessel with nitrogen, PCL's comprehensive range provides an option for all requirements.



LSO AVAILABLE » BULK TURNKEY NITROGEN DELIVERY SYSTEMS, PLEASE CONTACT PCL

	Part Number	Max Flow rate @ 10 bar 95% Min feed air required	
١	N90SSGC1	3 m³/h (50 l/min)	5 cfm (141 l/min)
N90SSGC2		5 m³/h (83 l/min)	8 cfm (226 l/min)
١	N90SSGC3	10 m³/h (167 l/min)	16 cfm (452 l/min)
١	195SSGC4	20 m³/h (333 l/min)	32 cfm (904 l/min)
١	195SSGC5	30 m <sup>3</sup> /h (500 l/min)	48 cfm (1356 l/min)
١	195SSGC6	40 m³/h (666 l/min)	64 cfm (1808 l/min)

Flow rates up to 40m3/h

## **NITROGEN PURITY ANALYSER**

The PCL Nitrogen Analyser is easy and convenient to use, providing the actual nitrogen percentage in vessels or tyres. Most other systems on the market show the oxygen levels and require a manual calculation to work out the percentage of nitrogen purity.



- Compact and ergonomic design
- One button operation for simple use
- Auto power off battery saving system
- Error code and diagnostics

P	a	r	t	
				١

Number	Description		
N2A001	Nitrogen Analyser		
N2AS001	Replacement Sensor		

Hose Fittings

Tyre Inflation Equipment

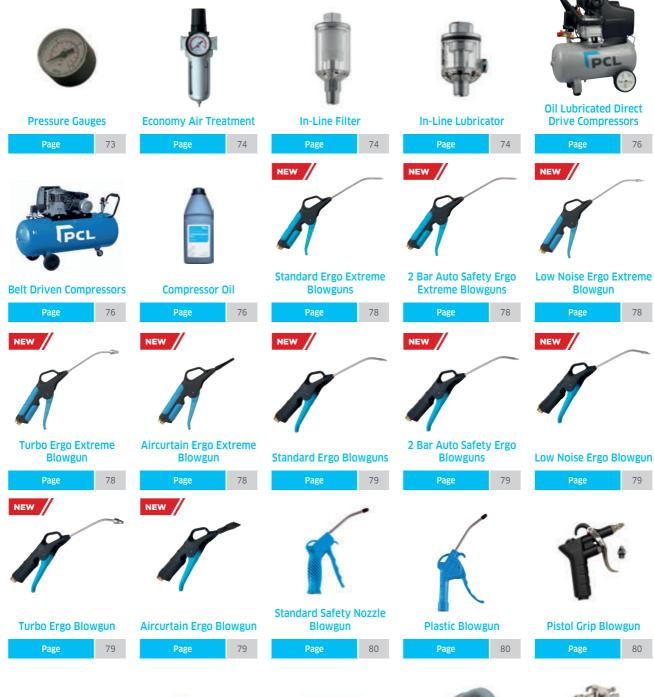
Tyre Care





This is a range of products no workshop should be without. PCL's comprehensive portfolio of equipment covers all needs, from the complete range of FRL air treatment to a wide variety of blowguns, and includes a selection of HVLP compliant spray guns suitable for most light and medium viscosity spray applications.







**Palm Blowguns** 

80 Page



**Economy Palm Blowgun** 80

Page



**Blowgun Nozzles** 

Page

81



80

AirVac Page



**HVLP Spray Guns** 

Page

81

## **WORKSHOP EQUIPMENT**



Hose

Hose Fittings

Tyre Inflation Equipment

Tyre Care

Nitrogen Equipment

Workshop Equipment

Air Tools





**Lite Spray Guns** 

Page





Cleaning (Paraffin) Gun

Page



Sandblasting Gun

Page



**Body Gun with Extension Probe** 

Page

82



**Underseal Gun** 

Page



Water Dispenser

Page

82



**Brake Bleeders** 

Page



82



Oil Extractor

83

85

86



**Bench Top Hose Reels** 

Page

84



**Workshop Pro Hose** Reels

84 Page



**Workshop Prestige Hose** Reels

Page

84



**Retracta Spring Rewind Hose Reels** 

Page

83



Hand Pump K 10 C

Page

PCP 250 Hand Pump for

**Chemicals** 

Page



Hand pump OK 9 B

85 Page



Page

**High-pressure Two** Handed Lever-type **Grease Gun** 

87



Hand rotary pump KP 01

Page

86



**Lever-operated Grease** 

87



Hand crank pump HK 07

Page

86





**Tankquick Eco** 

Page

87



**FMT 3 Flow Meter** 



#### **AIR TREATMENT**

#### Why use an air treatment unit?

Compressed air systems must be kept clean and dry to ensure continued reliability. Precise pressure control also keeps pneumatic systems operating efficiently. Unregulated, unfiltered, unlubricated air pressure can increase equipment wear, leading to reduced tool life and increased costs.

Filter, Regulator and Lubricators (FRLs) ensure each tool receives a clean, lubricated supply of compressed air at the ideal pressure for optimum performance. Units should be mounted as close to the tool as possible - preferably right where the tool hose connects to the system - and checked regularly.

#### How to choose the correct air treatment unit

#### Environment

The unit must be designed and constructed from appropriate material to withstand temperature and climate.

#### Lubrication

For frequently used tools like impact wrenches and ratchets, a lubricator is required and must always be fitted at the final stage downstream on the air supply after any filtration. In-line lubricators such as the INL6 can be connected on the tool or hose itself.

A fitted lubricator is not always needed, for example if only one air output is available. Also, some tools, including digital tyre inflators and spray equipment, require little or no lubrication, and mechanical inflators may only need monthly lubrication. Therefore, a frequent lubricator is not necessary and may cause lack of performance. Simply oil the relevant tools manually using general air tool oil.

#### Airflow and port size

FRL units must be properly sized to match the required air flow. Significant increases in flow rates can be achieved using larger ports, but changing port size within a system can affect the fine tuning to flow rate, which may be more convenient.

Always refer to the equipment manufacturer's recommendations and select an FRL with an air flow capacity greater than the tool's requirements.

#### Filtration level

When considering the level of filtration required, you must factor in the unit's micron rating. Most industrial equipment and tools like impact wrenches only need 10-micron filtration, whilst more-sensitive components and instruments typically demand 5-micron filtration. Food, beverage and pharmaceutical applications routinely demand even finer filtration. Ask the equipment manufacturer for exact filtration requirements.

Don't opt for a finer filter than necessary. Smaller micronrated filters have higher pressure drops across the filter, so opting for a 5-micron filter when a 40-micron unit is enough will increase energy consumption and equipment wear, leading to higher operating and maintenance costs.



For more helpful product advice, visit www.pclairtechnology.com/support

#### **EXPEL AIR TREATMENT**

# **EXPEL 30 POINT OF USE COMPRESSED AIR FILTER**

TESTED TO » ISO 12500 - Part 3 & 4 Standard



filter guarantees exceptional compressed air filter guarantees exceptional compressed air quality. Its unique patented design allows it to efficiently remove 99.999% of liquid, oil, water and removes other contaminants down to 1 micron when installed

The stainless-steel grade 304 unit can be easily dismantled for servicing and cleaning. The auto-drain supplied features a clear bowl for visibility of drain operation

Expel 30 is suitable for automotive workshop environments where high levels of condensate are frequently experienced.

#### **Features**

- Cleanable, reusable compressed air filter
- Removes 99.9999% all liquid water, oils, and filters particulates down to 1 micron
- No increase in pressure drop caused by contaminated filters
- Pressure indicator as standard
- Instantaneous recovery from pulsed flows or stop start
- Supplied with auto-drain



Part Number Port Size (in) Maximum Inlet Pressure Rate

Expel30 1/2 or 3/4 BSPT 15 bar / 217 psi 850 l/min / 30 cfm

#### **DROPOUT® AIR TREATMENT**

Dropout® offers an extremely high performance all-in-one solution. Its unique patent design allows the unit to efficiently remove liquid water, oil and other contaminants down to 1 micron at a wide range of flow rates without mains power or costly replacement filter elements.

Recommended for use where there is a high concentration of water in the air supply, Dropout\* units are frequently used in paint and refinish environments as an alternative to dryers, where moisture-free air is essential.

#### **Features**

- Guaranteed 99.9999% liquid (water & oil) and 99% solid particulate removal
- Particulate removal to 1 micron
- Low maintenance and cost of ownership
- No increase in pressure drop caused by blocked filters
- Instantaneous recovery from pulsed flows or stop start



#### **CONFORMS TO » ATEX MARK EX II 2G IIC T6 GB**

#### **DROPOUT® WATER SEPARATOR**

The unique, patent protected 3/4" Dropout\* Water Separator is sealed for life in aluminium housing. The unit comes complete with a wall bracket and drain valve for manual drainage.



# DROPOUT® WATER SEPARATOR WITH BUILT-IN AUTO-DRAIN

Exceptional compressed air quality is guaranteed with this 1/2" Compact Dropout® unit, which is used as an in-line point of use liquid water separator and contaminant remover.

The unique multi-stage compressed air filter features a built-in auto drain, and once fitted is maintenance free.



Part	Port Size	Maximum Inlet	Maximum Flow
Number	(in)	Pressure	Rate
PD0300PA	1/2 BSPT	16 bar / 232 psi	283 l/min / 11 cfm

# DROPOUT® WATER SEPARATOR - STAINLESS STEEL

The sealed for life Stainless Steel Grade 304 Dropout® Water Separator is available in a range of port sizes and flow rates. Comes complete with a wall bracket and drain valve for manual drainage.

Part Number	Port Size (in)	Maximum Inlet Pressure	Maximum Flow Rate	
PD060S	1/4 BSPT   15 bar / 217 psi   90 l/min / 3.2 cfm		90 I/min / 3.2 cfm	
PD0300S	PD0300S 1/2 BSPT 15 bar / 217 psi 450 l/min / 19		450 l/min / 15.9 cfm	
PD0600S	3/4 BSPT	15 bar / 217 psi	900 l/min / 31.8 cfm	
PD0900S	3/4 BSPT	15 bar / 217 psi	1350 l/min / 47.7 cfm	
PD01500S	1 BSPT	15 bar / 217 psi	2314 l/min / 81.7 cfm	
PD02000S	1 BSPT	15 bar / 217 psi	3085 l/min / 108.9 cfm	

#### **DROPOUT® AUTO-DRAIN**

The Dropout® Auto-drain is designed to remove all contaminants from the Dropout units automatically. Two 1/2" inlet connections enable flexible installation. It comes supplied with a metal blanking plug to block any unused port.

#### **Features**

- Drains all contaminants (liquid water & oil and solid particles)
- No mains power
- Automatic and manual drain options
- Easy to install
- Maintenance free

Part	Inlet	Outlet	Water Storage
Number	Connection (In)	Connection (In)	
PDOAD128	1/2 BSPT	1/8 in BSPT	350 cc

Our FRL range includes combination units with 1/4" and 1/2" inlet ports. Adding a PCL Air Treatment unit into an air line efficiently filters to 10 microns. Products feature polycarbonate bowls, allowing the user to easily monitor the element's condition and the collected liquid's level. The bowl is surrounded with protective metal as a safety measure to protect the user in case of excessive pressures, temperatures, or aggressive chemicals.

#### **Features**

- Selectable manual/semi-automatic drain
- Polycarbonate bowl
- Locking device

- 10 micron filter
- Complete with wall bracket and pressure gauge



# FILTER-REGULATOR & LUBRICATOR

PCL's FRL Units are designed to control output air pressure, eliminate moisture and contaminants from the air flow, and to lubricate tools during use.

Part Number	Port Size (in)	Adjustment	Maximum Inlet Pressure	Flow @ 6 bar	
ATCFRL6	1/4	0-10 bar / 145 psi	12 bar	1,800 l/min	
ATCFRL12	1/2	0-12 bar / 170 psi	16 bar	5,000 I/min	



# FILTER-REGULATOR PCL's Filter-Regulator units

PCL's Filter-Regulator units are designed to eliminate moisture and particulates from the air flow.

Part Number	Port Size (in) Adjustment		Maximum Inlet Pressure	Flow @ 6 bar	
ATC6	1/4	0-10 bar / 145 psi	12 bar	1,800 l/min	
ATC12	1/2	0-12 bar / 170 psi	16 bar	5,000 l/min	

#### **FILTER**

PCL's Filters are used to clean and dry compressed air.

Part Number	Port Size (in)	Capacity of drain bowl	Maximum Inlet Pressure	Flow @ 6 bar
ATF6	1/4	30 ml	12 bar	2,100 l/min
ATF12	1/2	50 ml	16 bar	6,000 I/min

## LUBRICATOR

PCL's Lubricator is fitted with adjustable lubrication output.

Part Number	Port Size (in)	Cup size	Maximum Inlet Pressure	Flow @ 6 bar
ATL6	1/4	40 ml	12 bar	2,200 l/min
ATL12	1/2	70 ml	16 bar	6,000 l/min

#### **REGULATOR**

PCL's Regulators are used to reduce compressed air pressure.

Part Number	Port Size (in)	Adjustment	Maximum Inlet Pressure	Flow @ 6 bar
ATR6	1/4	0-10 bar / 145 psi	12 bar	1,700 l/min
ATR12	1/2	0-12 bar / 170 psi	16 bar	6,000 l/min

#### **PRESSURE GAUGES**

These rear entry pressure gauges are calibrated in psi and bar for use with 1/4" and 1/2" Regulator units.

Part Number	Port Size	Calibration
ATG4	R 1/8	0-11 bar / 0-160 psi
ATG8	R 1/4	0-11 bar / 0-160 psi



TOSE

Hose Fittings

Tyre Inflation Equipment

Tyre Care

Nitrogen

Workshop Failinment

vir Tools

Air Tool



## **ECONOMY AIR TREATMENT**

#### **ECONOMY AIR TREATMENT**

For budget applications, PCL's Economy Air Treatment range of FRLs provides a ready constructed "connect and go" air treatment system which filters to 40 microns and has 1/2" port inlets.

#### Features

- Semi-automatic drain valve
- Polycarbonate bowls
- 40 micron filter

Part Number	Description	Port Size (in)	Adjustment	Maximum Inlet Pressure
AFR1	Filter-Regulator	1/2	0-10 bar / 0-150 psi	10 bar
AFRLC1	Filter-Regulator & Lubricator	1/2	0-10 bar / 0-150 psi,	10 bar



## **IN-LINE AIR TREATMENT**

#### **IN-LINE FILTER**

The In-line Filter is used in addition to existing air treatment in your system and provides any extra filtration for specific applications or tools.

#### **Features**

- Temperature range: -10°C to 50°C
- Transparent polycarbonate housing
- 10 micron filter

Part	ort		Maximum Inlet	Flow Rate @
Numl	Umber Port Size (in)		Pressure	6 bar
INF6		1/4	12 bar	2,100 I/min

## **IN-LINE LUBRICATOR**

The In-line Lubricator is used in addition to existing air treatment in your system and provides any extra filtration required for specific applications or tools.

#### **Features**

- Temperature range: -10°C to 50°C
- Transparent polycarbonate housing
- 10ml cup capacity

Part	Port Size (in)	Maximum Inlet	Flow Rate @
Number		Pressure	6 bar
INL6	1/4	12 bar	2,700 I/min

## **COMPRESSORS**

## COMPRESSOR TIPS



- Avoid using extension leads with an air compressor, the voltage drop can cause the motor to overheat which will eventually lead to the compressor motor burning out. We recommend using a longer air hose instead.
- If you do plan to run your air tool some distance away from the actual compressor, you must take into consideration that air flow lost through hoses and fittings will result in pressure drops. However, the more CFM the compressor produces, the better your tool will run, even with longer hoses and more fittings.
- Remember to oil your air compressor regularly so it performs correctly. (You do not need to do this with oil-less compressors).
- Compressors should be drained frequently to prevent water from reducing performance. They often fill with water due to moisture content in the air, therefore the compressor has a drain screw located at the lowest part of the receiver to release it.

## **COMPRESSORS**

## WHICH COMPRESSOR IS RIGHT FOR ME?

That depends on what you will be using it for and whether your application is occasional or professional continual use.

You should therefore begin by checking the CFM (Cubic Feet per Minute) to see what flow rate each compressor releases, as this relates to the suitability of the compressor to the type of job.

For example, if it's for a nail gun/impact wrench which will be used for short periods of time a lower CFM would be sufficient; whereas a tool to be used continuously, such as a paint sprayer or sander, would need a higher CFM.

Regardless of the required flow rate, always look for the best rated CFM output with the lowest dB (decibel) output at the lowest HP (Horse Power)



#### Does noise volume matter?

Compressors by nature are noisy. A piston compressor can emit up to 97dB, which could be uncomfortable for long periods of time. If high noise volumes are an issue there are lower rated compressors which typically start with a 60dB output. These are usually called "oil-less" or "silent" compressors.

#### CFM (FAD/Actually delivered) V CFM (Displacement)

These are the two common terms used to describe the Cubic Feet per Minute of a compressor. CFM (Displacement) relates to what the output from the machine's pump and receiver should be in theory. In practice, once the air begins its journey it will naturally slow down. This is then measured as CFM (FAD). This could be critical to the usage of a tool that is on the cusp of Displacement and FAD.

It is important to establish how much CFM your air compressor needs to produce in order to power all your air tools, so be sure to check the CFM in the catalogue or tool manufacturer's manual. If you plan to run more than one tool at the same time the CFM of each tool should be added together.

#### Consider the tank size

This is always a priority focus as smaller tanks are suitable for lighter applications and larger ones are required for heavier/industrial duties. Compressor tanks (receivers) can start as low as 6ltr and go up to

Our handy table below demonstrates how many seconds a tool will run with various size compressors. In general, if you will be using air tools that require continuous air, such as a sander, then you should consider an air compressor with a larger tank. If you're using a tool, for example a drill that operates in short bursts, 6 seconds may be enough, therefore a smaller compressor will suffice.

#### Belt driven or direct drive compressor

Direct drive compressors are more reliable, powerful, cost-effective and easier to maintain, but if you need to adjust the compressor's speed and power, then a belt driven compressor might be the better option

#### This table shows how many seconds a tool will run with various size compressors.

Part No.	Description	Stated CFM	241	50 I	100 I	150 I	200 I
APP203T	1/2" TURBO Impact Wrench	4.7	5	11	23	34	45
APP760	Palm Sander	2.5	10	21	42	64	85
APP405	10mm Air Drill	4.28	6	12	25	37	50
APT740	Tyre Buffer	3	8	18	35	53	71
SG01P	HVLP Suction Spray Gun	6	4	9	18	26	35

For more helpful product advice, visit www.pclairtechnology.com/support



**Hose Fittings** 

Tyre Care

Nitrogen Equipment

Air Tool Accessories

## **COMPRESSORS**

## **OIL LUBRICATED DIRECT DRIVE COMPRESSORS**

PCL's direct drive piston compressors offer great value and are a robust and reliable solution for both trade and DIY workshop applications. Featuring proven and reliable compressor pumps from 2HP to 2.5 HP, direct driven by a high quality electric motor, each model has automatic controls for ease of use and economical operation. Fitted with genuine PCL couplings.

#### **Features**

- Fitted with a genuine single stage 2 and 2.5 HP motors
- User friendly clear pressure gauges and oil level gauge
- Fitted with genuine couplings on the outlet
- flexibility



Part Number	Air Receiver	Air Flow	Motor	Noise		
CM2024D	24 litre	206 l/ min / 7.3 cfm,	2 HP / 1.5 kW / 2850 rpm	82 dBa		
CM2550D	50 litre	232 l/ min / 8.2 cfm	2.5 HP / 1.8 kW / 2850 rpm	89 dBa		
Also available with EU plug & XF-Euro couplings						
CM2024D/EU	24 litre	206 l/ min / 7.3 cfm,	2 HP / 1.5 kW / 2850 rpm	82 dBa		
CM2550D/EU	50 litre	232 l/ min / 8.2 cfm	2.5 HP / 1.8 kW / 2850 rpm	89 dBa		



#### **BELT DRIVEN COMPRESSORS**

Efficient, durable and reliable Belt Driven Compressors, ideal for professional and serious DIY users.

- Aluminium compressor pump and cast cylinder Simple push on/off button start
- Twin capacitors and a centrifugal switch aid trouble free start up on a 13amp supply
- Heavy-duty guards protect belt and flywheel that is diesel pump to aid cooling
- Slow speed, low temperature, low noise
- User friendly clear pressure gauges and oil level gauge

Part Number	Air Receiver	Voltage	Motor	Noise
CM3100B	100 litre	220 v / Single	3 HP / 2.2 kW / 1400 rpm	77 dBa
CM3100B/3	100 litre	400 v / 3 phase	3 HP / 2.2 kW / 1400 rpm	77 dBa
CM3150B	150 litre	220 v / Single	3 HP / 2.2 kW / 1400 rpm	77 dBa
CM3150B/3	150 litre	400 v / 3 phase	3 HP / 2.2 kW / 1400 rpm	77 dBa
CM3200B	200 litre	220 v / Single	3 HP / 2.2 kW / 1400 rpm	77 dBa
CM5200B/3	200 litre	400 v / 3 Phase	5.5 HP / 4 kW / 1400 rpm	77 dBa

## **COMPRESSOR OIL**

PCL's compressor oil (ISO 32) is suitable for rotary screw, vane and reciprocating compressors, including PCL's Direct Drive and Belt Driven models.

Part Number

Description

IS0321L 1 Litre ISO 32 Compressor Oil



## **BLOWGUNS**

## **HOW TO SELECT THE RIGHT BLOWGUN**

#### Should I choose plastic or metal?

This is down to personal preference.

PCL's latest range of blowguns, ERGO and ERGO EXTREME, is manufactured from highly durable Zytel Nylon, which provides heat and chemical resistance but is lighter in weight than metal products and feels warmer in the hand. Nozzles are usually metal, with internal components made from brass and stainless steel, adding to the increased durability and longevity.

PCL's entry level range is also manufactured from plastic. These blowguns do not have the same high levels of durability, however they do represent excellent value for money.

Where longer life is a priority over comfort, metal blowguns are a good option. PCL offers die-cast alloy products in two styles - pistol or palm both of which are compact and robust.



For more helpful product advice, visit www.pclairtechnology.com/support

#### Pressure required

This depends upon the maximum pressure relevant to your Health & Safety air supply and working practices. There is no specific UK legislation relating to this, however OSHA states that industrial safety air blowguns should be used for industrial applications.

#### Why use safety blowguns?

PCL's safety blowguns feature a cleverly designed safety valve that reduces the output of air to 2 bar and slowly releases air if there is a blockage, reducing the risk of injury. They are designed to ensure noise levels do not exceed 90dB, as continuous, repeated exposure to anything above that poses a significant risk of partial or permanent hearing loss.

#### Type of nozzle

PCL offers a range of nozzles from the standard conical nozzle to safety nozzles. For industrial applications, conical nozzles should only be used with a blowgun that has a tamperproof 2 bar valve.

Safety nozzles are available in two types - Aircurtain and Reduced Jetvelocity - and are selected according to the size and shape of the object the air stream is aimed at, as this will dictate whether you need a flat or concentrated pattern of air.

#### **SAFETY NOZZLES**



**Aircurtain Nozzles** (Flat)



(Concentrated)

## **BLOWGUN SAFETY TIPS**



It is a company's duty to ensure the health and safety of its employees, and this includes providing safe equipment that the user is trained to use and aware of associated risks and precautions.

Tips for using air blowguns safely:

- · Choose a safety blowgun with a safety valve
- For blowguns without a built-in safety mechanism, reduce pressure to 2 bar or 30 psi gauge pressure
- Always wear eye and ear protection
- Use a blowgun with noise levels below 90dB that meets OSHA standards
- Ensure the end of the blowgun is never blocked
- Never point a blowgun towards yourself or anyone else. Compressed air can enter the bloodstream by getting underneath the skin which can cause an embolism
- Do not use a blowgun as a vacuum or to clean clothing, particularly when clothing is worn

## **BLOWGUNS**

## INTRODUCING PCL'S NEW ERGO EXTREME BLOWGUN RANGE

Design-engineered in the UK, with comfort and style in mind, this premium range of blowguns has the PCL DNA running right through it, from handle to tip. This sturdy product, made from durable Zytel Nylon, looks and feels good in the hand, and features a flexible, rubber grip for additional cushioning and increased strength. A newly designed air release valve is built into the body to enable the trigger/air flow to be feathered. Available in 7 options including 2 bar regulated blowguns and safety nozzles.







#### **Features**

- Flexible, rubber grip on the handle for additional cushioning and strength
- Re-enforced webbing and robust design for strength and confidence
- Newly designed air release valve built into the body
- Easy storage with multiple hanging points, creating additional space and strength in the handle area
- Rp 1/4 female brass inlet for increased durability

## STANDARD ERGO EXTREME BLOWGUNS

Part Number	Air Flow	Sound	Nozzle
BG7501	11.8 cfm / 334 l/min	94 dBa	Standard
BG7502	11.8 cfm / 334 l/min	94 dBa	Extended

Air Inlet: Rp 1/4

Working pressure: 145 psi / 10 bar

LSO AVAILABLE » PCLK7501 - 13 PIECE BG7501 COUNTERTOP DISPLAY PACK

## **2 BAR AUTO SAFETY ERGO EXTREME BLOWGUNS**

PCL's 2 Bar Auto Safety Blowguns are equipped with an automatic pressure reduction which ensures the air inlet will automatically be reduced to the recommended 2 bar. This virtually eliminates user error, ensuring safety.

Number	Air Flow	Sound	Nozzle
BG8501	8.9 cfm / 252 l/min	90 dBa	Standard
BG8502	8.9 cfm / 252 l/min	90 dBa	Extended

## **TURBO ERGO EXTREME BLOWGUN**

PCL's TURBO Nozzle Safety Blowgun is ideal when increased airflow is required, enabling additional air to be absorbed safely through the sides.

Part Number	Air Flow	Sound	Nozzle
BG7508	18.4 cfm / 521 l/min	114 dBa	Turbo

## **LOW NOISE ERGO EXTREME BLOWGUN**

PCL's Low Noise Safety Blowgun is designed to reduce the risk associated with noise exposure. Its innovative nozzle design ensures that the airflow continues through the sides of the pipe if the tip becomes blocked.

Part Number	Air Flow	Sound	Nozzle
BG7506	9.8 cfm / 277 l/min	80 dBa	Low Noise

# AIRCURTAIN ERGO

Recommended for use in large areas, PCL's Aircurtain Blowgun with increased air flow meets OSHA requirements for noise and safety. Its flat nozzle ensures air flow is spread out, making the blowgun impossible to block and providing

Part Number	Air Flow	Sound	Nozzle
BG7505	8.8 cfm / 249 l/min	94 dBa	Aircurtain



an extremely high blowing force.

## INTRODUCING PCL'S NEW ERGO BLOWGUN RANGE

This sturdy, UK-designed product range is made from durable Zytel Nylon and looks and feels good in the hand. It features a newly designed air release valve, built into the body to enable the trigger/air flow to be feathered and is available in 7 options including 2 bar regulated blowguns and safety nozzles.

#### Features

- Re-enforced webbing for strength and confidence
- Newly designed air release valve built into the body
- Easy storage with multiple hanging points
- Rp 1/4 female brass inlet for increased durability

#### **STANDARD ERGO BLOWGUNS**

Part Number	Air Flow	Sound	Nozzle
BG7001	11.8 cfm / 334 l/min	94 dBa	Standard
BG7002	11.8 cfm / 334 l/min	94 dBa	Extended

Air Inlet: Rp 1/4

Working pressure: 145 psi / 10 bar

# ALSO AVAILABLE » PCLK7001 - 13 PIECE BG7001 COUNTERTOP DISPLAY PACK

## **SAFETY BLOWGUNS & NOZZLES**

# 2 BAR AUTO SAFETY ERGO BLOWGUNS

PCL's 2 Bar Auto Safety Blowguns are equipped with an automatic pressure reduction which ensures the air inlet will automatically be reduced to the recommended 2 bar. This virtually eliminates user error and ensures safety.

Part Number	Air Flow	Sound	Nozzle
BG8001	8.9 cfm / 252 l/min	90 dBa	Standard
BG8002	8.9 cfm / 252 l/min	90 dBa	Extended

# LOW NOISE ERGO BLOWGUN

PCL's Low Noise Blowgun is designed to reduce the risk associated with noise exposure. Its innovative nozzle design ensures that the airflow continues through the sides of the pipe if the tip becomes blocked.

Part Number	Air Flow	Sound	Nozzle
BG7006	9.8 cfm / 277 l/min	80 dBa	Low Noise

## TURBO ERGO BLOWGUN

PCL's TURBO Blowgun is ideal when increased airflow is required. The nozzle allows the blowgun to absorb air through the sides, increasing airflow and ensuring safety.

Part Number	Air Flow	Sound	Nozzle
BG7008	18.4 cfm / 521 l/min	114 dBa	Turbo

## AIRCURTAIN ERGO BLOWGUN

Recommended for use in large areas, PCL's Aircurtain Blowgun with increased air flow is equipped with a flat safety nozzle meeting OSHA requirements on noise and safety. The flat nozzle ensures air flow is spread out, making the blowgun impossible to block and providing an extremely high blowing force.

Part Number	Air Flow	Sound	Nozzle
3G7005	8.8 cfm / 249 l/min	94 dBa	Aircurtain

Hos

Hose Fittings

Tyre Inflation Equipment

Tyre Care

Nitrogen Equipment

Vorkshop avipment

80

## **BLOWGUNS**

#### STANDARD SAFETY NOZZLE BLOWGUN

Manufactured from chemical and impact resistant acetal resin, PCL's entry level Rp 1/4 pistol grip Plastic Blowgun is suitable for use with both air and water. It features an innovative safety nozzle design which ensures the airflow cannot be blocked.



#### Features

- Ergonomically designed handle, for comfort in use
- Innovative nozzle design ensures that the airflow cannot be blocked
- Valve allows trigger-adjustable airflow
- Brass thread inlet for increased durability
- Maximum supply pressure: 10 bar / 140 psi

Part Number	Air Flow	Nozzle Style
BG5004	270 l/min / 9.3 cfm	Safety

#### **PISTOL GRIP BLOWGUN**

This Rp 1/4 Pistol Grip Blowgun is manufactured from high quality die-cast alloy, giving the tool a long trouble-free life.

#### Features

- Robust and compact design
- Extensive, easy to fit with additional nozzle range
- Supplied with a conical and safety nozzle
- Maximum supply pressure: 10 bar / 140 psi

Part Number Air Flow No	ozzle S

Number Air Flow Nozzle Style

BG405 320 l/min / 11.2 cfm Conical & Safety

#### **AIRVAC**

The PCL AirVac is a useful addition to any toolbox. With vacuum and blow functions and numerous attachments, it will keep your workspace clean and free of debris.

#### **Features**

- Neat slimline design
- Handy dust bag and extension tube
- Includes 3 different nozzle attachments and 1 extension nozzle

Number	Air Consumption
AV301	3.6 cfm / 100 l/min

#### **PLASTIC BLOWGUN**

Manufactured from chemical and impact resistant acetal resin, this range of entry level Rp 1/4 pistol grip Plastic Blowguns are suitable for use with both air and water.

#### **Features**

- Ergonomically designed handle, for comfort in use
- Valve allows trigger-adjustable airflow
- 9" extension nozzle can be further cut and bent to suit users application
- Maximum supply pressure: 10 bar / 140 psi

Part Number	Air Flow	Nozzle Style
BG5002	270 I/min / 9.3 cfm	Standard
BG5007	270 I/min / 9.3 cfm	Extended

#### **PALM BLOWGUNS**

This robust blowgun with Rp 1/4 air inlet is manufactured from high quality die-cast alloy for a long, trouble-free life.

#### **Features**

- Robust and compact design
- Extensive, easy to fit with additional nozzle range
- Display packed for convenience
- Maximum supply pressure: 14 bar / 200 psi

Part Number	Air Flow	Nozzle Style
BG105	14.8 l/min / 5.3 cfm	Conical
BG106	14.8 l/min / 5.3 cfm	Safety

#### **ECONOMY PALM BLOWGUN**

The robust Palm Blowgun with Rp 1/4 air inlet is manufactured from high quality die-cast alloy, giving the tool a long trouble free life.

## **Features**

- Robust and compact design
- Supplied with a conical and safety nozzle
- Display packed for convenience
- Maximum supply pressure: 10 bar / 140 psi

Part Number	Air Flow	Nozzle Style
BG605	240 l/min / 8.9 cfm	Conical & Safety



## **BLOWGUNS**

#### **BLOWGUN NOZZLES**

PCL's comprehensive range of threaded (1/8 in inlet), easy to fit nozzles are interchangeable and cater for all blowgun applications.

Part Number	Nozzle Style
BGN4088	Conical
BGN461	Safety
BGN466	9" Extension





## **SPRAY EQUIPMENT**

## **HVLP SPRAY GUNS**

PCL's HVLP Spray Guns are equipped with a precision engineered brass air cap, stainless steel fluid nozzle and needle - providing a premium quality paint finish. This newly developed model is environmentally-friendly, offering high transfer efficiency and lower material consumption.

# CHOOSING BETWEEN A SUCTION AND GRAVITY SPRAY GUN

The difference between these two spray guns is the way in which a supply of paint is fed to the nozzle, therefore choosing the style of spray gun is a matter of personal preference.

Gravity spray guns hold the paint container on top of the gun and are generally lighter and easier to clean. They are great for smaller projects and touching up. Suction spray guns (HVLP) need more compressed air to create the vacuum required to pull paint from the container (situated below) and into the gun - which means a bigger compressor, ideally 50LTR - 100LTR. Their greatest advantage is ease of use, as they can be used at angles a gravity spray gun might struggle with.

## **WHAT IS HVLP?**

HVLP (high-volume, low-pressure) spray guns need a high volume of air (HV) to aerosolize the paint. The combination of high volume and low pressure in the paint container draws the paint upwards. Once it hits the high volume of air, the paint vaporizes and creates a fine spray. This provides greater control of paint application and increased efficiency.

#### **Features**

- Reduced overspray minimises wasted paint
- Suitable for water based paints
- Maximum working pressure: 43
- psi / 3 bar

Part Number	Air Consumption	Aluminium Cup Capacity	Nozzle Size	
HVLP Suction Spray Gun				
SG01P	6 cfm / 170 l/min	1 litre	1.7 mm	
HVLP Gravity Spray Gun				
SG02P	5.5 cfm / 156 l/min	0.6 litre	1 4 mm	

#### **LITE SPRAY GUNS**

This Lite Spray Gun is part of PCL's economy range of products designed for those looking for a fit for purpose product that doesn't cost the earth. Material is lightweight aluminium and the product is supplied with a 1.5 mm nozzle as standard. Suitable for light viscosity painting applications.



#### **Features**

- Lightweight materials
- Operating pressure: 3-4 bar / 43-58 psi
- Comes complete with cleaning brush and hosetailpiece adaptor

Part Number	Air Consumption	Aluminium Cup Capacity	Nozzle Size	
Suction Spray Gun				
SG01L	4.2-7.1 cfm / 120-201 l/min	0.75 litre	1.5 mm	
Gravity Spray Gun				
SG02L	4.2-7.1 cfm / 120-201 l/min	0.61 litre	1.5 mm	

Couplings & Adaptors

## **SPRAY EQUIPMENT**

#### **BODY GUN WITH EXTENSION PROBE**

PCL's user-friendly Body Guns are suitable for both waterbased and oil-based fluids. Designed for easy operation, the fluid flow is adjustable and easily regulated with the trigger. whilst the ergonomic handle never cools during use.

#### **Features**

- User friendly design
- Guaranteed long service life
- Robust and impact resistant material
- Guaranteed leak-free valve system, even after millions of operations

#### ALSO AVAILABLE » BDY 146 110 - 900 MM EXTENSION PROBE

Part Number

Air Consumption @ 8 bar with nozzle

Air Consumption @ 8 bar with hose

13.4 cfm / 380 BDY146105 1/min

6.4 cfm / 150

Maximum supply pressure: 16 bar / 232 psi

#### **UNDERSEAL GUN**

PCL Underseal Guns work well for the treatment and maintenance of cars and other vehicles that are subject to corrosion and stone chipping. Designed to fit 1 litre disposable/fillable containers, these guns are suitable for both water-based and oil-based fluids.

#### **Features**

- User friendly design
- Guaranteed long service life
- Robust and impact resistant material
- Guaranteed leak-free valve system, even after millions of operations

Air Consumption @ 8 Part Number bar with nozzle

BDY146134 | 13.4 cfm / 380 l/min

Maximum supply pressure: 16 bar / 232 psi

#### SANDBLASTING GUN

PCL's powerful Sandblasting Gun is a handy tool to have at hand when you need to remove rust and ingrained dirt from surfaces. This efficient and lightweight tool is easy to operate with practical refillable 1.2 litre containers. We recommend sand grade 00 with grain size 0.3-0.6mm for standard tasks, and for coarser work, sand grade 0 with grain size 0.4-0.8mm.

#### Features

- User friendly design
- Guaranteed long service life
- Robust and impact resistant material
- Guaranteed leak-free valve system, even after millions of operations

Number

Air Consumption @ 8 bar with nozzle

**SBG145100** 15.9 cfm / 450 l/min

Maximum supply pressure: 12 bar / 174 psi

#### **CLEANING (PARAFFIN) GUN**

PCL's powerful and efficient cleaning gun is suitable for most kinds of cleaning agents, making it a dynamo for degreasing. cleaning and detergent coating, even where aggressive chemicals are used.

#### **Features**

- User friendly design
- Guaranteed long service life
- Robust and impact resistant material
- Guaranteed leak-free valve system, even after millions of operations

Air Consumption @ 8 bar with nozzle

**PSG142130** 3.5 cfm / 100 l/min | 1.2 litre 150 mm

Maximum supply pressure: 12 bar / 174 psi

#### WATER DISPENSER

A sturdy solution to dispensing water, for example in radiators or windscreen bottle fillers. PCL's Water Dispenser has a non-slip rubber-covered body, with valve and lever for instant flow and cut-off.

#### **Features**

- Sturdy design
- Lever gives instant flow and cut-off



## **BRAKE BLEEDERS**

#### **BRAKE BLEEDERS**

PCL's Brake Bleeders make light work of bleeding and refilling the brake systems of all types of vehicles. Userfriendly and efficient, they enable a single person to get the job done quickly and cleanly. Available with a replenishment system for cars or motorcycles.

#### **Features**

- Simple, single person operation
- Does not require specialised brake reservoir caps
- Quick, clean and efficient
- Draws fluid from the bleed nipple enabling either bleeding or full replacement of fluid in system
- Maximum working pressure: 6-12 bar / 87-174 psi



Part Number	Supplied with	Air Consumption @ 8 bar
BB143102	-	6.4 cfm / 180 l/min
BB143112	Replenishment system	6.4 cfm / 180 l/min

## **OIL EXTRACTOR**

#### **OIL EXTRACTOR**

PCL's reliable and easy to operate Oil Extractor is highly resistant to corrosion, and suitable for changing a variety of oils - inlcuding hydraulic, cutting and engine oil - on tractors, cars, boats, motorcycles, garden machinery and other types of engines.

#### **Features**

- Simple, single person operation
- Oil flow is infinitely adjustable and easily regulated by the trigger
- Ouick, clean and efficient
- Ideal for changing oil on tractors / cars / boats
- Maximum working pressure: 12 bar / 174 psi

Part Number	Air Consumption @ 8 bar with nozzle	Air Inlet
<b>0E147160</b> 6.4 cfm / 180 l/min		Rp 1/4

## **HOSE REELS**

#### **RETRACTA SPRING REWIND HOSE REELS**

The original Retracta polypropylene reel has built an enviable reputation for reliability in the toughest environments across the globe.

The patented, world-first RACR 'Retracta Adjustable Control Return' system can be retro fitted to any R3 Retracta and enables the user full control to set the speed of return to suit individual requirements.

#### **Features**

- High visibility yellow hose for extra safety
- Optimised safety with RACR® adjustable rewind speeds
- Overrun protection on spring preventing spring damage on
- Increased internal capacity reduces hose build-up and allows longer hose lengths
- Safe tensioning mechanism with uni-directional ratchet stops main spring release while tensioning
- Steel wall-mounting 1800 swivel bracket

Part Number	Hose Length	Hose I.D. Size		Hose Type	
HRA3V02	20 m	10 mm / 3/8"	3/8"	Yellow PVC blend	
HRA3V03	15 m	12.5 mm / 1/2"	1/2"	Yellow PVC blend	



Part

Number Description

HRA3SR Retracta Adjustable Control Return

## **HOSE REELS**

## INTRODUCING PCL'S NEW HOSE REEL RANGE

Specifically designed for use with compressed air in garages, workshops and industrial applications, PCL's hose reel range comes in three sizes, with different hose lengths and diameters to suit user needs.

Each features a hose stop that stops in any position and is adjustable at the flick of a lever. All except the two bench top hose reels are slow retract, taking up to 9 seconds.

Easy to maintain, cleaning brushes are now included as standard to avoid debris being taken back into the reel, which can cause the layering system to fail.

#### **Features**

- Easy to use adjustable hose stopper - Reduces non-valueadded time
- Auto retract Easily and smoothly rewinds the hose
- Supplied with cleaning brushes

Hose: PVC or Rubber/PVC Blend Case type: Polypropylene  High impact polypropylene construction for maximum durability

- Copper tail coupling with dust cap
- Steel wall mounting 180° swivel bracket

3 sizes to suit user needs

#### **BENCH TOP HOSE REELS**

The compact and hard-wearing Bench Top Hose Reel is perfect for confined environments where space is a major factor and robustness and reliability is essential. The new reels have a 1/4" BSPT connection and a working pressure up to 120 psi / 8 bar.

Part Number	Hose Length	Hose I.D.	Inlet & Outlet Size	Hose Type
HRA2W	10 m	6 mm	1/4" BSPT	PVC
HRA2X	8 m	8 mm	1/4" BSPT	PVC

Working pressure: 120 psi / 8 bar









# WORKSHOP PRO HOSE REELS

Designed with safety in mind, PCL's medium-sized Workshop Pro Hose Reels with 1/4" BSPT connection feature a slow retracting mechanism that prevents accidental loss of hose control during retraction, reducing the risk of injury or damage.

Part Number	Hose Length	Hose I.D.	Inlet & Outlet Size	Hose Type
HRA3K01	10 m	8 mm	1/4" BSPT	PVC
HRA3L02	15 m	10 mm	1/4" BSPT	PVC
HRA3L03	20 m	10 mm	1/4" BSPT	Rubber / PVC Blend

Working pressure: 250 psi / 17 bar HRA3K01 Working pressure: 120 psi / 8 bar

## WORKSHOP PRESTIGE HOSE REELS

PCL's Workshop
Prestige Hose
Reels are the
largest reels of
the new range with a
1/2" BSPT connection.
The reels feature a slow
retracting mechanism
which prevents accidental loss
of hose control during retraction,
reducing the risk of injury or
damage.

Part Number	Hose Length	Hose I.D.	Inlet & Outlet Size	Hose Type
HRA3M01	15 m	12 mm	1/2" BSPT	PVC
HRA3M02	18 m	12 mm	1/2" BSPT	Rubber / PVC Blend

Working pressure: 250 psi / 17 bar

## **TECALEMIT**



## TECALEMIT

The TECALEMIT brand is well-known on the global market as a pioneer in lubrication solutions and fuel dispensing technology, mainly for diesel fuel, oil, grease, lubricants and AdBlue\*.

With over a 100 years' experience of manufacturing premium, cost-effective equipment that is rugged, reliable and easy to use, TECALEMIT is proud of its "Made in Germany" heritage.

The TECALEMIT portfolio includes pumps, fluid handling and dispensing products, along with other associated workshop equipment.

## **HAND PUMP K 10 C**

The hand-operated K 10 C is an ATEX-approved piston pump for the transfer of fuels and oils from a drum or small container. The M64 x 4 and G2" threads are integrated in the housing for simple assembly. Available with two different suction pipes, it is suitable for use with diesel, RME, petroleum (hazard class Al-III), Kerosene (hazard class Al-II), gas oil, low viscosity mineral oils and antifreeze (concentrate).

Part Number	Suction Pipe Type	Hose
103 083 000	Rigid	Not included
103 089 000	Telescopic	Not included
103 089 100	Telescopic	1.5 m hose with anti-kink spring
103 089 200	Telescopic	1.5 m hose with grounding wire

- Capacity: 0.25 l/stroke
- Rigid suction pipe length: 840 mm
- Telescopic Suction Pipe Length: 470 925 mm
- Drum thread: M 64 x 4 / G 2"



#### Features

- For drums and small containers
- Single-action piston pump with siphonic action
- 1.5 m conductive fuel delivery hose with antikink spring

## **HAND PUMP OK 9 B**

Built for long term durability, this hand-operated crank pump is used to distribute oil out of drums and small containers and is suitable for motor, gear and hydraulic oil up to SAE 80. The OK 9 B is a single-action piston pump with siphonic action, and comes complete with a 470-925 mm telescopic suction pipe.

#### **Features**

- For drums and small containers
- Single-action piston pump with siphonic action

Part Number	Suction Pipe Type	Outlet
122 023 000	Rigid	Non-drip spout
122 029 000	Telescopic	Non-drip spout
122 029 100	Telescopic	1.5 m dispensing hose

- Capacity: 0.25 l/stroke
- Suction pipe length: 490 925 mm
- Drum thread: G 2"



Adjustable drum screw connector



## **TECALEMIT**

#### **HAND ROTARY PUMP KP 01**

TECALEMIT'S hand-operated rotary KP 01 Hand Pump is for the distribution of oil out of drums and small containers. Suitable for diesel, gas oil, low viscosity mineral oils SAE 50, engine oil, gearbox oil (up to SAE 140) and hydraulic oil.

#### **Features**

- Rigid suction pipe
- Rugged and hard-wearing
- Working principle rotation, making it easier to turn rapidly



Part Number Description

**131 130 100** KP 01 Hand Pump

- Capacity: 0.25 I/stroke
- Suction pipe length: 990 mm
- Drum thread: G 2"

#### **HAND CRANK PUMP HK 07**

TECALEMIT's handoperated, single-action piston crank pump distributes engine, gear and hydraulic oil out of drums and small containers. The HK 07 has a telescopic suction pipe which extends up to 850 mm.

#### **Features**

- Single-action piston pump
- Telescopic suction pipe extends up to 890 mm
- Suitable for low viscosity minerals oils up to SAE 50



Part Number Description

**129 501 700** HK 07 Hand Pump

- Flow rate: 0.35 l/stroke
- Suction pipe length: 890 mm
- Drum thread: G 1 1/2 & G 2"

#### **PCP 250 HAND PUMP FOR CHEMICALS**

TECALEMIT's hand-operated piston pump is designed for the distribution of chemicals out of drums and small containers.

#### **Features**

- Single-action
- Includes 1.2m hose set



Part Number Description

131 053 200 PCP 250 Hand Pump for Chemicals

- Flow rate: 0.25 l/stroke
- Suction pipe length: 840 mm
- Drum thread: G 2"

## HAND PUMP FOR ADBLUE®

TECALEMIT's hand lever pump has been designed for the simple, cost-effective transfer of AdBlue®, also known as DEF, from a 200 litre drum.

Incorporating a plastic housing with outlet tap, it comes complete with a 1.5m pressure hose.

#### **Features**

- Hand lever pump in plastic housing with outlet tap
- Three-parts, telescopic suction pipe 640 - 980 mm
- For use with 200 litre drums
- Pressure hose 1.5 m with outlet manifold
- Includes adaptor for S56 x 4 and S70 x 6 buttress thread



#### Part Number Description

131 053 000 Hand Pump For AdBlue®

- Flow rate: 0.5 l/stroke
- Suction pipe length: 690 980 mm
- Drum thread: 2" BSP

This two-headed industrial, grease gun is stable, robust, reliable and easy to operate. It features a 4 jaw hydraulic connector for lubrication procedures conducted on high-quality machines with long lubrication lines. The light-weight design with ergonomic handles and nozzle holder, ensures precision and cleanliness.

#### **Features**

- Extreme ease of operation and reliable lubrication
- 300 mm high pressure hose
- 4 jaw hydraulic connector
- Holds 500 g screw-on cartridges

Part Number Description

011 681 051

High Pressure Two-handed Lever Type Grease Gun

- Pressure capacity: Max. 400 bar
- Delivery rate / stroke: up to 2 cm<sup>3</sup>
- Connection thread: M 10 x 1 IG



LEVER-OPERATED GREASE GUNS

These compact and robust industrial grease guns feature a lever handle mechanism and vinyl cover, providing a comfortable grip, whilst an extension pipe helps the user to reach tight areas. Available with a 150mm nozzle tube or 300mm high pressure hose, guns come with a 4-jaw hydraulic connector.

#### **Features**

- Lever handle grip
- 4 jaw hydraulic connector
- Holds 400 g cartridge / 500 cm<sup>3</sup> content
- Pressure capacity: Max. 400 bar
- Delivery rate / stroke: up to 2 cm<sup>3</sup>
- Connection thread: M 10 x 1 IG

Part Number	Description	Nozzle Tube
011 681 021	Lever-type Grease Gun	150 mm
011 681 031	Lever-type Grease Gun	300 mm
011 681 041	One-handed Lever-type Grease Gun	150 mm

011 681 041

011 681 031

011 681 021

## **TANKQUICK ECO**

The Tankquick Eco is a fuel suction unit with changeable container and level indicator suitable for a wide range of applications. including extracting fuel from vehicle tanks in workshops. the drainage of vehicles in car dealerships and removing fuel at petrol forecourts where the incorrect fuel has been used.

ATEX approved, complying with vigorous safety requirements for explosive areas, Tankquick Eco is fitted with a pneumatic extraction and refilling unit with practical single hose and vapor recovery



#### Features

- Electrically conductive hose and transport system
- Potential equalization
- Vapor recovery system
- Overfill indicator
- 4 casters with parking brake

Suction **Effective** Delivery Part Number Capacity Hose Rate 013 896 200 110 litre 15 x 9 mm 7.5 l/min



Hose Fittings

Tyre Inflation Equipment

## **TECALEMIT**

## **FMT 3 FLOW METER**

TECALEMIT's new generation FMT electronic flow meter is impressively robust and versatile in its suitability for a wide range of liquids.

Compact and easy to use, it measures passing liquid using the principle of a turbine wheel counter. This means minimal disruption to the flow, which can continue right through the turbine, resulting in little pressure loss whilst allowing the speed to remain high. The two-line LED display then shows the current dispensation values and total stored volume or 8 partial stored volumes.

A symmetric measurement chamber allows the device to be used with all flow directions, therefore only one flow meter is necessary.

#### **Features**

- Display can be rotated in 90° increments
- Precise measurements less than ±1%
- Large, illuminated display
- Long battery life approx. 5 years
- For use with a wide range of liquids such as fuel oil/ diesel, water, AdBlue®, and antifreeze

Use with all flow directions







**BEST SELLER** 

Part Number 253 591 006

Flow Rate 5-120 l/min **Nominal Pressure** 

**External Thread** 


10 bar / 145 psi

# Explore our wide range of hoses

To complement PCL's vast range of couplings, adaptors and tyre inflation equipment, a wide variety of air hoses are available. PCL's air hoses come in convenient cut lengths between 10m and 100m.

For your convenience PCL also has a range of hose assemblies, complete with couplings and adaptors just plug in and go.

See pages 22-29





PCL's extensive range of air tools is designed to meet the rigorous needs of a busy, modern workshop, comprising everything from impact wrenches and ratchets, to sanders and grinding tools. It includes the PRESTIGE set of high-quality tools, which provide low vibration, low noise, ergonomic grip and higher performance.













PRESTIGE Stubby 1/2" **Impact Wrench** 

Page

PRESTIGE Compact 1/2" **Impact Wrench** 

Page

Operated 1/2" Impact Wrench

Page 93



PRO 1/2" Impact Wrench













PRO 1/2" Impact Wrench

94 Page

PRO 1/2" Impact Wrench 95 Page

PRESTIGE Compact 3/8" Impact Wrench 95 Page

PRO 3/8" Impact Wrench Page

95

PRESTIGE 3/4" Impact Wrench Page



PRESTIGE 1" Impact Wrench

Page



PRO 1" Heavy Duty **Impact Wrench** 

Page

96



PRO 1" Pistol style Impact Wrench

Page

96



PRO High Torque 1" **Heavy Duty Impact** Wrench

Page

96



PRESTIGE 3/8" & 1/2" **Ratchets** 

Page

97



PRO 3/8" & 1/2" Ratchets

Page

97

96



PRESTIGE 3/8" **Lumphammer Rachet** 

97



**PRESTIGE Die Grinder Set** 

98 Page



PRO 4" & 7" Angle **Grinders** 

98 Page



**PRO 6mm Die Grinder** 

Page

98



**PRO Tyre Buffer** 

Page

98



**PRESTIGE Palm Sander** 

Page

99



PRO 6" Orbital Sander

Page

99



**PRO 10mm Belt Tension** Sander

Page

**PRO 20mm Belt Tension** Sander

Page

99



PRESTIGE 10mm Air Drill

Page

100



PRO 10mm Reversible Air Drill

Page

100



PRO 10mm Reversible Air Drill

Page

100



PRO 10mm Angled Air Drill

Page

100

99



PRESTIGE 1/4" HEX Air Screwdriver

Page

101



PRO 1/4" Hex Pistol Screwdriver

Page

101



PRO 1/4" Hex Straight Screwdriver



101 Page



**PRESTIGE Air Body Saw** 

101 Page



**PRO** Body saw

Page

101



**PRESTIGE 3" Cut Off Tool** 

Page

102











**PRO Riveter** 

PRO 3" Cut Off Tool

Page

**PRO Metal Shear** 

102

**PRO Air Nibbler** Page

Page

102

103

103

Page

103



**PRO Needle Scaler** 

Page



**PRO Nail & Staple Gun** 

102

Page



Page





**Mini Air Ratchets** 

Page

104

Mini 6mm Straight Die Grinder

> 104 Page











Mini 6mm Angle Die Grinder

Page

104

103

Mini 2" Angle Die Grinder Page 105

Page

Mini 2" & 3" Sanders

105

Mini 1/4" Straight Drill Page

106

107

Mini 1/4" Angle Drill Page 106



Mini 3" Angle Cutter

Page 106

**Grease Gun** Page



107

310ml Cartridge Caulk **Gun Dispenser** 

Page

107



Compressed air sealing gun

Page

Telescopic Multi-function **Cartridge Gun** Page 107

## **IMPACT WRENCHES**

## PRESTIGE TURBO 1/2" IMPACT WRENCH

**BEST SELLER** 

The 1/2" Turbo Impact Wrench is the flagship product of PCL's PRESTIGE range. Fast, strong and exceptionally robust, its professional, stylish design features an ergonomic, warm grip handle for extra comfort, whilst the even balance ensures it can be used safely by both apprentices and experienced engineers.

#### Features

- Durable body casing for maximum use
- Balance weight distribution easing fatigue during continuous use
- Strong, fast & low vibration
- Comfortable rubber handle, protects against the chill of compressed air



**PRESTIGE** air tool

Part Number	Size	Torque	Weight	Vibration
APP203T	1/2"	1,058 Nm	1.94 kg	6.48 m/s

## DOES MY POWER TOOL NEED TO BE PNEUMATIC?

Deciding whether or not a pneumatic tool is the right choice for you will ultimately depend on the following:

Do you need a high performance tool?

Air tools use simple air motors or pistons rather than an electric motor, making them considerably lighter than electric tools, with a high power to weight ratio. Therefore, if high performance and all-day use are key factors, air tools deliver the best results and reduce user fatigue.


#### What is your working environment like?

Air tools are quite slim compared to electric tools, which have bulky motors. This makes them ideal for areas where space is limited, or in cramped locations, for example when working on cars.

Air tools are also easy to switch over on the air line, with no need to keep plugging them into an AC socket or down tools when an extension lead won't reach. This enables the user to get jobs done more quickly and conveniently.

#### Do you have easy access to compressed air?

If you don't already have an air line there will be the initial expense of setting one up to use air tools. However, pneumatic tools provide lower on-going maintenance costs than electric tools as they have fewer working parts that can go wrong. This can result in long-term savings.



PCL

/s

## PCL'S AIR TOOL COLLECTIONS

#### **PRESTIGE** air tools

PCL's PRESTIGE range provides the ultimate in performance for the serious professional user, offering:

- Proven technology aimed at getting the job done faster and more easily
- Reduced noise and vibration output compared to other tools on the market
- · Ergonomic grip designed to reduce fatigue during prolonged periods of usage
- · Lightweight bodies ideal for frequent use

#### PRO air tools

PCL's PRO range is aimed at the everyday tradesman who requires a price competitive air tool without the worry of compromising on quality or performance.

Specifically designed to withstand the rigours of day to day use in the heaviest of workshop and tyre environments, PCL's PRO range delivers without exception.

#### **PCL MINI** air tools

The PCL MINI range delivers the same outstanding performance and quality in a compact size, offering:

- Compact and lightweight design for maximum operator control
- Ultimate flexibility, allowing access to small areas which are often unreachable with conventional air tools, even managing difficult to operate standard hand tools
- Soft grip for superior comfort and non-slip feel
- · High power motor for consistent performance

## PRESTIGE COMPACT 1/2" IMPACT WRENCH

Professional and compact, the PRESTIGE 1/2" Impact Wrench packs a mighty punch, allowing access to difficult to reach areas. Ergonomic and lightweight in design, this unit is comfortable to use, whilst its durable body provides longevity of life.

#### **Features**

- Durable body casing for maximum use
- Comfortable rubber handle, protects against the chill of compressed air
- Lightweight, enables continuous use
- Ergonomic design reduces fatigue and vibration impact

#### **PRESTIGE** air tool

#### PLICATION » TYRE SHOPS, **GARAGES. MANUFACTURING**

Part Number	Size	Torque	Weight	Vibration
APP201	1/2"	433 Nm	1.29 kg	2.53 m/s

## **IMPACT WRENCHES**

## PRESTIGE STUBBY 1/2" IMPACT WRENCH

As the lightest and most compact wrench available, the Stubby 1/2" Impact Wrench performs in areas others cannot reach. Its design enables users to work on jobs in difficult to access areas, from brake disc and front end work to removing wheels.

#### **Features**

- Durable body casing for maximum use
- Hanging hook for easy storage
- One handed forward / reverse action
- Compact design for difficult to reach areas

#### **PRESTIGE** air tool

# APPLICATION » GARAGES, Manufacturing, workshops

Part Number	Size	Torque	Weight	Vibratio
APP200	1/2"	678 Nm	1.3 kg	2.53 m

## PRESTIGE BATTERY OPERATED 1/2" **IMPACT WRENCH**

The robust and handy Battery Operated 1/2" Impact Wrench is a fantastic addition to any workshop toolbox. offering an impressive 550 Nm torque. Its reliable li-ion management battery system enables operators to use the wrench in all areas of the workplace, providing peace of mind and convenience. Charging time is just 1 hour, and a fully charged battery can loosen an impressive 150 wheel nuts.

#### **PRESTIGE** air tool

#### **Features**

- 1hr Charging time
- Supplied with 1x 18V (3.0 Ah) battery
- Loosen / tighten 150 wheel nuts
- Visible charging indicator
- Convenient carry case with charger

# GARAGES. WORKSHOPS

Part Number	Size	Torque	Wei
ADC219/2D	1/2"	550 Nm	22



**Vibration** 12.83 m/s

## **IMPACT WRENCHES**

## **PRO 1/2" IMPACT WRENCH**

Ideal for general purpose repairs in busy workshops, the PRO 1/2" Impact Wrench is designed and manufactured to PCL's high standards, featuring a pin clutch hammer mechanism with forward and reverse mode.



APPLICATION » Workshops, garages

#### PRO air tool

#### **Features**

- Forward and reverse mode
- Non slip comfortable grip
- Maximum torque 540 Nm
- Good weight distribution for maximum comfort

Part	
i di c	
Num	ŀ

Number Size

APT205 1/2"

Torque 540 Nm Weight Vibration
2.4 kg 1.39 m/s

## **PRO 1/2" IMPACT WRENCH**

The twin hammer PRO 1/2" Impact Wrench features a traditional design with increased power and smoother balanced action. Its aluminium body provides ample protection for the rigours of the workplace. Delivering 594 Nm torque, this Impact Wrench is ideal for tyre changing and front end work.



## **FOUR STEPS TO PEAK AIR TOOL PERFORMANCE**

- Check the volume of compressed air required by the tool to work properly and efficiently. This value is given in cubic feet per meter (cfm) or in litres per second/minute (I/s or I/m).
- Check the recommended hose diameter as this affects working pressure. The correct measurement will ensure your tools perform at their best.
- Check the air tool inlet size to help you choose the correct size connector.
- Check the inlet type as there are three types of inlet threads which should never be mixed:
  - BSP (British standard pipe): commonly used in Europe
  - · NPT (National pipe thread): Commonly used in USA
  - · PT (Pipe thread): commonly used in Asia



## **IMPACT WRENCHES**

## PRO 1/2" IMPACT WRENCH

The PRO 1/2" Impact Wrench combines power with a lighter weight composite body and ergonomic handle for prolonged used without fatigue. Delivering 800 Nm of torque, this PRO wrench makes easy work of any task.



## PRESTIGE COMPACT 3/8" IMPACT WRENCH

Powerful and compact, this PRESTIGE 3/8" impact wrench is a small but mighty tool, allowing easier access to difficult areas. Ergonomic in design, it is comfortable to use, whilst its lightweight yet durable body provides longevity of life.



#### **Features**

- Twin hammer mechanism
- Durable body casing for maximum use
- Comfortable rubber handle, protects against the chill of compressed air.
- Lightweight, enables continuous use
- Ergonomic design reduces fatigue and vibration impact

Part Number	Size	Torque	Weight	Vibration
APP101	3/8"	271 Nm	1.28 kg	3.09 m/s

## **PRO 3/8" IMPACT WRENCH**

**Torque** 

800 Nm

The PRO general purpose 3/8" Impact Wrench is ideal for bench work, small engine and body repairs, ignitions, body panels and transmissions.

Weight

1.95 kg

Vibration

4.21 m/s

#### **Features**

APT105

3/8'


Number

APT233

Single hammer mechanism

Size

1/2"





102 Nm

1.25 kg

3.4 m/s

## **PRESTIGE 3/4" IMPACT WRENCH**

With its high performance motor delivering 1,620 Nm torque, combined with low vibration and smooth balanced blows, the PRESTIGE Impact Wrench makes light work of changing larger tyres. Meanwhile the uphill soft grip makes it comfortable to hold, even for long periods of operation, making it ideal for use in spring work maintenance of buses, trucks, farm machinery, truck tyre work and major engine tear down.



96

## **IMPACT WRENCHES**



## **PRESTIGE 1" IMPACT WRENCH**

The PRESTIGE 1" Impact Wrench has excellent power to weight ratio which makes it one of the most popular 1" impact wrenches available. This robust unit handles the rigours of heavy tyre changing workshops with ease.

#### **Features**

- Twin hammer mechanism
- Single mounted handle for control and accuracy
- Swivel air inlet prevents hose kinking

Part	
Numb	

Nullibel	3126	Torque	Weight	VIDIALIOII
APP271	1"	2,712 Nm	7.9 kg	12.57 m/s



#### **PRO 1" HEAVY DUTY IMPACT WRENCH**

With its extended 200mm shank ensuring power reaches the desired target, this powerful 1" unit is designed for use on heavy machinery, trucks and other commercial vehicles. The side handle provides comfort and helps balance the machine whilst in use.

#### **Features**

- 200 mm extended shank
- 3 forward operating impact settings
- Robust heavy duty design
- Easy 1 knob power shift
- Twin hammer mechanism

Part	
Num	b

Number	Size	Torque	Weight	Vibration
APT263	1"	2,440 Nm	11.5 kg	8.4 m/s

PRO air tool

APPLICATION » RESCUE SERVICES, BUS WORKSHOPS, COMMERCIAL VEHICLE CENTRES

#### PRO 1" PISTOL STYLE IMPACT WRENCH

This traditional pistol style wrench delivers 2,170 Nm of high torque for heavy machinery, trucks, buses, farm machinery and other heavy industrial applications. The side handle provides a comfortable ergonomic grip for increased control.

#### **Features**

- Durable
- Twin hammer mechanism
- Side handle ensures excellent balance
- Compact and powerful
- Ergonomic handle for comfortable use



## Part Number Size Torque Weight Vibration APT265 1" 2,170 Nm 8.93 kg 17.7 m/s

# PRO HIGH TORQUE 1" HEAVY PRO air tool DUTY IMPACT WRENCH

With a massive 3,390 Nm of torque and a 200mm extended shank, the powerful PRO Impact Wrench gets the power to exactly where it needs to be. Fantastic for heavy industrial work, it makes light use of maintenance work on buses, trucks and other commercial vehicles.

#### **Features**

 Suitable for heavy machinery and vehicle maintenance



- Side handle for balance and positive motion to the nut
- Robust, cast aluminium structure ensures longevity in harsh environments

Part Number	Size	Torque	Weight	Vibration
APT266	1"	3,390 N/m	13 kg	11.16 m/s

**RATCHETS** 

## PRESTIGE 3/8" & 1/2" RATCHETS

**BEST SELLER** 



Easy speed control and fast run down speed are two factors that make the lightweight yet robust PRESTIGE ratchet a must for the workshop toolbox. These features give the engineer greater control and comfort in engine compartment extremes.



## PRO 3/8" & 1/2" RATCHETS

Easy to operate, this general purpose air ratchet features a forward/reverse action.

PRO air tool



## **Features**

- Easy speed control
- Ball type retainer
- Easy forward/reverse shift
- Progressive throttle

Part Number	Size	Torque	Free speed	Vibration
APT320	3/8"	50/68 Nm	160 rpm	5.2 m/s
APT330	1/2"	60 Nm	150 rpm	5.2 m/s

## **PRESTIGE 3/8" LUMPHAMMER RACHET**

A maximum torque of 258 Nm makes the PRESTIGE Lumphammer Rachet the most powerful impact ratchet in its class. Capable of removing nuts that standard air ratchets simply can't, this lumphammer still allows access to areas normally unreachable with an impact gun. Ideal for small engine repairs, transmission work and overall automotive service work.



#### Features

- Vibration: 1.13 m/s

- Increased power
- Warm and comfortable to use
- Single handed forward and reverse setting
- Handle exhaust directs air away from work area

Part Number	Size	Torque	Free speed	Vibration
APP340	3/8"	258 Nm	4150 rpm	8.24 m/s

## **GRINDERS**

#### PRESTIGE DIE GRINDER SET

This Die Grinder set features all the attributes of PCL's PRESTIGE range of Air Tools, such as reduced vibration and non-slip grip, whilst also incorporating a swivel exhaust, speed regulator and safety lever. Comes complete with hardened plastic case and a selection of accessories.



#### **PRO TYRE BUFFER**

Designed for buffing and cleaning tyres, the PRO Tyre Buffer acts as a pre-preparation tool when re-treading tyres.

#### **Features**

- Powerful motor won't overheat when used for prolonged periods of time
- Composite body material, built to last
- Protective hose and cover



Part Number Size Free Speed Weight Vibration

APT740 7/16" 2,600 rpm 1 kg 5.4 m/s

## PRO 4" & 7" ANGLE GRINDERS



## **PRO 6MM DIE GRINDER**

Offering high free speed and low vibration, safety throttle lever with 6mm collet (3 piece design), this die grinder is designed for tyre buffing, polishing and grinding. Extremely versatile, the 6mm Die Grinder is an excellent choice for use in a confined workspace.

PRO air tool

#### **Features**

• 6mm collet

High free speed 22,000 rpm

Safety throttle lever



Part Number	Size	Free Speed	Weight	Vibration	
APT702	6 mm	22,000 rpm	0.5 kg	5.4 m/s	

## **AIR SANDERS**

## PRESTIGE PALM SANDER

Made from durable composite material, this central vacuum type palm sander with low noise output suits the serious professional working to the demands of a busy

PPLICATION » WORKSHOPS. MANUFACTURING, FACTORIES



#### **PRO 6" ORBITAL SANDER**

The powerful PRO 6" Orbital Sander features a side handle for better control and balance. The 6" diameter pad is suitable for adhesive type backing pads.

#### **Features**

#### PRO air tool

- Two handed operation
- Built in speed regulator
- Rear exhaust
- Insulated handle and motor housing





Part Number	Size	Free Speed	Weight	Vibration
APT720	6"	10,000 rpm	2 kg	4.4 m/s

#### **PRESTIGE** air tool

#### Features

APP760

12,000 RPM for swirl free finishes

- Reduced vibration
- Built in regulator for optimised power control
- Central vacuum type

Part		
Number	Size	Free S

Speed Weight 12,000 rpm | 0.71 kg

Vibration 2.8 m/s

#### **PRO 10MM BELT TENSION SANDER**

Designed for metal work fabrication, general sheet metal work and general sanding applications, the PRO Belt Tension Sander is competitively priced without compromising quality or performance. A simple tension mechanism ensures the belt maximises performance and prevents slippage.

#### **Features**

- Optimal positioning due to rotating handle
- Rear exhaust through handle
- Adjustable sanding arm
- Mechanism for quick and easy belt exchange
- Universal belt size 10 x 330 mm
- Maximum belt speed 16.5 m/s



#### **PRO 20MM BELT TENSION SANDER**

As with the 10mm model, the PRO 20mm is designed for metal work fabrication, general sheet metal work and general sanding applications, and is competitively priced without compromise on quality or performance.

#### **Features**

- Optimal positioning due to rotating handle
- Rear exhaust through handle
- Adjustable sanding arm
- Mechanism for quick and easy belt exchange
- Belt size 20 mm x 480 mm



			-	-	-
Part Number	Size	Free Speed	Weight	Vibration	
APT781	20 mm	17,000 rpm	1.4 kg	5.65 m/s	

## **DRILLS**

## **PRO REVERSIBLE AIR DRILLS**

A vital addition to any garage or workshop, these PRO reversible drills are designed for ease of use. The tool reverses with a simple flick of a switch, enabling the user to keep their eye on the target. Drill bits can be changed with the keyless chuck.



#### PRO air tool

#### **Features**

- 10mm or 13mm Jacobs keyless chuck
- Side mounted forward/reverse shift lever
- Ergonomic handle built for comfort
- Positive trigger action
- APT413R comes with additional rotatable handle for user comfort and precision

Part Number	Size	Free Speed	Weight	Vibration
APT401R	10 mm	1,800 rpm	1.2 kg	1.5 m/s
APT413R	13 mm	800 rpm	1.58 kg	1.5 m/s

#### **PRESTIGE 10MM AIR DRILL**

PCL's 10mm PRESTIGE Air Drill is a must for all workshops. Its ergonomic grip ensures comfort during prolonged use, whilst its size and robustness make it built to handle spring and front end work.



Free Speed Weight

1.800 rpm | 1.16 kg

## PRO 10MM ANGLED AIR DRILL

The 10mm PRO reaches areas a regular drill struggles with. Perfect for awkward jobs, such as drilling out exhaust brackets, this drill is suited to workshop and small manufacturing applications.



- Positive throttle
- 10mm / 3/8" chuck

Part Number	Size	Free Speed	Weight	Vibration
APT402	10 mm	1,700 rpm	1.3 kg	1.5 m/s

Number

APP405

Size

10 mm

Vibration

0.9 m/s

## **SCREWDRIVERS**

## PRESTIGE 1/4" HEX AIR SCREWDRIVER

This low noise, lightweight screwdriver is comfortable and convenient to use with ergonomic grip. It quickly switches to reverse with a convenient thumb lever, whilst a feather trigger gives enhanced control in delicate situations.

Part Number	Size	Torque	Weight	Vibration
APP409	1/4"	12 Nm	1.23 kg	0.08 m/s

**PRESTIGE** air tool

APPLICATION » WORKSHOPS. PLANT HIRE. FARMS

#### **Features**

- Externally adjustable torque setting range from 0-12 in 1 Nm increments
- Forward and Reverse mode
- One finger forward/reverse shift
- Reliable heat treated planetary gear machined from bar stock

#### **PRO 1/4" HEX PISTOL SCREWDRIVER**

Ideal for general workshops and body shops, the Hex Pistol Screwdriver provides forward and reverse action at the convenient flick of a switch.

#### PRO air tool

#### **Features**

- Spring compression determines torque setting
- Integrated holder for 1/4" bits
- Rear exhaust through handle
- Sensitive trigger mechanism
- Convenient forward/reverse shift

Number	Size	Torque	Weight	Vibration
APT407	1/4"	17 Nm	1.2 kg	4.6 m/s

#### PRO 1/4" HEX STRAIGHT SCREWDRIVER

With 17 Nm of torque, this traditional, straight screwdriver's robust aluminium cast body offers longevity in manufacturing environments for detail assembly work.



- Rear exhaust
- Sensitive trigger
- Spring assisted torque setting

PRO air tool

Number	Size	Torque	Weight	Vibration
APT408	1/4"	17 Nm	1.1 kg	4.6 m/s

## **BODY SAWS**

#### **PRESTIGE AIR BODY SAW**

Weighing in at an extremely lightweight 0.6kg, this PRESTIGE tool is perfect for the regular user looking for a professional body saw. Features include low vibration, high cutting capacity and adjustable rear exhaust for precision cutting under maximum control.

**PRESTIGE** air tool

#### **Features**

- Low vibration Lightweight
- High cutting capacity
- Adjustable rear exhaust

Part Num	ber	Cutting capacity	Free speed	Weight	Vibration
APP	500	1.2 mm	10,000 rpm	0.65 kg	1.59 m/s

#### **PRO BODY SAW**

PRO air tool

With its high cutting performance and well-balanced design, the PRO Air Body Saw is able to reach a 1.6mm cutting capacity with ease. Ideal for body shops and metal workshops and suitable for universal blades.



#### **Features**

- Excellent cutting performance driven by 9,000 rpm motor
- 10mm maximum stroke Cutting
- Insulated handle and antivibration cover
- Adjustable blade guide
- Safety cut out throttle lever

lumber	capacity	Free Speed	Weight	Vibration
APT650	1.6 mm	9,000 rpm	0.7 kg	2.2m/s

Α

## **CUTTING TOOLS**

#### PRESTIGE 3" CUT OFF TOOL

Designed for sheet metal work and precision cutting up to 3", with a composite construction to withstand the rigours of a busy workshop or garage.



**Features** 

- Double bearing spindle
- Speed regulator
- Reduced vibration

Part Number	Size	Free Speed	Weight	Vibration
APP708	3"	21,000 rpm	0.8 kg	0.8 m/s

#### PRO 3" CUT OFF TOOL

PRO air tool

Ideal for light cutting tasks in tight spaces, the PRO Cut Off Tool accommodates 75mm cutting disks and is well-suited to workshops and garages.



#### **Features**

- Rear exhaust through handle
- For discs up to 75 mm diameter (up to 10 mm thick)
- Positive throttle action with safety feature
- Metal safety guard

Part Number	Size	Free Speed	Weight	Vibration
APT719	3"	20,000 rpm	1 kg	2.2 m/s

#### **PRO METAL SHEAR**

PRO air tool

Designed for metal work fabrication and general sheet metal cutting, the PRO Metal Shear is a great choice for customising and making short work of large panels.

#### **Features**

- Ergonomic handle for operator comfort
- Heavy duty cutting blades for long life and reliable cutting (1.2 mm)
- Handle exhaust
- Fast cutting action



#### **PRO AIR NIBBLER**

PRO air tool

Made for metal work fabrication and general sheet metal work, the PRO Air Nibbler tackles tight spaces and intricate shapes.



- Push cutting operation
- Ideal for tight spaces and intricate shapes
- Quick change punch and die
- Powerful motor

APT660	1.2 mm	2,500 rpm	0.8 kg	4.1 m/s
Number	capacity	Free Speed	Weight	Vibration

#### Cutting Part Number Free Speed Weight Vibration capacity 2,000 rpm **APT670** 1.2 mm 2.2kg 4.1 m/s

## **NAIL & STAPLE GUNS**

#### **PRO NAIL & STAPLE GUN**

Safety is key with the PRO Nail & Staple Gun, with its trigger device to prevent accidental firing of nails and staples and rubber grip handle. The lightweight, aluminium gun comes in a carrycase with oiler and starter pack of nails and staples.

#### **Features**

- 2-stage operation trigger to fire single or multiple staples/ nails
- Safety trigger device to prevent accidental firing of nails and staples

Number	Capacity	Sound	Weight	Vibration
APT850	10 - 40 mm	98.5 dBa	0.49 kg	2.5 m/s

PRO air tool



PRO air tool

## **AIR HAMMERS**

#### **PRO AIR HAMMER**

A general purpose air hammer for cutting, punching or chipping, the PRO Air Hammer comes with a coil spring retainer for fast and easy chisel changes - useful for body shop work such as rust removal.

#### PRO air tool

## **Features**

- 3000 blows per minute
- 2 5/8" (3 mm) stroke length
- 10-11 mm shank opening
- Coiled spring chisel retainer

Part Number	Blows	Sound	Weight	Vibration
APT517	3,000 per minute	101.6 dBa	1.6 kg	3.75 m/s

#### **PRO NEEDLE SCALER**

Made for surface preparation this tool is perfect for workshops and paint shops.

#### **Features**

- 4000 blows per minute
- Straight handle
- Hardened self-adjusting needles

## **PRO RIVETER**

The tough and versatile PRO Air Riveter is designed for a multitude of applications with four riveting nozzles of different sizes. Ideal for general workshops or metal work fabrication and general sheet metal hole punching work.

- Ergonomic design for operator comfort
- Lightweight
- Supplied with four riveting nozzles
- For rivets sized: 3/32" (2.4 mm), 1/8" (3.2 mm), 5/32" (4.0 mm), 3/16" (4.8 mm)

Part Number	Traction power	Sound	Weight	Vibration
APT690	1940 lb	76 dBa	1.6 kg	1.3 m/s



#### **PRO NEEDLE SCALER**

Part Number	Impacts Per Minute	Sound	Weight	Vibration
APT561	4,600	85.5 dBa	2.6 kg	6.67 m/s

## **TOOL SETS**

### PRESTIGE DE-SCALING SET

Excellent for delaminating rust from steel, the de-scaling set's 19 needles remove rust with ease, and can be quickly and effortlessly changed to the hammer action chisels.

#### **Features**

- Reduced vibration
- Swivel inlet
- Unique balanced design
- Quick change retainer

#### **PRESTIGE** air tool

PRO air tool

## **APPLICATION** » WORKSHOPS, BODY SHOPS





103

## **MINI AIR TOOLS**

## **MINI AIR RATCHETS**

PCL's Mini Air Ratchets offer the ultimate in flexibility, allowing access to small areas often unreachable with shoulder design provides dramatically longer life, whilst the soft grip gives users superior comfort and a non-slip feel. dashboard, small engine repair and all small fasteners.



#### **Features**

- Palm size ratchet allows the operator to reach small areas
- Ideal for confined conditions
- Compact and lightweight design allows maximum operator control and performance
- Rear exhaust to keep airflow away from work area
- Longer life
- Soft grip provides superior comfort and nonslip feel for operation
- High power motor for consistent performance

Part Number	Size
APM100	1/4"
APM200	3/8"
APM300	1/2"

- Vibration: 7.2 m/s
- Sound: 85 dBa
- Weight: 0.4 kg
- Torque: 34 Nm

#### MINI air tool



## MINI 6MM ANGLE DIE GRINDER

The angle version of the Mini 6mm Die Grinder offers the same outstanding performance along with optimum flexibility for operators - allowing access to small areas often unreachable by conventional die grinders.

## MINI 6MM STRAIGHT DIE GRINDER

The Mini 6mm Straight Die Grinder is a prime example of the outstanding performance and quality expected from PCL. Offering the operator optimum flexibility, it allows access to small areas which are often unreachable with conventional die grinders.

#### **Features**

- Allows the operator to reach into very small areas
- Safety lever prevents any possible accidents
- Rear exhaust to keep airflow away from the hand
- High power motor designed for all tight grinding situations



#### **Features**

- Allows the operator to reach into very small areas
- Safety lever prevents any possible accidents
- Rear exhaust to keep airflow away from the hand
- High power motor designed for all tight grinding situations

#### MINI air tool

Part Number	Vibration	Sound	Weight	Free Speed
APT901	4 m/s	81 dBa	0.34 kg	25,000 rpm



## **MINI AIR TOOLS**

#### **MINI 2" ANGLE DIE GRINDER**

The Mini 2" Angle Grinder offers the same outstanding performance and quality expected from PCL. The palm-size tool provides the operator with ultimate flexibility, allowing access to small areas, often unreachable by conventional grinders.


#### **Features**

- Palm size angle grinder allows the operator to reach small areas
- Compact and lightweight design allows maximum operator control and performance
- Rear exhaust to keep airflow away from work area
- High power motor for consistent performance, Ideal for smart repairers



Part Number	Vibration	Sound	Weight	Free Speed
APM500	5.7 m/s	81 dBa	0.4 kg	16,500 rpm
				L .

## **MINI SANDERS**



#### **Features**

- Small sanding pad allows the operator to reach small areas
- Medium sanding pad allows the operator to reach small areas whilst also maintaining surface area coverage
- Random orbit allows maximum operator control and finish
- Rear exhaust to keep airflow away from the hand
- High power motor designed for efficient sanding

Part Number	Size	Vibration	Sound	Weight	Free Speed
APM700	2"	7.2 m/s	81 dBa	0.34 kg	16,500 rpm
APT909	3"	7.2 m/s	81 dBa	0.34 kg	16,500 rpm



APM700

## **MINI AIR TOOLS**

#### MINI 1/4" STRAIGHT DRILL

This palm-size Mini Straight 1/4" Air Drill offers the same outstanding performance and quality as its fellow tools in the PCL range. The 6.5mm drill offers the ultimate in operator flexibility, allowing access to small areas often unreachable by conventional drills.

#### **Features**

- Palm size drill allows the operator to reach small areas
- Compact and lightweight design allows maximum operator control and performance
- Rear exhaust to keep airflow away from work area
- High power motor for consistent performance



#### MINI 1/4" ANGLE DRILL

PCL's 1/4" Mini Angle Drill offers the usual outstanding performance and quality expected from the world-leading brand. The palm-size drill offers the operator ultimate flexibility, allowing access to small areas often unreachable by conventional drills.

#### **Features**

- Palm size drill allows the operator to reach small areas
- Compact and lightweight design allows maximum operator control and performance
- Rear exhaust to keep airflow away from work area
- High power motor for consistent performance



#### **MINI 3" ANGLE CUTTER**

This Mini 3" Angle Cutter offers the same outstanding performance and quality, expected from the market-leading PCL brand. The palm-size cutter offers the operator ultimate flexibility, allowing access to small areas often unreachable by conventional cutters.

#### **Features**

- Palm size cutter allows the operator to reach small areas
- Compact and lightweight design allows maximum operator control and performance
- Rear exhaust to keep airflow away from work area
- High power motor for consistent performance

Part Number	Vibration	Sound	Weight	Free Speed
APM600	5.08 m/s	81 dBa	0.4 kg	16,500 rpm



## **TOP SAFETY TIP**

Health and safety guidelines recommend fitting an Air Tool Whip Hose between the air tool and coupling to distance the tool from its air supply - thus preventing dangerous pneumatic hose whip incidents.

Find out more about Air Tool Whip Hoses on page 28





## PNEUMATIC CARTRIDGE CAULK GUN DISPENSERS

#### **GREASE GUN**

PCL's Pneumatic Grease Gun features 3-way loading with continuous feed and 360-degree handle rotation. The air powered grease gun simplifies the task of lubrication, providing superior flow control and the convenience of fully automatic operation, with pistol grip and single pulse trigger operation.



Part Number	Vibration	Sound	load volume	Weight
APT813	3.5 m/s	79 dBa	140z	1.5 kg

#### **COMPRESSED AIR SEALING GUN**

Part Number

012 032 011

Pressure

10 bar / 145 psi

For use with all types of sealants and glues from commercially available 310ml original cartridges.



Volume

310 ml

Weight

1.41 kg

# 310ML CARTRIDGE CAULK GUN DISPENSER PCI'S 310ml Cartridge Caulk Gun Dispenser has independed

PCL's 310ml Cartridge Caulk Gun Dispenser has independent control valves for the air and material enabling precise individual fine control to suit the particular application in hand. The air feed ensures the material is distributed equally on the surface to be coated, ensuring optimum adhesion without air bubbles and capillaries.



# TELESCOPIC MULTI-FUNCTION CARTRIDGE GUN

PCL's telescopic gun has separate control valves for the air and material feed, allowing precise individual fine control to suit specific applications. The telescopic cylinder for the material feed ensures the sealant and compressed air are hermetically separated. The air spray evenly distributes the material on the surface to be coated, guaranteeing optimum adhesion without air bubbles and capillaries. For materials from 310ml caulking tube cartridges.



# AIR TOOL ACCESSORIES



PCL understands that the performance of your air tools is directly linked to the accessories you use with them. Just like a Formula 1 car relies on the quality of its tyres, those investing in PCL's world-leading equipment deserve only the best fittings to match. That's why PCL has developed a range of premium quality accessories to complement the full range of PCL air tools, so operators can have confidence in getting the job done faster and more cost-effectively with the safest combination of tool and accessory.



3 Piece 1/2" Drive Alloy Wheel Impact Socket Set

Page 110



1/2" Drive Alloy Wheel Impact Sockets

Page



18 Piece 1/2" Drive Impact Socket Set

age 111



10 Piece 1/2" Drive Deep Impact Socket Set

Page

111



1/2" Drive Deep Impact Sockets

Page

111







3/4" Drive Deep Impact **Sockets** 

> 112 Page



4 Piece 1" Drive Deep **Impact Socket Set** 

> 112 Page



1" Drive Deep Impact **Sockets** 

> 112 Page



3/4" Drive Extension Bar 32T Bimetallic Saw Blades

112 Page



112 Page



5 piece Chisel Set

Page 113



6" / 150 mm Sanding **Pads** 

113

Page



2" / 50mm Depressed **Centre Metal Grinding** Wheels

> Page 113



3" / 75mm Extra Thin Flat **Metal Cutting Discs** 

113

Page



3" Buffing Accessory Pack

Page 114



2" & 3" Velcro Backing **Pads** 

Page

114



**Mini Speed Regulator** 

Page 114



Air Tool Oil

Page

114

## **IMPACT SOCKETS**

## 3 PIECE 1/2" DRIVE ALLOY WHEEL IMPACT SOCKET SET

**BEST SELLER** 

PCL

This high quality 3 Piece 1/2" Drive Alloy Wheel Impact Socket Set is made from high grade hardened chrome molybdenum steel for longer life, with sockets encased in a protective plastic sleeve to prevent damage to alloy wheels. The set includes the 3 most popular sizes of impact sockets for a 1/2" drive impact wrench.

#### **Features**

- Impact rated 6 point chrome molybdenum sockets for longer life
- Features two grease rings for superior user grip
- Centre hole is punched through for extra depth on the work surface
- Offers Z-Drive, contacting the flat walls of fasteners for stronger grip
- Thin wall design with chamfered openings for easier mating to fasteners
- 3 socket sizes to cover most standard wheel nut sizes



Part Number

Kit Contents

APA12

x3 Sockets - sizes included (mm): 17, 19 & 21

# WHAT IS THE DIFFERENCE BETWEEN IMPACT SOCKETS AND REGULAR SOCKETS?



The wall of an impact socket is around 50% thicker than that of a regular socket, making it suitable for use with pneumatic impact tools, whereas regular sockets should only be used on hand tools. This difference is most noticeable in the corner of the socket where the wall is thinnest. It is the first place where cracks would develop due to vibrations during use.

Impact sockets are constructed with chrome molybdenum steel, a ductile material that adds additional elasticity to the socket and tends to bend or stretch rather than shatter. This also helps to avoid unusual deformation or damage to the tool's anvil. Regular sockets are usually made from chrome vanadium steel, which is structurally strong but generally more brittle, and therefore prone to breaking when exposed to shock and vibration.

Another noticeable difference is that impact sockets have a cross hole in the handle end, for use with a retaining pin and ring, or locking pin anvil. This allows the socket to remain securely attached to the impact wrench anvil, even under high stress situations.

## 1/2" DRIVE ALLOY WHEEL IMPACT SOCKETS

Designed to fit any 1/2" impact wrench, PCL's 1/2" Drive Alloy Wheel Impact Sockets are manufactured from high grade hardened chrome molybdenum steel for longer life, and encased in a protective plastic sleeve to prevent damage to alloy wheels.

#### **Features**

- Chrome molybdenum material for longer life
- Thick walls prevent breakage
- For use with 1/2" impact wrenches
- Colour coded for quick & easy size identification

Part Number	Size (mm)
APA12/17	17
APA12/19	19
APA12/21	21



## **IMPACT SOCKETS**

#### 18 PIECE 1/2" DRIVE IMPACT SOCKET SET

From 10 mm to 32 mm, this high quality 18 Piece 1/2" Drive Impact Socket Set covers everything you would require for a 1/2" drive, and comes in a professional carry case with individually labelled moulds for easy identification.

#### **Features**

- Impact rated 6 point chrome molybdenum sockets for longer life
- All PCL sockets exceed ANSI specifications
- Features two grease rings for superior user grip
- Centre hole is punched through for extra depth on the work surface
- Offers Z-Drive, contacting the flat walls of fasteners for stronger grip
- Thin wall design with chamfered openings for easier mating to fasteners

Number

**Kit Contents** 

x1 1/2" Extension bar APA10

x17 Sockets - sizes included (mm): 10, 11, 12, 13,

14, 15, 16, 17, 18, 19, 21, 22, 23, 24, 27, 30, 32



#### WHY IT IS VITAL TO ONLY USE IMPACT SOCKETS ON AIR TOOLS

Using impact sockets helps to achieve optimal tool efficiency but most importantly, ensures safety in the workspace. They are specifically designed to withstand the vibration and shock of each impact, preventing cracks or breaks, thereby prolonging the life of the socket and avoiding damage to the tool's anvil.



Impact sockets can be used safely on a hand tool, however you should never use a regular socket on an impact wrench as this can be extremely dangerous. A regular socket is likely to shatter when used on power tools due to their thinner wall design and the material they're made from. This could be a serious safety risk for everyone using the same workspace as cracks in the socket could cause it to rupture at any time causing severe injuries.

#### 10 PIECE 1/2" DRIVE DEEP IMPACT SOCKET SET

From 10 mm to 24 mm, this high quality 10 Piece 1/2" Drive Deep Impact Socket Set covers everything you would require for a 1/2" drive, and comes in a professional carry case with individual labelled moulds for easy identification.

#### **Features**

- Impact rated 6 point chrome molybdenum sockets
- All PCL sockets exceed ANSI specifications
- Features two grease rings for superior user grip
- Centre hole is punched through for extra depth on the work surface
- Offers Z-Drive, contacting the flat walls of fasteners for stronger grip
- Thin wall design with chamfered openings for easier mating to fasteners

Part

Number Kit Contents

x10 Sockets - sizes included (mm): 10, 11, 12, 13, APA11 14. 17. 19. 21. 22 & 24

## 1/2" DRIVE DEEP IMPACT SOCKETS

Designed to fit any 1/2" impact wrench, PCL's 1/2" Drive Deep Impact Sockets are manufactured from high grade hardened chrome molybdenum steel for longer life.

#### **Features**

- Chrome molybdenum material for longer life
- Thick walls prevent breakage
- For use with 1/2" impact wrenches
- PCL branded with sizes printed clearly on body of socket

Part Number	Size (mm)
APA11/12	12
APA11/13	13
APA11/15	15
APA11/17	17
APA11/19	19
APA11/21	21
APA11/22	22
APA11/24	24



Tyre Care

## **IMPACT SOCKETS**

#### 3/4" DRIVE DEEP IMPACT SOCKETS

Designed to fit any 3/4" impact wrench, PCL's 3/4" Drive Deep Impact Sockets are manufactured from high grade hardened chrome molybdenum steel for longer life and durability.

#### **Features**

- Chrome molybdenum material for longer life
- Thick walls prevent breakage
- For use with 3/4" impact wrenches
- PCL branded with sizes printed clearly on body of socket

Part Number	Size (mm)
APA30/27	27
APA30/30	30
APA30/32	32
APA30/33	33



#### 1" DRIVE DEEP IMPACT SOCKETS

Designed to fit any 1" impact wrench, PCL's 1" Drive Deep Impact Sockets are manufactured from high grade hardened chrome molybdenum steel for longer life.

#### **Features**

- Chrome molybdenum material for longer life
- Thick walls prevent breakage
- For use with 1" impact wrenches
- PCL branded with sizes printed clearly on body of socket

Part Number	Size (mm)
APA40/24	24
APA40/27	27
APA40/30	30
APA40/33	33
APA40/34	34
APA40/36	36
APA40/38	38



PCL

#### **4 PIECE 1" DRIVE DEEP IMPACT SOCKET SET**

PCL's high quality 4 Piece 1" Drive Deep Impact Socket Set includes the most popular sizes suitable for a 1" drive impact wrench.

#### Features

- Impact rated 6 point chrome molybdenum sockets for longer life
- All PCL sockets exceed ANSI specifications
- Features two grease rings for superior user grip
- Centre hole is punched through for extra depth on the work surface
- Offers Z-Drive, contacting the flat walls of fasteners for stronger grip
- Thin wall design with chamfered openings for easier mating to fasteners

Part	
Number	Kit Contents

**APA40** x4 Sockets - sizes included (mm): 27, 30, 32, 33

#### 3/4" DRIVE EXTENSION BAR

PCL's 3/4" drive extension bar is a handy addition to any workshop toolbox, allowing the user to access those hard to reach deep-set bolts.



#### **Features**

- For use with 3/4" drive impact wrenches
- Manufactured from high grade hardened chrome molybdenum steel for longer life

APA50	3/4 in	6 in / 150 mm
Number	Square Drive	Length

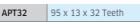
#### **32T BIMETALLIC SAW BLADES**

This pack of 32T Bimetallic Pneumatic Reciprocating Saw Blades is suitable for use with both PCL and other brand air body saws.

#### **Features**

- Excellent performance
- Universal fitment
- Fast clean cutting action

Part Number Size (mm)



## **AIR TOOL CONSUMABLES**



#### **5 PIECE CHISEL SET**

This 5 Piece Chisel Set is suitable for use with both PCL and other brand air hammers.

#### **Features**

- Supplied in a tool roll
- Chisel shank size 401" Parker Taper
- Chrome Molybdenum forged for longer life

Part Number	Shank Size	Length	Diameter
APT20	401 in Parker Taper	175 mm	10 mm



# 2" / 50MM DEPRESSED CENTRE METAL GRINDING WHEELS

These 2"/ 50 mm Depressed Centre Metal Grinding Wheels are suitable for use with both PCL and other brand grinders.

#### **Features**

- Excellent performance and life
- Quantity per pack: 5

Part Number	Diameter	Bore
APA102	2 in / 50 mm	10 mm



## 6" / 150 MM SANDING PADS

These Backing Pads are suitable for 6"/150~mm diameter air sanders.

#### **Features**

- For use with self adhesive and velcro sanding papers
- Excellent durability and balance

Part Number	Description	Diameter	Thread Size
APT90V	Velcro backing pad	6 in / 150 mm	5/16 in
АРТ90А	Self-adhesive backing pad	6 in / 150 mm	5/16 in



# 3" / 75MM EXTRA THIN FLAT METAL CUTTING DISCS

Manufactured in Europe to OSA safety standards, these extra thin cutting discs have been developed for extremely fast, high precision cutting of sheet metal, with strengthened core stability for reduced vibration.

#### Features

- Suitable for use with PCL and other brand air cutting tools
- Exceptional performance and life
- Fast and precise cutting blades for stainless and mild steel, steel sheets or bars on new or rusty surfaces
- Quantity per pack: 10

Part Number	Diameter	Bore
APT75FCM	3 in / 75 mm	10 mm

## **AIR TOOL CONSUMABLES**



## **3" BUFFING ACCESSORY PACK**

Containing two different grades of sponge pad, a lambswool pad and a spare 3" backing pad, this Buffing Accessory Pack is ideal for use with sanders.

#### **Features**

- Velcro backing pad allows simple removal and attachment of buffing pads
- High grade sponge and lambswool pads for efficient buffing
- Felt backed buffing pads for easy transfer to backing pad

Part Number	Pad Diameter	Thread Size
APA92	3 in / 75 mm	M8



FICE

#### 2" & 3" VELCRO BACKING PADS

The 2" and 3" Velcro Backing Pads are ideal for quick transfer of sanding discs and have been designed for use with PCL's Mini Sanders.

#### **Features**

- Hardened composite body material
- Standard threaded end to fit the Mini Sander
- High grade velcro material

Part Number	Pad Diameter	Thread Size
APA93	2 in / 50 mm	M6
APA94	3 in / 75 mm	M6

## **MAINTENANCE**

## **MINI SPEED REGULATOR**

PCL's Mini Speed Regulator turns a powerful sander into a precision buffing tool. Designed to reduce the free speed of air tools with a 1/4" thread, it regulates airflow to the tool.

## Features

- Heavy duty steel material
- Simple operation
- Speed wheel allows simple increase or decrease of free speed
- Heavy duty steel design

Part Number	Thread Size	Thread Type
APA91	1/4 in	Male

#### **AIR TOOL OIL**

PCL's premier quality ISO 22, naturally low viscosity Air Tool Oil is suitable for the lubrication of pneumatic tools, hydraulic systems, valves and equipment.

#### **Features**

- Suitable for the lubrication of pneumatic tools, hydraulic systems, valves and associated equipment
- Naturally low viscosity
- Blended with inhibitors
- Formulated to ensure rapid formation of a mist for lubrication of downstream pneumatic equipment



Number Description

ISO221L 1 Litre ISO 22 Air Tool Oil



# The PCL heritage

With over 80 years of experience in developing sophisticated pneumatic equipment, PCL is recognised as the global leader in the design and manufacture of the most advanced and comprehensive portfolio of tyre inflation and compressed air products on the market. Its products are a familiar sight on garage forecourts, tyre shops, factories and workshops around the world. The trusted "Made in Sheffield" PCL brand has become synonymous with superior products backed by first class service and local technical support, wherever its customers are based.

Founded in 1938 when the very first pressure gauges were designed and manufactured in Sheffield, PCL has experienced phenomenal growth, joining the HORNGROUP of companies, along with the TECALEMIT brand in 2011. Today PCL exports to over 100 countries through a worldwide network of agents and distributors, with manufacturing facilities in England, Germany, USA, India and China; whilst remaining firmly committed to its roots, manufacturing from its state-of-the-art production facility and HQ in Sheffield.

PCL employs a highly skilled workforce and is dedicated to providing reliable and competitively priced solutions for every application and level of activity. For customers, this means access to old favourites in addition to ground-breaking new products and ranges, including electronic tyre inflation, air tools, air treatment and nitrogen.

As a dynamic, forward-thinking company, PCL continues to expand, investing in product development and international capabilities to meet customer needs.




















Contact your local PCL distributor

All orders are subject to our standard terms & conditions - available on request. All product specifications are subject to change without notice. Published July 2021. E. & O.E.

## **Pneumatic Components Limited**

Holbrook Rise Holbrook Industrial Estate Sheffield S20 3GE

T +44 (0)114 248 2712 sales@pclairtechnology.com www.pclairtechnology.com



PCLCAT012 V1

A HORN**GROUP** BRAND